

Integrated Security Services Enterprise Identity Mapping (EIM) Guide and Reference



Integrated Security Services Enterprise Identity Mapping (EIM) Guide and Reference

Note

Before using this information and the product it supports, be sure to read the general information under "Notices" on page 289.

Second Edition, March 2004

This edition applies to Version 1 Release 5 of z/OS (5694-A01), Version 1 Release 5 of z/OS.e (5655-G52), and to all subsequent releases and modifications until otherwise indicated in new editions.

IBM welcomes your comments. A form for readers' comments may be provided at the back of this document, or you may address your comments to the following address:

International Business Machines Corporation Department 55JA, Mail Station P384 2455 South Road Poughkeepsie, NY 12601-5400 United States of America

FAX (United States & Canada): 1+845+432-9405

FAX (Other Countries):

Your International Access Code +1+845+432-9405

IBMLink[™] (United States customers only): IBMUSM10(MHVRCFS)

Internet e-mail: mhvrcfs@us.ibm.com

World Wide Web: http://www.ibm.com/servers/eserver/zseries/zos/webgs.html

If you would like a reply, be sure to include your name, address, telephone number, or FAX number.

Make sure to include the following in your comment or note:

- · Title and order number of this document
- · Page number or topic related to your comment

When you send information to IBM, you grant IBM a nonexclusive right to use or distribute the information in any way it believes appropriate without incurring any obligation to you.

© Copyright International Business Machines Corporation 2004. All rights reserved.

US Government Users Restricted Rights – Use, duplication or disclosure restricted by GSA ADP Schedule Contract with IBM Corp.

Contents

1

ables	vii
Figures	ix
About this document	
Vho should use this document	
How to use this document	. xi
Vhere to find more information	. xi
Softcopy publications	. xi
Using LookAt to look up message explanations	χij
Accessing z/OS licensed documents on the Internet	
	xiii
	xiii
o request copies of IBM publications	ΧV
Summary of changes	xvii
Chapter 1. Enterprise Identity Mapping (EIM)	1
The problem: Managing multiple user registries	
Current approaches	
The EIM approach	
	. –
Chapter 2. EIM concepts	. 5
EIM domain controller	
EIM domain	
EIM identifier	. 8
EIM identifier representing a person	. 8
EIM identifier representing an entity	
EIM identifiers and aliasing	
EIM registry definition	
EIM registry definitions and aliasing	
System and application registry definitions	
EIM associations	
EIM lookup operation	
Authorities	17
Chapter 3. Planning for EIM	
dentifying skill requirements	
Team members	21
Planning for EIM client applications	23
Planning for an EIM domain	24
Planning for EIM registries	
Planning considerations for identifiers	
Planning considerations for associations	
Accessing the EIM domain	
Planning considerations for an EIM domain controller	
Planning EIM administration tools	
Customizing EIM on your operating system	
ask roadmap for implementing EIM	29
North A. Callian and FIM and JOC	0.4
Chapter 4. Setting up EIM on z/OS	
Steps for installing and configuring the EIM domain controller on z/OS	
nstalling and configuring EIM on z/OS	33

Steps for using the eimadmin utility to manage an EIM domain	. 38 . 39 . 39 . 40
Ongoing administration	. 40 . 41 . 42 . 43
Chapter 5. Using RACF commands to set up and tailor EIM	. 47 . 48 . 48
Optionally setting up a registry name for your local RACF registry Steps for setting up lookups that do not need a registry name	. 50 . 51 . 51
your EIM domain with information	. 51
Chapter 6. Developing applications Writing EIM applications Default registry names Defining private user registry types in EIM Building an EIM application	. 57 . 57 . 57
Compile considerations	. 59 . 60 . 60
Determining why a mapping is not returned	
Chapter 8. The eimadmin utility	
eimadmin	. 78 . 88 . 89 . 89 . 92
Chapter 9. EIM APIs Authority to use APIs. EimRC EIM return code parameter. Field descriptions eimAddAccess eimAddApplicationRegistry eimAddAssociation	. 95 . 95 . 96 . 98

eimAddIdentifier				111
eimAddSystemRegistry				
eimChangeDomain				
eimChangeldentifier				
eimChangeRegistry.				
eimChangeRegistryAlias				
eimChangeRegistryUser				
eimConnect				
eimConnectToMaster				
eimCreateDomain				
eimCreateHandle				
eimDeleteDomain				
eimDestroyHandle				
eimErr2String				
eimGetAssociatedIdentifiers				
eimGetAttribute				
eimGetRegistryNameFromAlias				
eimGetTargetFromIdentifier				
eimGetTargetFromSource				. 190
eimListAccess				. 196
eimListAssociations				. 201
eimListDomains				. 207
eimListIdentifiers				
eimListRegistries				
eimListRegistryAliases				
eimListRegistryUsers				
eimListUserAccess				
eimQueryAccess				
eimRemoveAccess				
eimRemoveAssociation				
eimRemoveldentifier				
eimRemoveRegistry				
eimRetrieveConfiguration				
eimSetAttribute				
eimSetConfiguration				
	•	•	•	. 208
Chapter 10. EIM header file and example				. 271
eim.h				
Example for creating LDAP suffix and user objects	•	٠	٠	. 288
Notices				000
Notices				
Programming interface information				
Trademarks	٠	٠		. 290
D1111				
Bibliography	٠			. 293

I

Contents V

Tables

	1.	Working with domains	19
	2.	Working with identifiers	19
	3.	Working with registries	19
	4.	Working with associations	20
	5.	Working with mappings	20
	6.	Working with access	20
	7.	Roles, tasks, and skills for setting up EIM	22
	8.	EIM APIs software and hardware prerequisites	23
	9.	Domain worksheet for creating an EIM domain	24
	10.	Registry worksheet to help with planning considerations for EIM registries and associations	25
	11.	Identifier worksheet to help with planning considerations for identifiers	25
	12.	Registry user worksheet to help with planning considerations for EIM associations	
	13.	Bind worksheet to help in planning for accessing the EIM domain	27
	14.	Software and hardware worksheet to help in planning for your EIM domain controller	28
	15.	Information needed for LDAP administration	28
	16.	Tasks for implementing EIM on z/OS	29
ı	17.	HFS install directories	34
	18.	Decision table for RACF profiles	48
	19.	LDAP information needed for creating RACF profiles	48
		Local registry name needed for creating RACF profiles	
I			
I		Required connection values	
		Eimadmin utility exit codes	
		Hexadecimal character values for invisible control characters	
	25.	Summary of associated labels	91

© Copyright IBM Corp. 2004 Vii

Figures

1.	Overview of an EIM implementation
2.	EIM domain and the data that is stored within the domain
3.	The relationship between the EIM identifier for a real person, John Day, and his various user
	identities
4.	The relationship between the EIM identifier that represents the printer server function, and the
	various identities for that function
5.	Aliases for the two EIM identifiers based on the shared proper name, John S. Day 10
6.	EIM registry definitions for three real-world user registries
7.	EIM registry definitions for both the RACF user registry and for a subset of the RACF registry 13
8.	EIM target and source associations for the EIM identifier John Day
9.	EIM administrative associations for the EIM identifier, John Day
0.	EIM lookup operation based on the known user identity johnday
1	FIM configurations involving z/OS

About this document

This document supports z/OS (5694-A01) and z/OS.e (5655-G52). This document contains information about using Enterprise Identity Mapping (EIM). EIM is an architecture that serves as a security technology to make it easier to manage users in a cross-platform environment. For a detailed introduction of EIM, see Chapter 1, "Enterprise Identity Mapping (EIM)," on page 1.

Who should use this document

EIM requires a Lightweight Directory Access Protocol (LDAP) server because EIM data is stored in LDAP. (For information about LDAP requirements, see "Planning considerations for an EIM domain controller" on page 27.) EIM optionally requires RACF or an equivalent external security manager.

Those who might find this document helpful include the following:

- · EIM administrators who plan, install, configure, customize, administer, or use EIM
- · RACF administrators who issue commands in support of EIM
- · Application programmers
- · LDAP administrators who install, configure, or administer LDAP in support of EIM

(See "Team members" on page 21 for a complete list of team members.)

This document assumes that you are familiar with the following concepts and protocols:

- LDAP
- · z/OS UNIX System Services shell
- C/C++ programming languages

How to use this document

For a detailed introduction of EIM, see Chapter 1, "Enterprise Identity Mapping (EIM)," on page 1.

Where to find more information

Where necessary, this book refers to information in other books. For complete titles and order numbers for all elements of z/OS, see z/OS Information Roadmap.

Softcopy publications

The Security Server library is available on the following CD-ROM and DVD collections. The CD-ROM online library collections include the IBM Softcopy Reader, which is a program that enables you to view the softcopy books.

SK3T-4269 z/OS Version 1 Release 4 Collection

This CD-ROM collection contains the set of unlicensed books for the current release of z/OS in both BookManager and Portable Document Format (PDF) files. You can view or print the PDF files with the Adobe Acrobat reader.

χi

SK3T-4272 z/OS Security Server RACF Collection

This CD-ROM softcopy collection contains the z/OS Security Server library in both BookManager and Portable Document Format (PDF) files. You can view or print the PDF files with the Adobe Acrobat reader.

SK3T-4271

z/OS Version 1 Release 4 and Software Products DVD Collection

This DVD collection contains libraries for a single release of z/OS, plus libraries for multiple releases of related software products that run on z/OS. It also includes selected IBM eserver zSeries Redbooks. The documents are provided in both BookManager and PDF formats when available.

Using LookAt to look up message explanations

LookAt is an online facility that lets you look up explanations for most of the IBM® messages you encounter, as well as for some system abends and codes. Using LookAt to find information is faster than a conventional search because in most cases LookAt goes directly to the message explanation.

You can use LookAt from the following locations to find IBM message explanations for z/OS® elements and features, z/VM®, and VSE:

- The Internet. You can access IBM message explanations directly from the LookAt Web site at http://www.ibm.com/eserver/zseries/zos/bkserv/lookat/.
- Your z/OS TSO/E host system. You can install code on your z/OS or z/OS.e[®] systems to access IBM message explanations, using LookAt from a TSO/E command line (for example, TSO/E prompt, ISPF, or z/OS UNIX® System Services running OMVS).
- Your Windows[®] workstation. You can install code to access IBM message explanations on the z/OS Collection (SK3T-4269), using LookAt from a Windows DOS command line.
- Your wireless handheld device. You can use the LookAt Mobile Edition with a handheld device that has wireless access and an Internet browser (for example, Internet Explorer for Pocket PCs, Blazer, or Eudora for Palm OS, or Opera for Linux handheld devices). Link to the LookAt Mobile Edition from the LookAt Web site.

You can obtain code to install LookAt on your host system or Windows workstation from a disk on your z/OS Collection (SK3T-4269), or from the LookAt Web site (click **Download**, and select the platform, release, collection, and location that suit your needs). More information is available in the LOOKAT.ME files available during the download process.

Accessing z/OS licensed documents on the Internet

z/OS licensed documentation is available on the Internet in PDF format at the IBM Resource Link[™] Web site at:

http://www.ibm.com/servers/resourcelink

Licensed documents are available only to customers with a z/OS license. Access to these documents requires an IBM Resource Link user ID and password, and a key code. With your z/OS order you received a Memo to Licensees, (GI10-0671), that includes this key code. 1

^{1.} z/OS.e customers received a Memo to Licensees, (GI10-0684) that includes this key code.

To obtain your IBM Resource Link user ID and password, log on to:

http://www.ibm.com/servers/resourcelink

To register for access to the z/OS licensed documents:

- 1. Sign in to Resource Link using your Resource Link user ID and password.
- 2. Select **User Profiles** located on the left-hand navigation bar.

Note: You cannot access the z/OS licensed documents unless you have registered for access to them and received an e-mail confirmation informing you that your request has been processed.

Printed licensed documents are not available from IBM.

You can use the PDF format on either z/OS Licensed Product Library CD-ROM or IBM Resource Link to print licensed documents.

Other sources of information

IBM provides customer-accessible discussion areas where EIM and RACF may be discussed by customer and IBM participants. Other information is also available through the Internet.

Internet sources

EIM is a cross-platform infrastructure that is available on the following platforms:

iSeries

For more iSeries information on Enterprise Identity Mapping, see the iSeries Information Center at the following URL:

http://www.ibm.com/eserver/iseries/infocenter

iSeries-specific EIM information can be located by selecting "Security", and then "Enterprise Identity Mapping".

- pSeries
- xSeries
- zSeries

For more information, refer to the eServer Information Center:

http://submit.boulder.ibm.com/eserver/

Specific EIM information can be located by selecting "Security", and then "Enterprise Identity Mapping".

The following additional resources are available through the Internet to provide additional information about EIM and other security-related topics:

EIM home page

Visit the EIM Web page:

www.ibm.com/servers/eserver/security/EIM

Online library

To view and print online versions of the z/OS publications, use this address: http://www.ibm.com/servers/eserver/zseries/zos/bkserv/

Redbooks

The Redbooks that are produced by the International Technical Support Organization (ITSO) are available at the following address:

http://www.ibm.com/redbooks/

Enterprise systems security

For more information about security on the S/390 platform, OS/390, and z/OS, including the elements that comprise the Security Server, use this address:

http://www.ibm.com/servers/eserver/zseries/zos/security/

RACF home page

You can visit the RACF home page on the World Wide Web using this address: http://www.ibm.com/servers/eserver/zseries/zos/racf/

RACF-L discussion list

Customers and IBM participants can also discuss RACF on the RACF-L discussion list. RACF-L is not operated or sponsored by IBM. It is run by the University of Georgia.

To subscribe to the RACF-L discussion and receive postings, send a note to:

listserv@listserv.uga.edu

Include the following line in the body of the note, substituting your first name and last name as indicated:

subscribe racf-1 first name last name

To post a question or response to RACF-L, send a note, including an appropriate Subject: line, to:

racf-10listserv.uga.edu

Sample code

You can get sample code, internally-developed tools, and exits to help you use RACF. This code works in IBM's test environment, at the time we make it available, but is not officially supported. Each tool or sample has a README file that describes the tool or sample and any restrictions on its use.

To access this code from a Web browser, go to the RACF home page and select the "Downloads" topic from the navigation bar, or go to ftp://ftp.software.ibm.com/eserver/zseries/zos/racf/.

The code is also available from ftp.software.ibm.com through anonymous FTP. To get access:

- 1. Log in as user **anonymous**.
- 2. Change the directory, as follows, to find the subdirectories that contain the sample code or tool you want to download:

cd eserver/zseries/zos/racf/

An announcement is posted on RACF-L, MVSRACF, and SECURITY CFORUM whenever function is added.

Note: Some Web browsers and some FTP clients (especially those using a graphical interface) might have problems using ftp.software.ibm.com because of inconsistencies in the way they implement the FTP protocols. If you have problems, you can try the following:

- Try to get access by using a Web browser and the links from the RACF home page.
- Use a different FTP client. If necessary, use a client that is based on command line interfaces instead of graphical interfaces.
- If your FTP client has configuration parameters for the type of remote system, configure it as UNIX instead of MVS.

Restrictions

Because the sample code and tools are not officially supported,

- There are no guaranteed enhancements.
- No APARs can be accepted.

To request copies of IBM publications

Direct your request for copies of any IBM publication to your IBM representative or to the IBM branch office serving your locality.

There is also a toll-free customer support number (1-800-879-2755) available Monday through Friday from 8:30 a.m. through 5:00 p.m. Eastern Time. You can use this number to:

- · Order or inquire about IBM publications
- · Resolve any software manufacturing or delivery concerns
- · Activate the program reorder form to provide faster and more convenient ordering of software updates

Preface

Summary of changes

Summary of changes for SA22-7875-01 z/OS Version 1 Release 5

This document contains information previously presented in z/OS Security Server Enterprise Identity Mapping (EIM) Guide and Reference, SA22-7875-00, which supports z/OS Version 1 Release 4.The following summarizes the changes to that information.

New information

 Additional bind mechanism support was added to allow applications and administrators to bind to LDAP with a kerberos credential or digital certificate. In addition, CRAM-MD5 password protection is now supported for simple bind credentials.

This document contains terminology, maintenance, and editorial changes. Technical changes or additions to the text and illustrations are indicated by a vertical line to the left of the change.

This document contains terminology, maintenance, and editorial changes, including changes to improve consistency and retrievability.

Chapter 1. Enterprise Identity Mapping (EIM)

Today's network environments are made up of a complex group of systems and applications, resulting in the need to manage multiple user registries. Dealing with multiple user registries quickly grows into a large administrative problem that affects users, administrators, and application developers. Consequently, many companies are struggling to securely manage authentication and authorization for systems and applications. Enterprise Identity Mapping (EIM) is an IBM eserver infrastructure technology that allows administrators and application developers to address this problem more easily and inexpensively than previously possible.

The following information describes the problems, outlines current industry approaches, and explains why the EIM approach is better.

The problem: Managing multiple user registries

Many administrators manage networks that include different systems and servers, each with a unique way of managing users through various user registries. In these complex networks, administrators are responsible for managing each user's identities and passwords across multiple systems. Additionally, administrators often must synchronize these identities and passwords and users are burdened with remembering multiple identities and passwords and with keeping them in sync. The user and administrator overhead in this environment is excessive. Consequently, administrators often spend valuable time troubleshooting failed logon attempts and resetting forgotten passwords instead of managing the enterprise.

The problem of managing multiple user registries also affects application developers who want to provide multiple-tier or heterogeneous applications. These developers understand that customers have important business data spread across many different types of systems, with each system possessing its own user registries. Consequently, developers must create proprietary user registries and associated security semantics for their applications. Although this solves the problem for the application developer, it increases the overhead for users and administrators.

Current approaches

Several current industry approaches for solving the problem of managing multiple user registries are available, but they all provide incomplete solutions. For example, Lightweight Directory Access Protocol (LDAP) provides a distributed user registry solution. However, using LDAP (or other popular solutions such as Microsoft Passport) means that administrators must manage yet another user registry and security semantics or must replace existing applications that are built to use those registries.

Using this type of solution, administrators must manage multiple security mechanisms for individual resources, thereby increasing administrative overhead and potentially increasing the likelihood of security exposures. When multiple mechanisms support a single resource, the chance of changing the authority through one mechanism and forgetting to change the authority for one or more of the other mechanisms is much higher. For example, a security exposure can result when a user is appropriately denied access through one interface, but allowed access through one or more other interfaces.

After completing this work, administrators find that they have not completely solved the problem. Generally, enterprises have invested too much money in current user

Introducing EIM

registries and in their associated security semantics to make using this type of solution practical. Creating another user registry and associated security semantics solves the problem for the application provider, but not the problems for users or administrators.

One other possible solution is to use a single sign-on approach. Several products are available that allow administrators to manage files that contain all of a user's identities and passwords. However, this approach has several weaknesses:

- It addresses only one of the problems that users face. Although it allows users to sign on to multiple systems by supplying one identity and password, it does not eliminate the need for the user to have passwords on other systems, or the need to manage these passwords.
- It introduces a new problem by creating a security exposure because clear-text or decryptable passwords are stored in these files. Passwords should never be stored in in clear-text files or be easily accessible by anyone, including administrators.
- It does not solve the problems of third-party application developers who provide heterogeneous, multiple-tier applications. They must still provide proprietary user registries for their applications.

Despite these weaknesses, some enterprises have chosen to adopt these approaches because they provide some relief for the multiple user registry problems.

The EIM approach

EIM offers a new approach to enable inexpensive solutions to easily manage multiple user registries and user identities in an enterprise. EIM is an architecture for describing the relationships between individuals or entities (like file servers and print servers) in the enterprise and the many identities that represent them within an enterprise. In addition, EIM provides a set of APIs that allow applications to ask questions about these relationships.

For example, given a person's user identity in one user registry, you can determine which user identity in another user registry represents that same person. If the user has authenticated with one user identity and you can map that user identity to the appropriate identity in another user registry, the user does not need to provide credentials for authentication again. You know who the user is and only need to know which user identity represents that user in another user registry. Therefore, EIM provides a generalized identity mapping function for the enterprise.

The ability to map between a user's identities in different user registries provides many benefits. Primarily, it means that applications may have the flexibility of using one user registry for authentication while using an entirely different user registry for authorization. For example, an administrator could map an SAP identity (or better yet, SAP could do the mapping itself) to access SAP resources.

The use of identity mapping requires that administrators do the following:

- 1. Create EIM identifiers that represent people or entities in their enterprise
- 2. Create EIM registry definitions that describe the existing user registries in their enterprise
- 3. Define the relationship between the user identities in those registries to the EIM identifiers that they created

Introducing EIM

No code changes are required to existing user registries. The administrator does not need to have mappings for all identities in a user registry. EIM allows one-to-many mappings (in other words, a single user with more than one user identity in a single user registry). EIM also allows many-to-one mappings (in other words, multiple users sharing a single user identity in a single user registry, which although supported is not advised). An administrator can represent any user registry of any type in EIM.

EIM is an open architecture that administrators may use to represent identity mapping relationships for any registry. It does not require copying existing data to a new repository and trying to keep both copies synchronized. The only new data that EIM introduces is the relationship information. Administrators manage this data in an LDAP directory, which provides the flexibility of managing the data in one place and having replicas wherever the information is used. Ultimately, EIM gives enterprises and application developers the flexibility to easily work in a wider range of environments with less cost than would be possible without this support.

Chapter 2. EIM concepts

A conceptual understanding of how Enterprise Identity Mapping (EIM) works is necessary to fully understand how you can use EIM in your enterprise. Although the configuration and implementation of EIM APIs can differ among server platforms, EIM concepts are common across IBM eserver servers.

The following figure provides an EIM implementation example in an enterprise. Three servers act as EIM clients and contain EIM-enabled applications that request EIM data using lookup operations. The domain controller stores information about the EIM domain, which includes an EIM identifier, associations between these EIM identifiers and user identities, and EIM registry definitions.

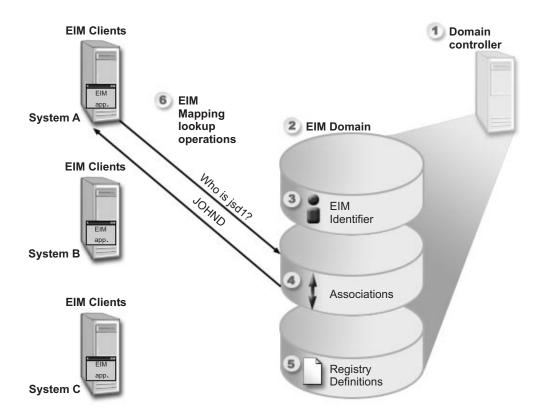


Figure 1. Overview of an EIM implementation. This shows a typical EIM implementation.

Review the following information to learn more about these EIM concepts:

- "EIM domain controller" on page 6
- "EIM domain" on page 6
- "EIM identifier" on page 8
- · "EIM registry definition" on page 10
- · "EIM associations" on page 13
- · "EIM lookup operation" on page 16
- "Authorities" on page 17

EIM domain controller

The EIM domain controller is a Lightweight Directory Access Protocol (LDAP) server that is configured to manage at least one EIM domain. An EIM domain is an LDAP directory that consists of all the EIM identifiers, EIM associations, and user registries that are defined in that domain. Systems (EIM clients) participate in the EIM domain by using the domain data for EIM lookup operations. A minimum of one EIM domain controller must exist in the enterprise.

Currently, you can configure some IBM platforms to act as an EIM domain controller. Any system that supports the EIM APIs can participate as a client in the domain. These client systems use EIM APIs to contact an EIM domain controller to perform EIM lookup operations. Refer to "EIM lookup operation" on page 16 for more information.

The location of the EIM client determines whether the EIM domain controller is a local or remote system. The domain controller is local if the EIM client is running on the same system as the domain controller. The domain controller is remote if the EIM client is running on a separate system from the domain controller.

EIM domain

An EIM domain is a directory within a Lightweight Directory Access Protocol (LDAP) server that contains EIM data for an enterprise. An EIM domain is the collection of all the EIM identifiers, EIM associations, and user registries that are defined in that domain. Systems (EIM clients) participate in the domain by using the domain data for EIM lookup operations.

An EIM domain is different from a user registry. A user registry defines a set of user identities known to and trusted by a particular instance of an operating system or application. A user registry also contains the information needed to authenticate the user of the identity. Additionally, a user registry often contains other attributes such as user preferences, system privileges, or personal information for that identity.

In contrast, an EIM domain refers to user identities that are defined in user registries. An EIM domain contains information about the relationship between identities in various user registries (user name, registry type, and registry instance) and the actual people or entities that these identities represent. Because EIM tracks relationship information only, there is nothing to synchronize between user registries and EIM.

The following figure shows the data that is stored within an EIM domain. This data includes EIM identifiers, EIM registry definitions, and EIM associations. EIM data defines the relationship between user identities and the people or entities that these identities represent in an enterprise.

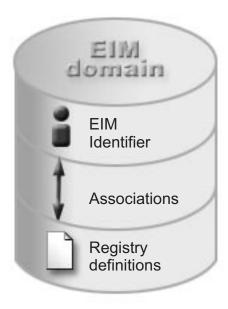


Figure 2. EIM domain and the data that is stored within the domain

EIM data includes:

EIM identifier

Each EIM identifier that you create represents a person or entity (such as a print server or a file server) within an enterprise. See "EIM identifier" on page 8 for more information about this concept.

EIM registry definition

Each EIM registry definition that you create represents an actual user registry (and the user identity information it contains) that exists on a system within the enterprise. Once you define a specific user registry in EIM, that user registry can participate in the EIM domain. See "EIM registry definition" on page 10 for more information about this concept.

EIM association

Each EIM association that you create represents the relationship between an EIM identifier and an associated identity within an enterprise. You create associations for identities in user registries that are participating in the EIM domain. Associations provide the information that ties an EIM identifier to a specific user identity in a specific user registry. Consequently, associations must be defined so that EIM clients can use EIM APIs to perform successful EIM lookup operations. These EIM lookup operations search an EIM domain for defined associations between EIM identifiers and user identities in recognized user registries. See "EIM lookup operation" on page 16 for more information about this concept.

Once you create your EIM identifiers, registry definitions, and associations, you can begin using EIM to more easily organize and work with user identities within your enterprise.

EIM identifier

An EIM identifier represents a person or entity in an enterprise. A typical network consists of various hardware platforms and applications and their associated user registries. Most platforms and many applications use platform-specific or application-specific user registries. These user registries contain all of the user identification information for users who work with those servers or applications.

When you create an EIM identifier and associate it with the various user identities for a person or entity, it becomes easier to build heterogeneous, multiple-tier applications, for example, a single sign-on environment. When you create an EIM identifier and associations, it also becomes easier to build and use tools that simplify the administration involved with managing every user identity that a person or entity has within the enterprise.

EIM identifier representing a person

The following figure shows an example of an EIM identifier that represents a person named *John Day* and his various user identities in an enterprise. In this example, the person *John Day* has four user identities in four different user registries, which are johnday, jsd1, JOHND, and JDay.

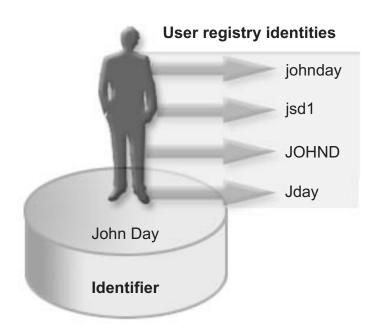


Figure 3. The relationship between the EIM identifier for a real person, John Day, and his various user identities.

In EIM, you can create associations that define the relationships between the *John Day* identifier and each of the different user identities for *John Day*. By creating these associations to define these relationships, you and others can write applications that use the EIM APIs to look up a needed, but unknown, user identity based on a known user identity.

EIM identifier representing an entity

In addition to representing users, EIM identifiers can represent entities within your enterprise as Figure 4 illustrates. For example, often the print server function in an enterprise runs on multiple systems. In the following example, there are three print

servers in the enterprise running on three different systems under three different user identities of pserverID1, pserverID2, and pserverID3

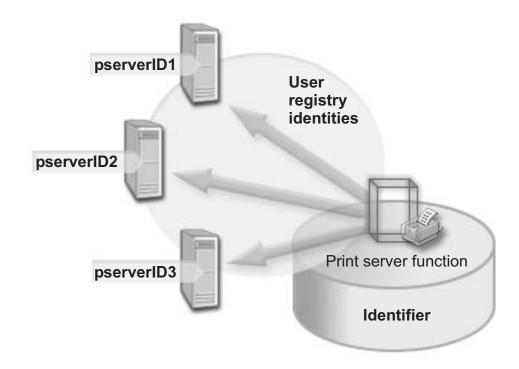


Figure 4. The relationship between the EIM identifier that represents the printer server function, and the various identities for that function.

With EIM, you can create a single identifier that represents the print server function within the entire enterprise. In this example, the EIM identifier print server function represents the actual print server function entity in the enterprise. Associations are created to define the relationships between the EIM identifier (print server function) and each of the user identities for this function (pserverID1, pserverID2, and pserverID3). These associations allow application developers to use EIM lookup operations to find a specific print server function. Application providers can then write distributed applications that manage the print server function more easily across the enterprise.

EIM identifiers and aliasing

You can also create aliases for EIM identifiers. Aliases can aid in locating a specific EIM identifier when performing an EIM lookup operation. For example, aliases can be useful in situations where someone's legal name is different from the name that that person is known as.

EIM identifier names must be unique within an EIM domain. Aliases can help address situations where using unique identifier names can be difficult. For example, different individuals within an enterprise can share the same name, which can be confusing if you are using proper names as EIM identifiers.

The following figure illustrates an example in which an enterprise has two users named *John S. Day*. The EIM administrator creates two different EIM identifiers to distinguish between them: John S Day1 and John S. Day2. However, which real *John S. Day* is represented by each of these identifiers is not readily apparent.

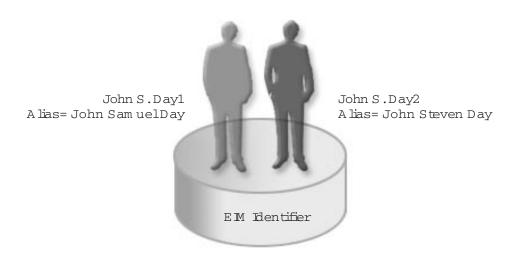


Figure 5. Aliases for the two EIM identifiers based on the shared proper name, John S. Day.

By using aliases, the EIM administrator can provide additional information about the individual for each EIM identifier. This information can also be used in an EIM lookup operation to distinguish between the users that the identifier represents. For example, the alias for John S. Day1 might be John Samuel Day and the alias for John S. Day2 might be John Steven Day.

Each EIM identifier can have multiple aliases to identify which John S. Day the EIM identifier represents. The EIM administrator might add another alias to each of the EIM identifiers for the two individuals to further distinguish between them. For example, the additional aliases might contain each user's employee number, department number, job title, or other distinguishing attribute.

EIM registry definition

An EIM registry definition represents an actual user registry that exists on a system within the enterprise. A user registry operates like a directory and contains a list of valid user identities for a particular system or application. A basic user registry contains user identities and their passwords. One example of a user registry is the z/OS Security Server Resource Access Control Facility (RACF) registry. User registries can contain other information as well. For example, a Lightweight Directory Access Protocol (LDAP) directory contains bind distinguished names, passwords, and access controls to data that is stored in LDAP. Other examples of common user registries are a Kerberos key distribution center (KDC) and the OS/400 user profiles registry.

EIM registry definitions provide information regarding those user registries in an enterprise. The administrator defines these registries to EIM by providing the following information:

- · A unique, arbitrary EIM registry name
- The type of user registry

Each registry definition represents a specific instance of a user registry. Consequently, you should choose an EIM registry definition name that helps you to identify the particular instance of the user registry. For example, you could choose the TCP/IP host name for a system user registry, or the host name combined with

the name of the application for an application user registry. You can use any combination of alphanumeric characters, mixed case, and spaces to create unique EIM registry definition names.

In the following figure, the administrator creates EIM registry definitions for user registries representing System A, System B, and System C. For example, System A contains a user registry for WebSphere Lightweight Third-Party Authentication (LTPA). The registry definition name that the administrator uses helps to identify the specific occurrence of the type of user registry. For example, an IP address or host name is often sufficient for many types of user registries. In this example, the administrator identifies the specific user registry instance by using System_A_WAS as the registry definition name. In addition to the name, the administrator also provides the type of registry as WebSphere LTPA.

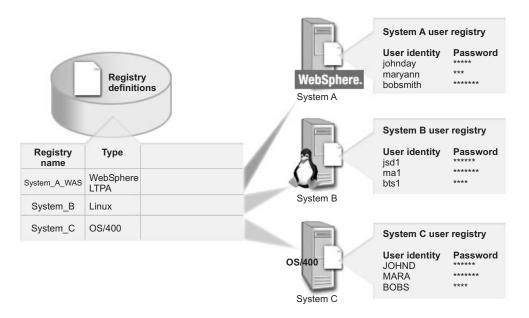


Figure 6. EIM registry definitions for three real-world user registries

You can also define user registries that exist within other user registries. For example, the z/OS Security Server (RACF) registry can contain specific user registries that are a subset of users within the overall RACF user registry. For a more detailed example of how this works, see "System and application registry definitions" on page 12.

EIM registry definitions and aliasing

You can also create aliases for EIM registry definitions. You can use predefined alias types or you can define your own alias types to use. The predefined alias types include:

- · Domain Name System (DNS) host name
- · Kerberos realm
- Issuer distinguish name (DN)
- Root distinguished name (DN)
- TCP/IP address
- · LDAP DNS host name

This alias support allows programmers to write applications without having to know in advance the arbitrary EIM registry name chosen by the administrator who deploys the application. Application documentation can provide the EIM administrator with the alias name and type and type that the application uses. Using this information, the EIM administrator can assign this alias name to the EIM registry definition that represents the actual user registry that the administrator wants the application to use.

When the administrator adds the alias to the EIM registry definition, the application can perform an alias lookup to find the EIM registry name at initialization. The alias lookup allows the application to determine the EIM registry name or names to use as input to the APIs that perform "EIM lookup operation" on page 16.

System and application registry definitions

Some applications use a subset of user identities within a single instance of a user registry. EIM allows administrators to model this scenario by providing two kinds of EIM registry definitions, system and application.

A system registry definition represents a distinct registry within a workstation or server. You can create a system registry definition when the registry in the enterprise has one of the following traits:

- The registry is provided by an operating system, such as AIX, OS/400, or a security management product such as z/OS Security Server Resource Access Control Facility (RACF).
- · The registry contains user identities that are unique to a specific application, such as Lotus Notes.
- The registry contains distributed user identities, such as Kerberos principals or Lightweight Directory Access Protocol (LDAP) distinguished names.

An application registry definition represents a subset of user identities that are defined in a system registry. These user identities share a common set of attributes or characteristics that allow them to use a particular application or set of applications. You can create an application registry definition when the user identities have the following traits:

- · The user identities for the application or set of applications are not stored in a user registry specific to the application or set of applications.
- The user identities for the application or set of applications are stored in a system registry that contains user identities for other applications.

EIM lookup operations perform correctly regardless of whether an EIM administrator defines a registry either as system or application. However, separate registry definitions allow mapping data to be managed on an application basis. The responsibility of managing application-specific mappings can be assigned to an administrator for a specific registry.

For example, the following figure shows how an EIM administrator created a system registry definition to represent a z/OS Security Server RACF registry. The administrator also created an application registry definition to represent the user identities within the RACF registry that use z/OS UNIX System Services (z/OS UNIX). System C contains a RACF user registry that contains information for three user identities, DAY1, ANN1, and SMITH1. Two of these user identities (DAY1 and SMITH1) access z/OS UNIX on System C. These user identities are actually RACF users with unique attributes that identify them as z/OS UNIX users. Within the EIM registry definitions, the EIM administrator defined System C RACF to represent the

overall RACF user registry. The administrator also defined System_C_UNIX to represent the user identities that have z/OS UNIX attributes.

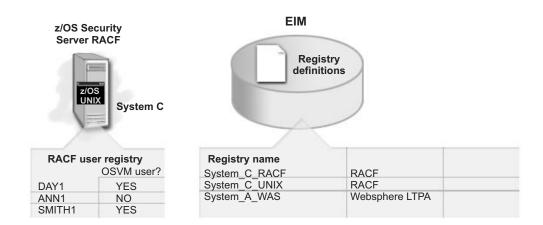


Figure 7. EIM registry definitions for both the RACF user registry and for a subset of the RACF registry

EIM associations

An EIM association is a relationship between an EIM identifier that represents a specific person and a single user identity in a user registry that also represents that person. When you create associations between an EIM identifier and all of a person's or entity's user identities, you provide a single, complete understanding of how that person or entity uses the resources in an enterprise. EIM provides APIs that allow applications to find an unknown user identity in a specific (target) user registry by providing a known user identity in some other (source) user registry. This process is called identity mapping.

Before you can create an association, you first must create the appropriate EIM identifier and the appropriate EIM registry definition for the user registry that contains the associated user identity. An association defines a relationship between an EIM identifier and a user identity by using the following information:

- · EIM identifier name
- · User identity name
- · EIM registry definition name
- · Association type

An administrator can create different types of associations between an EIM identifier and a user identity based on how the user identity is used. User identities can be used for authentication, authorization, or both.

Authentication is the process of verifying that an entity or person who provides a user identity has the right to assume that identity. Verification is often accomplished by forcing the person who submits the user identity to provide secret or private information associated with the user identity, such as a password.

Authorization is the process of ensuring that a properly authenticated user identity can only perform functions or access resources for which the identity has been given privileges. In the past, nearly all applications were forced to use the user identities in a single user registry for both authentication and authorization. By using EIM lookup operations, applications now can use user identities in one user registry

for authentication while using associated user identities in a different user registry for authorization. Refer to "EIM lookup operation" on page 16 for more information.

In EIM, there are three types of associations that an administrator can define between an EIM identifier and a user identity. These types are source, target, and administrative associations.

Source association

When a user identity is used for authentication, that user identity should have a source association with an EIM identifier. A source association allows the user identity to be used as the source in an EIM lookup operation to find a different user identity that is associated with the same EIM identifier. If a user identity with only a source association is used as the target identity in an EIM lookup operation, no associated user identities are returned.

target administration

When a user identity is used for authorization rather than for authentication, that user identity should have a target association with an EIM identifier. A target association allows the user identity to be returned as the result of an EIM lookup operation. If a user identity with only a target association is used as the source identity in an EIM lookup operation, no associated user identities are returned.

It might be necessary to create both a target and a source association for a single user identity. This is required when an individual uses a single system as both a client and a server or for individuals who act as administrators. For example, a user normally authenticates to a Windows platform and runs applications that access an AIX server. Because of the user's job responsibilities, the user must occasionally also log directly into an AIX server. In this situation you would create both source and target associations between the AIX user identity and the person's EIM identifier. User identities that represent end users normally need a target association only.

The following figure shows an example of a source and a target association. In this example, the administrator created two associations for the EIM identifier John Day to define the relationship between this identifier and two associated user identities. The administrator created a source association for johnday, the WebSphere Lightweight Third-Party Authentication (LTPA) user identity in the System A WAS user registry. The administrator also created a target association for jsd1, the OS/400 user profile in the System B user registry. These associations provide a means for applications to obtain an unknown user identity (the target, jsd1) based on a known user identity (the source, johnday) as part of an EIM lookup operation.

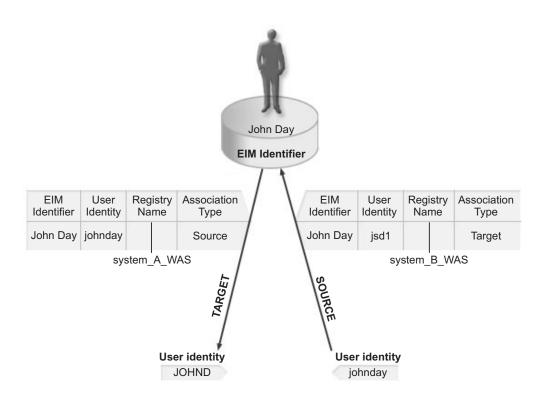


Figure 8. EIM target and source associations for the EIM identifier John Day

administrative association

An administrative association for an EIM identifier is typically used to show that the person or entity represented by the EIM identifier owns a user identity that requires special considerations for a specified system. This type of association can be used, for example, with highly sensitive user registries.

Due to the nature of what an administrative association represents, an EIM lookup operation that supplies a source user identity with an administrative association returns no results. Similarly, a user identity with an administrative association is never returned as the result of an EIM lookup operation.

The following figure shows an example of an administrative association. In this example, John Day has one user identity on System A and another user identity on System B, which is a highly secure system. The system administrator wants to ensure that users authenticate to System B by using only the local user registry of this system. The administrator does not want to allow an application to authenticate John Day to the system by using some foreign authentication mechanism. By using an administrative association for the JDay user identity on System B, the EIM administrator can see that John Day owns an account on System B, but EIM does not return information about the JDay identity in EIM lookup operations. Even if applications exist on this system that use EIM lookup operations, they cannot find user identities that have administrative associations.

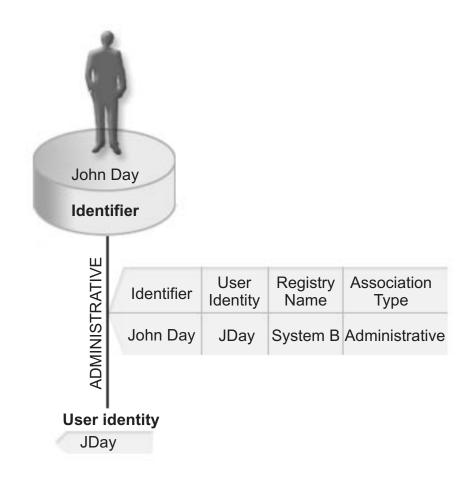


Figure 9. EIM administrative associations for the EIM identifier, John Day

EIM lookup operation

An EIM lookup operation is a process through which an application or operating system finds an unknown associated user identity in a specific target registry by supplying some known and trusted information. Applications that use EIM APIs can perform these EIM lookup operations on information only if that information is stored in the EIM domain. An application can perform one of two types of EIM lookup operations based on the type of information the application supplies as the source of the EIM lookup operation: a user identity or an EIM identifier.

When an application supplies a user identity as the source, the application also must supply the EIM registry definition name for the source user identity and the EIM registry definition name that is the target of the EIM lookup operation. To be used as the source in a EIM lookup operation, a user identity must have a source association defined for it. Refer to "EIM associations" on page 13 for more information.

When an application supplies an EIM identifier as the source of the EIM lookup operation, the application must also supply the EIM registry definition name that is the target of the EIM lookup operation. For a user identity to be returned as the target of either type of EIM lookup operation, the user identity must have a target association defined for it.

The supplied information is passed to the EIM domain controller where all EIM information is stored and the EIM lookup operation searches for the source

association that matches the supplied information. Based on the EIM identifier (supplied to the API or determined from the source association information), the EIM lookup operation then searches for a target association for that identifier that matches the target EIM registry definition name.

In Figure 10, the user identity johnday authenticates to the Websphere Application Server by using Lightweight Third-Party Authentication (LPTA) on System A. The Websphere Application Server on System A calls a native program on System B to access data on System B. The native program uses an EIM API to perform an EIM lookup operation based on the user identity on System A as the source of the operation. The application supplies the following information to perform the operation: johnday as the source user identity, System_A_WAS as the source EIM registry definition name, and System_B as the target EIM registry definition name. This source information is passed to the EIM domain controller and the EIM lookup operation finds a source association that matches the information. Using the EIM identifier name, the EIM lookup operation searches for a target association for the John Day identifier that matches the target EIM registry definition name for System_B. When the matching target association is found, the EIM lookup operation returns the jsd1 user identity to the application.

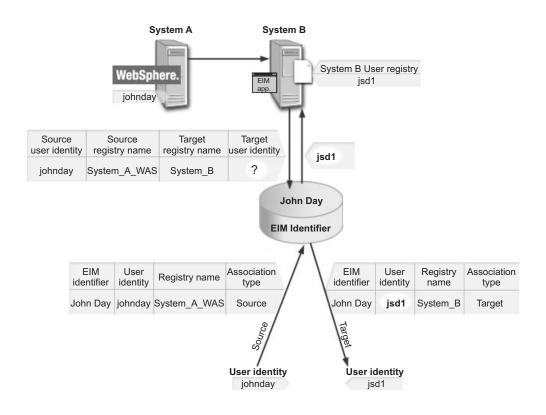


Figure 10. EIM lookup operation based on the known user identity johnday

Authorities

EIM authorities allow a user to perform specific administrative tasks or EIM lookup operations. Only users with EIM administrator authority are allowed to grant or revoke authorities for other users. EIM authorities are granted only to user identities that are known to the EIM domain controller.

The following are brief descriptions of the functions that each EIM authority group can perform:

Lightweight Directory Access Protocol (LDAP) administrator

This authority allows the user to configure a new EIM domain. A user with this authority can perform the following functions:

- · Create a domain
- · Delete a domain
- · Create and remove EIM identifiers
- Create and remove an EIM registry definition
- Create and remove source, target, and administrative associations
- Perform EIM lookup operations
- · Retrieve associations, EIM identifiers, and EIM registry definitions
- · Add, remove, and list EIM authority information

EIM administrator

This authority allows the user to manage all of the EIM data within this EIM domain. A user with this authority can perform the following functions:

- · Delete a domain
- Create and remove EIM identifiers
- · Create and remove an EIM registry definition
- · Create and remove source, target, and administrative associations
- Perform EIM lookup operations
- Retrieve associations, EIM identifiers, and EIM registry definitions
- · Add, remove, and list EIM authority information

EIM identifiers administrator

This authority allows the user to add and change EIM identifiers and manage source and administrative associations. A user with this authority can perform the following functions:

- · Create an EIM identifier
- Add and remove source associations
- Add and remove administrative associations
- · Perform EIM lookup operations
- · Retrieve associations, EIM identifiers, and EIM registry definitions

EIM mapping lookup

This authority allows the user to conduct EIM lookup operations. A user with this authority can perform the following functions:

- · Perform EIM lookup operations
- · Retrieve associations, EIM identifiers, and EIM registry definitions

Elm registries administrator

This authority allows the user to manage all EIM registry definitions. A user with this authority can perform the following functions:

- Add and remove target associations
- · Perform EIM lookup operations
- Retrieve associations, EIM identifiers, and EIM registry definitions

EIM registry X administrator

This authority allows the user to manage a specific EIM registry definition. This authority allows a user to:

- · Add and remove target associations for the EIM registry definition
- Perform EIM lookup operations

· Retrieve associations, EIM identifiers, and EIM registry definitions

Each of the following tables is organized by the EIM task that the API performs. Each table displays each EIM API, the different EIM authorities, and the access each of these authorities has to certain EIM functions.

Table 1. Working with domains

EIM API	LDAP admin	EIM admin	Identifier admin	Identity mapping operations	Registry admin	Admin for selected registries
eimChangeDomain	Х	Х				
eimCreateDomain	Х					
eimDeleteDomain	Х	Х				
eimListDomains	Х	Х				

Table 2. Working with identifiers

EIM API	LDAP admin	EIM admin	Identifier admin	Identity mapping operations	Registry admin	Admin for selected registries
eimAddIdentifier	Х	Х	X			
eimChangeldentifier	Х	Х	Х			
eimListIdentifier	Х	Х	Х	Х	Х	Х
eimRemoveldentifier	Х	Х				

Table 3. Working with registries

EIM API	LDAP admin	EIM admin	Identifier admin	Identity mapping operations	Registry admin	Admin for selected registries
eimApplicationRegistry	Х	Х				
eimAddSystemRegistry	Х	Х				
eimChangeRegistry	Х	Х			Х	Х
eimChangeRegistryUser	Х	Х			Х	Х
eimChangeRegistryAlias	Х	Х			Х	Х
eimListRegistries	Х	Х	Х	Х	Х	Х
eimListRegistryAliases	Х	Х	Х	Х	Х	Х
eimListRegistyUsers	Х	Х	Х	Х	Х	Х
eimRemoveRegisty	Х	Х				

For eimAddAssociation() and eimRemoveAssociation() APIs there are four parameters that determine the type of association that is either being added or removed. The authority to these APIs differs based on the type of association specified in these parameters. In the following table, the type of association is included for each of these APIs.

Table 4. Working with associations

EIM API	LDAP admin	EIM admin	Identifier admin	Identity mapping operations	Registry admin	Admin for selected registries
eimAddAssociation (admin)	Х	Х	Х			
eimAddAssociation (source)	X	X	X			
eimAddAssociation (target)	Х	Х			Х	Х
eimListAssociations	Х	Х	Х	Х	Х	Х
eimRemoveAssociation (admin)	X	X	X			
eimRemoveAssociation (source)	X	X	X			
eimRemoveAssociation (target)	X	X	X			Х

Table 5. Working with mappings

EIM API	LDAP admin	EIM admin	Identifier admin	Identity mapping operations	Registry admin	Admin for selected registries
eimGetAssociated lentifier	X	X	X	X	X	X
eimGetRegistryFromAlias	Х	Х	Х	Х	Х	Х
eimGetTargetFromIdentifier	Х	Х	Х	Х	Х	Х
eimGetTargetFromSource	Х	Х	Х	Х	Х	Х

Table 6. Working with access

EIM API	LDAP admin	EIM admin	Identifier admin	Identity mapping operations	Registry admin	Admin for selected registries
eimAddAccess	Х	X				
eimListAccess	Х	Х				
eimListUserAccess	Х	Х				
eimRemoveAccess	Х	Х				
eimQueryAccess	Х	Х				

Chapter 3. Planning for EIM

This chapter provides the information you need to understand the task of implementing EIM on your IBM server platform. This chapter also provides the information you need to:

- · Understand the task of implementing EIM
- Determine which skills are required to complete your implementation team and create your own implementation plan

This chapter explores the following topics:

- "Identifying skill requirements"
 - "Team members"
- "Planning for EIM client applications" on page 23
 - "Planning for an EIM domain" on page 24
 - "Planning for EIM registries" on page 24
 - "Planning considerations for identifiers" on page 25
 - "Planning considerations for associations" on page 26
 - "Accessing the EIM domain" on page 26
- "Planning considerations for an EIM domain controller" on page 27
- "Planning EIM administration tools" on page 28
- "Customizing EIM on your operating system" on page 29
- "Task roadmap for implementing EIM" on page 29

Before you begin: The EIM administrator needs to plan carefully for the EIM domain. Before setting up the domain, consider the following:

- What applications will refer to the EIM domain?
- · On what systems will the applications run?
- · Which system or application registries need to participate in the domain?
- · What identifiers do you need to add?
- What associations need to be added between the identifiers and the user IDs in the registries?

Identifying skill requirements

The implementation of EIM requires the interaction of several software products, each with its own required skills. This means that your team can consist of people from several different disciplines, particularly if you work with a large organization.

This section provides the information you need to determine which skills are required to complete your implementation. These skills are presented as job titles for people who specialize in those skills. For example, a task requiring MVS skills is referred to as a task for a "z/OS system programmer". Consequently, if some of your team members have multiple skills you might require fewer individuals to complete your team.

Team members

The following describes the responsibilities and roles involved in administering EIM. It also defines potential team members for installing and configuring prerequisite products, and setting up EIM.

© Copyright IBM Corp. 2004

Planning

An EIM domain can be administered by the LDAP administrator alone, by an EIM administrator, or this responsibility can be divided so the domain can be administered by all of the EIM administrators. Therefore it is advisable to appoint these administrators early and involve them in your planning.

Tip: EIM administrators play an important role in your organization. The decisions they make when creating associations between an identifier and a user ID in a registry can determine who can access your computer systems and what privileges they have when doing so. IBM recommends that you give this authority to those individuals in whom you have a high level of trust.

The following table lists team members (alphabetically) and the tasks and skills needed for setting up EIM:

Table 7. Roles, tasks, and skills for setting up EIM

Role	Tasks	Required Skills
EIM administrator	Responsibilities include: Coordinating domain operations Adding, removing, and changing registries, identifiers, and associations between identifiers and user IDs in registries	Knowledge of the EIM administration tool you are using
	Granting and removing access to the data kept within an EIM domain	
EIM identifier administrator	 Responsibilities include: Creating identifiers Modifying identifiers Adding and removing only administrative and source associations (cannot add or remove target associations) 	Knowledge of the EIM administration tool you are using
EIM registries administrator	Responsibilities include: • Managing all registries - Adding and removing only target associations (cannot add or remove administrative or source associations) - Updating registries	 Knowledge of: The registries (such as information dealing with user IDs) The EIM administration tool you are using
EIM registry X administrator	Responsibilities include: • Managing individual registries - Adding and removing only target associations (cannot add or remove administrative or source associations) - Updating registry	Knowledge of: The particular registry (such as information dealing with user IDs) The EIM administration tool you are using

Table 7. Roles, tasks, and skills for setting up EIM (continued)

Role	Tasks	Required Skills	
LDAP administrator	Responsibilities include:	Knowledge of:	
	Installing and configuring LDAP (if not already done)	LDAP installation, configuration, and customization	
	Customizing LDAP configuration for EIM	EIM administration tool you are using	
	Creating an EIM domain		
	Defining users that can bind with the EIM domain controller		
	Defining the first EIM administrator (optional)		
User registry administrator	Responsibilities include:	Knowledge of:	
	Setting up user profiles	Tools for administering the user	
	Serving as EIM registry	registry	
	administrator (optional)	EIM administration tool you are using	
System programmer	Responsibilities include installing EIM	Knowledge of:	
	and other software products	System programming skills	
		Installation procedures for the	
		platform	
Application programmer	Writes C/C++ applications using EIM	Knowledge of	
	APIs	Platform	
		C/C++ programming skills	
		Compiling programs	

Planning for EIM client applications

Before you begin: If you are installing an IBM or vendor-written application that exploits EIM, check the product documentation for the hardware and software prerequisites, the specific installation procedures, and configuration procedures. Generally, the applications that use EIM must run on a system where the EIM APIs and the LDAP client are installed.

The EIM APIs are supported on the following hardware and software platforms:

Table 8. EIM APIs software and hardware prerequisites

EIM APIs	LDAP client	Platform
Included in AIX	AIX V5R2	AIX
z/OS Integrated Security Services Enterprise Identity Mapping (EIM) included in z/OS	z/OS Integrated Security Services LDAP	z/OS
Included in OS/400 V5R2	OS/400 Directory Services	OS/400
Web download	IBM Directory Server	Linux
Windows 2000	Available by Web download: http://wcs.haw.ibm.com/ servers/eserver/security/	Windows2000

Planning

Tip: If you are writing your own application to use EIM, the table above can provide guidance on which platforms the applications can use.

Planning activities for an EIM application include:

- 1. Identifying the information that is stored in the EIM domain as well as hardware and software prerequisites. For example, the next couple of sections describes what information needs to go into an EIM domain
- 2. Using the worksheets for recording the information required by the EIM application you are working with. The EIM administrator can take the information from the worksheets and perform the tasks necessary to set up an EIM domain

Planning for an EIM domain

Planning for EIM application begins with the EIM domain. This domain might represent your entire enterprise, a division, a department, or even an application. Plan for the domain to be shared between many applications in order to gain the maximum benefit from having a centralized repository for mapping information.

When setting up your domain you must:

- Determine whether or not there is an existing domain to use, or if one should be created
- 2. Name the domain (you can also provide an optional description)

Record your answers in Table 9.

Table 9. Domain worksheet for creating an EIM domain

Parameter name and description	Customized value
description— A string that provides a description of the object you are acting upon.	
domainDN — The distinguished name of the EIM domain. This consists of:	
• ibm-eimDomainName=	
domainName — The name of the EIM domain you are creating, for example: My Domain. (This could be the name of a company, a department, or an application that uses the domain.)	
parentDN — The distinguished name for the entry immediately above the given entry in the directory information tree hierarchy, for example: o=ibm,c=us	
Example:	
ibm-eimDomainName=MyDomain,o=ibm,c=us	

Planning for EIM registries

The registries that must be defined in an EIM domain are the ones required by the EIM lookup and administration applications that will be using the domain. The registries can represent operating system registries such as RACF or OS/400, a distributed registry such as Kerberos, or a subset of a system registry that is used exclusively by an application.

Consider the following when planning for your registries:

1

- An EIM domain can contain registries that exist on any platform. A domain controller on z/OS might contain registries for non-z/OS platforms and an EIM domain controller on a non-z/OS platform might contain a z/OS registry, such as RACF.
- The names given to an EIM registry can represent the type of registry, the system the actual registry is on, its network address or its physical location in your enterprise.
- The number of registries that can be defined in a domain is limited by the size of the LDAP directory server where the EIM domain is stored.

Tips:

- Since there might be many registries to consider (source and target), you can
 use the following worksheet to accommodate some of your planning tasks, such
 as recording the registries the EIM application uses. (Note that an application
 might not use all of the available types of associations.) The worksheet can also
 be used to record a registry alias used by the application. You can fill out one of
 these worksheets for each application using the EIM domain.
- The installation and configuration information for the application should tell you
 what types of registries it requires, whether or not registry aliases are used, and
 the type of associations between the registry user identities and EIM identifiers
 the application requires.

Table 10. Registry worksheet to help with planning considerations for EIM registries and associations

Registry name	Registry type	Registry alias	Association types required	Registry description

Planning considerations for identifiers

Part of your planning activities for an EIM application focuses on the users of the application who need an identifier in the EIM domain. Consequently, to ease administration it is important that you create unique identifiers.

Tip: For a domain that does not contain a large number of identifiers you might be able to use the actual names. However, for a domain containing a large number of identifiers, you can use an employee number for the identifier and use the real name in the identifier as an alias. Using an employee number allows an administrator to add two employees who happen to have the same name.

Use the worksheet below as a guide to figuring out the kind of information the EIM administrator will need know about the identifiers for the users of the application. The identifier description and additional information fields are free-form and can be used to for descriptive information about the user.

Table 11. Identifier worksheet to help with planning considerations for identifiers

Unique name	Identifier alias	Identifier description	Additional information

Planning considerations for associations

Associations are defined relationships between an identifier and a user ID in a registry.

Tip: Only add those associations to an EIM domain that are required by the EIM applications that are using the domain. There might be some user IDs in a physical registry that don't have mappings within an EIM domain.

The number of associations that can be defined in a domain is limited by the size of the LDAP directory server where the EIM domain is stored. There is no hard limit to the number of associations that can be defined between an identifier and user IDs, and between a user ID and identifiers.

Tip: While there are no limits to the combinations of associations that can be defined, it is best to keep the number to a minimum to simplify the administration of your EIM domain.

The application provides guidance on the registry types it expects, the association types required, and if additional information must be defined for target associations.

Tip: As you plan for your EIM applications, use the following worksheet as a guideline for the kind of information the EIM administrator needs to set up the associations. For each end user of the application, there needs to be at least one association between their unique identifier and a user ID in the required registry.

Table 12. Registry user worksheet to help with planning considerations for EIM associations

Registry user name	Registry name	Unique identifier name	Association type required	Additional information (target associations only)

Accessing the EIM domain

To access an EIM domain you must:

1. Be able to bind to the EIM domain controller

You must first determine the appropriate bind mechanism to connect to the domain controller. EIM APIs support several different mechanism for establishing a connection with the EIM domain controller, each providing a different level of authentication and encryption of the connection. The possible choices are:

Simple Binds

A simple bind is an LDAP connection where an LDAP client provides a bind distinguished name and a bind password to the LDAP server for authentication. The bind distinguished name and bind password are defined by the LDAP administrator in the LDAP directory.

Server authentication with SSL - server side authentication

An LDAP server can be configured for SSL or TLS secure connection. The LDAP client and LDAP server use digital certificates to encrypt the connection. Only the LDAP server is authenticated. A bind distinguished name and password are used to authenticate the end user.

Client authentication using SSL

Provides an additional level of authentication. The LDAP server is configured to require both LDAP client and LDAP server to be authenticated before a connection is established. Digital certificates are used by the LDAP client instead of bind distinguished names and passwords, and the connection is encrypted.

Kerberos authentication

ı

I

I

> ı I I

ı

An LDAP client can be authenticated to the server using Kerberos, which is a trusted third-party, private key, network authentication system.

The choice of a bind mechanism is based on the level of security required by the EIM application and the authentication mechanisms supported by the LDAP server hosting the EIM domain. The LDAP server might also require additional configuration to enable the desired authentication mechanism. You must check the documentation (for the LDAP server you are using for your domain controller) for details on how to perform the configuration.

2. Make sure that the bind subject is a member of an EIM authority group. Refer to "Authorities" on page 17 for more information.

To access the EIM domain, you must belong to an EIM-defined LDAP access control group or be the LDAP administrator. There are several access control groups that are involved in maintaining an EIM domain. Members of the groups have the ability to update or view different portions of the EIM domain. For information on team members for these groups, see "Team members" on page

Tip: Use the worksheet below as a guide when considering the information needed by the application to access the EIM domain. The EIM application provides quidance on the types of bind mechanisms and the EIM authorities it requires of end users. The values entered here are used by the LDAP administrator to define the bind identity to the LDAP directory server, and the EIM administrator to give the bind identity access to the EIM domain. EIM applications that perform lookups typically require EIM mapping operations authority.

Table 13. Bind worksheet to help in planning for accessing the EIM domain

Bind identity	Bind mechanism	EIM authorities required

Planning considerations for an EIM domain controller

Restriction: EIM requirements on LDAP include the following:

- An LDAP directory server that supports the LDAP (Version 3) protocol. It must also understand the following attributes:
 - ibm-entryUUID attribute
 - ibmattributetypes: aclEntry, aclPropagate, aclSource, entryOwner, ownerPropagate, ownerSource
 - New attribute types and object classes for EIM (schema updates)

Table 14 on page 28 lists the LDAP servers that can be used as an EIM domain controller.

Planning

Table 14. Software and hardware worksheet to help in planning for your EIM domain controller

LDAP servers	Operating system	Hardware
IBM Directory Server v5.1	AIX, Linux, Windows 2000	pSeries or xSeries [™]
z/OS V1R4 Security Server LDAP	z/OS V1R4	zSeries [™]
OS/400 Directory Services	OS/400	iSeries

After reviewing the LDAP directory servers available to you, you can record your choice in the work sheet below.

Table 15. Information needed for LDAP administration

Parameter name and description	Customized value
IdapHost — This consists of:	
The string ldap:// or ldaps://	
The host name or IP address	
The port number (this is optional)	
Example:	
ldap://some.ldap.host:389	
ldaps://some.ldap.host	

Rule: The LDAP server must be configured for your desired bind mechanisms in order for them to operate successfully. Refer to "Accessing the EIM domain" on page 26 for more information.

Planning EIM administration tools

Some basic steps that must be performed in order to set up an EIM domain are:

- 1. Creating the domain and define the EIM administrator
- 2. Creating the registries used by the applications
- 3. Adding the identifiers
- 4. Adding the associations

The EIM administrator uses the data recorded in the worksheets provided to perform these tasks. These worksheets are located at "Planning for EIM client applications" on page 23.

Currently, IBM offers several tools an administrator can use to manage the content of an EIM domain, such as the iSeries Navigator or the z/OS eimadmin utility. Software vendors might also offer administration tools in the future. More information can be found in product documentation about the hardware and software prerequisites for the tools, installation, and configuration procedures.

Rule: Generally, administration tools must run on a system where the EIM APIs and the LDAP client are installed

If you plan to use the z/OS eimadmin utility, remember it is part of z/OS Integrated Security Services Enterprise Identity Mapping. (The **eimadmin** command is issued from the z/OS UNIX System Services shell.)

Customizing EIM on your operating system

The platform that supports EIM might provide some unique customizations to allow EIM applications to take advantage of operating system specific features. For example, on z/OS the z/OS Security Server RACF provides RACF profiles that allow a security administrator to define the EIM domain used by an application and the necessary bind credentials.

Task roadmap for implementing EIM

Table 16 shows the tasks and associated procedures for implementing EIM on z/OS. These tasks will constitute a major part of your implementation plan. Your implementation plan should include major tasks, responsibile parties, and a realistic estimate of time and effort required. The major tasks for implementing EIM are provided here as a basis for you to build your own plan.

Table 16. Tasks for implementing EIM on z/OS

Tasks	Associated procedures for z/OS
Install and configure the EIM domain controller	Refer to "Steps for installing and configuring the EIM domain controller on z/OS" on page 31.
Install and configure the EIM administration utility	Refer to "Installing and configuring EIM on z/OS" on page 33.
Use RACF commands to set up and tailor EIM	Refer to Chapter 5, "Using RACF commands to set up and tailor EIM," on page 47.
Ongoing administration tasks	Refer to "Steps for using the eimadmin utility to manage an EIM domain" on page 34.

Planning

Chapter 4. Setting up EIM on z/OS

If you are using EIM on z/OS, many of the topics discussed previously are still applicable. This chapter additionally (and specifically) explores:

- · "Domain authentication methods" on page 38
- "Steps for installing and configuring the EIM domain controller on z/OS"
- "Installing and configuring EIM on z/OS" on page 33
- "Steps for using the eimadmin utility to manage an EIM domain" on page 34
- "Installation considerations for applications" on page 40

It also explores topics about ongoing administration, such as:

- · "Managing registries" on page 41
 - "Adding a system and application registry" on page 41
 - "Removing a registry" on page 41
- · "Working with registry aliases" on page 42
 - "Assigning an alias" on page 42
 - "Removing an alias" on page 42
 - "Assigning an alias name to a different registry" on page 43
- "Adding a new user" on page 43
 - "Adding an identifier" on page 43
 - "Adding associations" on page 44
- · "Removing a user" on page 45
 - "Removing associations" on page 45
 - "Removing an identifier" on page 45
- "Changing access authority" on page 45
 - "Adding access authorities" on page 45
 - "Removing access authorities" on page 46

Steps for installing and configuring the EIM domain controller on z/OS

Before you begin:

- 1. You will need LDAP skills to complete this procedure.
- 2. You will need to refer to *z/OS Integrated Security Services LDAP Server Administration and Use*.

Rule: Also, for the z/OS Integrated Security Services LDAP server, the following requirements must be met:

- APAR OW55078 (PTF UW92346) must be applied.
- · LDAP must be configured to use the TDBM backend.
- The SDBM (RACF) backend is optional.
- 1. First, perform the following steps to install and configure LDAP:
 - a. Use the following table to decide what you first need to do:

© Copyright IBM Corp. 2004

	If	Then	Notes
	You do not have LDAP installed and configured	Follow the instructions in the Administration section of <i>z/OS</i> Integrated Security Services LDAP Server Administration and Use to configure the TDBM backend.	The schemas: 1. schema.user.ldif 2. schema.IBM.ldif
 	You have LDAP installed and configured for the RDBM backend but not the TDBM backend	Migrate to the TDBM backend. See z/OS Integrated Security Services LDAP Server Administration and Use for details about how to do this.	If you are using RDBM, you must migrate to TDBM. Refer to z/OS Integrated Security Services LDAP Server Administration and Use.
 	You have LDAP installed and configured for the SDBM backend but not the TDBM backend	Follow the instructions in the Administration section of <i>z/OS</i> Integrated Security Services LDAP Server Administration and Use to configure the TDBM backend.	The schemas schema.IBM.ldif and schema.user.ldif need to be loaded.
 	You have LDAP installed and configured for the TDBM backend	Go to the next step.	This assumes you have loaded schema.IBM.ldif and schema.user.ldif.
 	You plan to use RACF user IDs and passwords to bind within the EIM domain controller	Follow the instructions in the Administration section of <i>z/OS</i> Integrated Security Services LDAP Server Administration and Use to configure the SDBM backend for EIM.	

Perform the following steps for the decision you have made.

- b. The z/OS Integrated Security Services LDAP server must be configured to accept the different types of bind requests. The information from worksheet Table 13 on page 27 lists the bind mechanisms required by the EIM client applications using this EIM domain controller. See z/OS Integrated Security Services LDAP Server Administration and Use for more details.
- c. Start the z/OS LDAP server as described in z/OS Integrated Security Services LDAP Server Administration and Use.
- d. Load the schema definitions.

Rule: If you are migrating from a pre-z/OS Version 1 Release 4 LDAP server, schema. IBM. 1dif must be loaded. Refer to z/OS Integrated Security Services LDAP Server Administration and Use for migration considerations that apply.

Attention:

- An EIM domain must be updated using the EIM APIs or administrative applications that use the EIM APIs. IBM does not recommend using the LDAP utilities and LDAP client APIs to update information in an EIM domain.
- Do not alter the EIM schema definitions unless directed to do so by your IBM Service representative during problem diagnosing.

Restriction: z/OS LDAP by default has a 511-character limit on the length of a distinguished name for an entry. If this default length is exceeded, message ITY0023 (indicating an unexected LDAP error) is issued, indicating that DB2 needs to be reconfigured to support longer distinguished names. This error might show up when working with long identifier, registry, domain names or suffixes. See z/OS Integrated Security Services LDAP Server Administration and Use for more details.

2. Second, consider the options you have for setting up an EIM domain that includes z/OS:

- a. Use LDAP on z/OS as the domain controller. (z/OS and non-z/OS applications could access the data.) The LDAP server on z/OS must be configured with the TDBM backend. If you plan to use RACF user IDs and passwords for the bind credentials, configure the server with the SDBM and the TDBM backends.
- b. Set up the z/OS LDAP server in multi-server mode. This configuration has multiple LDAP servers sharing the same TDBM backend store, which is useful if you want to balance the work load between your LDAP servers.
- c. The z/OS EIM application can access a domain controller that resides on another platform.

Figure 11 represents a basic z/OS configuration.

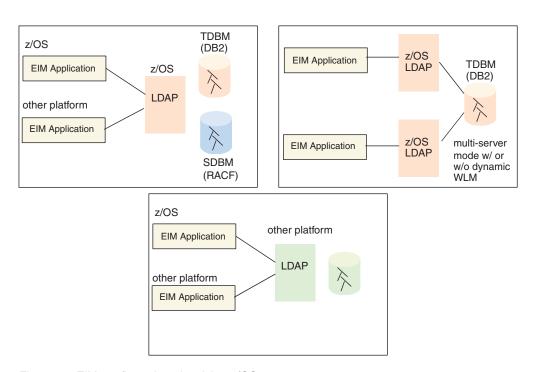


Figure 11. EIM configurations involving z/OS

Installing and configuring EIM on z/OS

Your z/OS system programmer uses SMP/E to install EIM into an HFS directory. By default, EIM is installed in the /usr/lpp/eim directory, but your system programmer can determine whether to change the default for these directories.

Table 17 on page 34 lists important directories for EIM installation. Your system programmer should review the rightmost column of this table, crossing out any defaults that have changed and recording the correct directory names.

Tip: An EIM administrator who uses the eimadmin utility might desire that the directory for the eimadmin utility be placed in the PATH environment variable. This enables the ability to run the utility without having to specify the path when issuing the command (or changing to the /usr/lpp/eim/bin directory prior to issuing the command). The PATH environment variable can be modified to include the EIM programs directory by issuing the following command from a shell prompt:

export PATH=\$PATH:/usr/lpp/eim/bin

This adds the EIM programs directory to the end of the list of directories to search for programs. Add the export command to a user's .profile file so that each time the user enters a shell, the PATH is updated.

Table 17. HFS install directories

I	Directory and description	Default value or customized value
I	Main install directory	/usr/lpp/eim
 - - -	EIM library directory; contains the runtime library(eim.dll) and the definition side deck file(eim.x) for linking EIM applications Note: Note: These files are also symbolically linked in the /usr/lib directory.	/usr/lpp/eim/lib
 	Message catalog directories Note: Files in C directory are symbolically linked to the En_US.IBM-1047 directory message catalog files. There are additional symlinks of the En_US.IBM-1047 message catalog files in the /usr/lib/nls/msg/C and /usr/lib/nls/msg/En_US.IBM-1047 directories. Additionally, there are symbolic links to the message catalog files in the Ja_JP directory in the /usr/lib/nls/msg/Ja_JP directory	/usr/lpp/eim/lib/nls/msg/En_US.IBM-1047, /usr/lpp/eim/lib/nls/msg/C, and /usr/lpp/eim/lib/nls/msg/Ja_JP
 	C/C++ header files for the EIM API prototypes, defined data types, and message catalog constants Note: The header files are also symbolically linked in the /usr/include directory.	/usr/lpp/eim/include
 	EIM programs directory (which is where the eimadmin utility program is located)	/usr/lpp/eim/bin
	EIM man page directory Note: There is a symbolic link to the man page in the /usr/man/C/cat1 and /usr/man/En_US.IBM-1047/cat1 directories	/usr/lpp/eim/man/En_US.IBM-1047/cat1 and /usr/lpp/eim/man/C/cat1

Steps for using the eimadmin utility to manage an EIM domain

Before you begin:

This section provides an example of issuing the **eimadmin** command to perform tasks such as:

- · Creating an EIM domain
- · Granting administration authority
- · Adding registries
- · Adding enterprise identifiers
- · Defining associations

You need to be familiar with this command. Refer to Chapter 8, "The eimadmin utility," on page 77 and familiarize yourself with the **eimadmin** command.

Note: The eimadmin utility can manage an EIM domain in a z/OS or non-z/OS EIM domain controller. Refer to for "Planning for EIM client applications" on page 23 for more information.

You can perform the following steps to create and manage an EIM domain using the eimadmin utility.

Before you begin:

- The eimadmin utility examples can be entered from the z/OS UNIX System Services shell by an EIM administrator.
- For improved readability each command option is shown on a separate line.
- In most cases you specify multiple options on a single line, separating them with one or more spaces.
- If necessary, you can use the backslash (\) continuation character to break the command into multiple lines.
- The access authority required for successful completion depends on the
 particular eimadmin operation you specify, and is determined by the bind
 credential you specify for LDAP authentication. The distinguished name that
 LDAP associates with the credential should be a member of one or more EIM
 access groups, which define access authority to EIM data. Refer to "Domain
 authentication methods" on page 38 for a description of supported bind methods.

To create the domain:

1. Create an EIM domain by entering a command such as the following from the z/OS shell:

```
eimadmin
-aD
-d domainDN
-n description
-h ldapHost
-b bindDN
-w bindPassword
```

I

| |

ı

ı

I

The *bindDN* must be the distinguished name for the LDAP administrator. (The description is optional.)

Example: The following command creates the EIM domain "My Domain":

```
eimadmin
-aD
-d 'ibm-eimDomainName=My Domain,o=ibm,c=us'
-n 'An EIM Domain'
-h ldap://some.ldap.host
-b 'cn=ldap administrator'
-w secret
```

Note: This assumes that the "o=ibm,c=us" objects are defined in the LDAP Directory. If these objects are not defined, refer to "Example for creating LDAP suffix and user objects" on page 288 for assistance in defining these objects if necessary.

2. Give an administrator EIM administrator authority to the domain by entering a command such as the following from the z/OS shell:

```
eimadmin
-aC
-d domainDN
-c ADMIN
-q accessUser
-f accessUserType
-h ldapHost
-b bindDN
-w bindPassword
```

The parameter following -c is the *accessType* parameter. In this situation, the value must be ADMIN. The *bindDN* must be the distinguished name for the LDAP administrator.

Tip: If you plan on dividing the administration responsibilities, repeat this command for the other administrative users.

Example: The following command can be issued by the LDAP administrator to give EIM administrator, "cn=eim administrator,ou=dept20,o=ibm,c=us", authority to adminster the EIM domain:

```
eimadmin
-aC
-d 'ibm-eimDomainName=My Domain,o=ibm,c=us'
-c ADMIN
-q 'cn=eim administrator,ou=dept20,o=ibm,c=us'
-f DN
-h ldap://some.ldap.host
-b 'cn=ldap administrator'
-w secret
```

Note: This assumes that the "cn=eim administrator,ou=dept20,o=ibm,c=us" is defined in the LDAP Directory. If this object is not defined, refer to "Example for creating LDAP suffix and user objects" on page 288 for assistance in defining these objects if necessary.

3. Add registries to the EIM domain by entering a command such as the following from the z/OS shell:

```
eimadmin
-aR
-d domainDN
-r registryName
-y registryType
-n description
-h ldapHost
-b bindDN
-w bindPassword
```

Note: The –y parameter specifies registry type. (The description is optional.) See page 84 for details.

Examples:

The following command adds a RACF registry to the EIM domain named "My Domain":

```
eimadmin
-aR
-d 'ibm-eimDomainName=My Domain,o=ibm,c=us'
-r 'RACF Pok1'
-y RACF
-n 'the RACF Registry on Pok System 1'
-h ldap://some.ldap.host
-b 'cn=eim administrator,ou=dept20,o=ibm,c=us'
-w secret
```

The following command adds an OS/400 registry to the EIM domain named "My Domain":

```
eimadmin
-aR
-d 'ibm-eimDomainName=My Domain,o=ibm,c=us'
-r '0S400 RCH1' -y 0S400
-n 'the 0S400 Registry on Rochester System 1'
-h ldap://some.ldap.host
-b 'cn=eim administrator,ou=dept20,o=ibm,c=us'
-w secret
```

4. Add enterprise identifiers to the domain by entering a command such as the following from the z/OS shell:

```
eimadmin
-aI
-d domainDN
-i identifier
-n description
-h ldapHost
-b bindDN
-w bindPassword
```

ı

ı

1

I

- You can add identifiers at any time after creating the domain.
- The preceding command adds a single identifier to the domain. Alternately, you can add multiple identifiers by specifying a file name as standard input to the eimadmin utility. Specifying a file name indicates using the file of identifiers as input for batch processing of multiple identifiers.

Repeat Step 4 as needed.

The bindDN must have EIM administrator authority or EIM Identifier administrator authority.

The following command can be issued by the EIM administrator add to an EIM identifier to the domain My Domain:

```
-aI
-d 'ibm-eimDomainName=My Domain,o=ibm,c=us'
-i 'John Adam Dav'
-h ldap://some.ldap.host
-b 'cn=eim administrator,ou=dept20,o=ibm,c=us'
-w secret
```

5. Create associations between registry user IDs and identifiers by entering commands from the z/OS shell (One or more of the association types, -t source, -t target, -t admin, are required on the command.):

```
eimadmin
-aA
-d domainDN
-r registryName
-u userid
-i identifier
-t admin
-t source
-t target
-h ldapHost
-b bindDN
-w bindPassword
```

The following command creates associations between the user ID JD in the RACF Pok1 registry:

```
eimadmin
-aA
-d 'ibm-eimDomainName=My Domain,o=ibm,c=us'
-r 'RACF Pok1' -u JD -i 'John Day' -t source -t target
-h ldap://some.ldap.host -b 'cn=eim administrator,ou=dept20,o=ibm,c=us'
-w secret
```

After you enter these commands, you can use the domain for lookup operations. For the preceding examples, the only user mappings available are mappings from JD to JOHNDAY and from JOHNDAY to JD.

No

Notes:

- 1. You can create associations only after registries and identifiers are in place.
- The command creates only two associations. Conversely, you can create
 multiple associations by specifying a file name as standard input to the
 eimadmin command. Specifying a file name indicates using a file of
 associations as input for batch processing of multiple associations.

Repeat Step 5 on page 37 as needed.

6. Give users lookup access to the EIM domain.

```
eimadmin
-aC
-d domainDN
-c MAPPING
-q accessUser
-f DN
-h ldapHost
-b bindDN
-w bindPassword
```

The eimadmin utility allows you to grant access one user at a time or a list of users can be provided in a file using the following command:

```
eimadmin
-aC
-d domainDN
-c MAPPING
-h ldapHost
-b bindDN
-w bindPassword <input-fileName
```

The file must contain a label line following by at least one user name. For example, a bind distinguished name, and the type of the user name.

```
CU ;CS ; cn=John Day,c=us DN
```

The following command can be issued by the EIM administrator add to give the end user John Day mapping (lookup) authority to the domain My Domain:

```
eimadmin
-aC
-d 'ibm-eimDomainName=My Domain,o=ibm,c=us'
-c MAPPING
-q 'cn=John Day,c=us'
-h ldap://some.ldap.host
-b 'cn=eim administrator,ou=dept20,o=ibm,c=us'
-w secret
```

Domain authentication methods

Authentication occurs when an EIM application connects (binds) to the EIM domain controller. z/OS EIM supports the following three authentication methods recognized by LDAP:

- Simple (with or without CRAM-MD5 password protection)
- · Digital certificate
- Kerberos

Your LDAP server configuration and security requirements determine which method you choose. The examples in this section illustrate how you can use these methods with the eimadmin utility.

1

This information explains how the bind credentials specified correspond to the distinguished name that LDAP uses for access checking. Your access to EIM data is determined by the authority groups of which the distinguished name is a member. The exception is the distinguished name for the LDAP administrator that has unrestricted access.

Using simple binds

ı

1

I

I

I

| |

ı

ı

I

A distinguished name and password are sufficient credentials for a SIMPLE eimadmin connect type.

```
eimadmin
-lD
-d 'ibm-eimDomainName=MyDomain,o=ibm,c=us'
-h ldap://some.ldap.host
-S SIMPLE
-b 'cn=eimadministrator,ou=dept20,o=ibm,c=us'
-w secret
```

Note: Unless an SSL session has been established, the password is sent over the network in plain text, making this method the least secure. The distinguished name that you specify is the one LDAP uses for access checking.

Using CRAM-MD5 password protection

You can use CRAM-MD5 for simple authentication without sending the bind password over the network in plain text, provided both client and server support the method. In the utility command, specify the connect type CRAM-MD5 to indicate simple authentication with password protection.

```
eimadmin
-lD
-d 'ibm-eimDomainName=MyDomain,o=ibm,c=us'
-h ldap://some.ldap.host
-S CRAM-MD5
-b 'cn-eimadministrator,ou=dept20,o=ibm,c=us'
-w secret
```

Using digital certificates

To bind using a digital certificate, specify the EXTERNAL connect type on the eimadmin command. Ensure the host name identifies a secure host:port value prefixed with *Idaps://*.

Rules:

- You must also specify the name of either a key database file or RACF key ring that contains your client certificate.
- · You must specify the label for that certificate if it is not the defined default.
- If you specify a key database file but not its password, the utility prompts you for it

```
eimadmin
-lD
-d 'ibm-eimDomainName=MyDomain,o=ibm,c=us'
-h ldaps://secure.ldap.host
-S EXTERNAL
-K client.kdb
-P clientpw
-N eimadmincert
```

Note: LDAP uses the client certificate's subject distinguished name for access checking.

Using Kerberos

To bind using a Kerberos identity, specify connect type GSSAPI on the eimadmin command. No other credential information is required, but the default Kerberos credential must have been established through a service such as kinit prior to entering the command.

kinit eimadministrator@realm.com

eimadmin
-lD
-d 'ibm-eimDomainName=MyDomain,o=ibm,c=us'
-h ldap://some.ldap.host

For access checking, LDAP considers a distinguished name formed by prefixing the Kerberos principal name with "ibm-kgn=" or distinguished names located through special mapping or searches. See *z/OS Integrated Security Services LDAP Server Administration and Use* for more information.

Using Secure Sockets Layer (SSL)

-S GSSAPI

You can establish an SSL connection along with any of the supported authentication types if your domain controller is configured as a secure host enabled for server authentication.

A secure host is required for EXTERNAL connect.

The strength of SSL is that data transferred over the connection is encrypted, including the password for a SIMPLE bind. The eimadmin utility recognizes the need for an SSL connection when you specify an LDAP host name prefixed ldaps://. It then requires that you specify a RACF key ring, or a key database file and its password.

Installation considerations for applications

EIM applications on z/OS must be APF-authorized. Requiring APF authorization prevents inadvertent or malicious use of EIM APIs to change information in an EIM domain or to extract unauthorized information. See "Preparing to run an EIM application" on page 60 for more information.

Ongoing administration

This section explains how to perform additional administration tasks:

- · Managing registries
 - Adding a system and application registry
 - Removing a registry
- · Assigning an alias
 - Assigning an alias
 - Removing an alias
 - Assigning an alias to a different registry
- · Adding a new user
 - Adding an identifier
 - Adding associations
- · Removing a user
 - Removing associations

- Removing an identifier
- · Changing access authority
 - Adding access
 - Removing access

Managing registries

ı

| | A domain typically contains multiple registries. User identities for a particular system are associated with a system registry, while a subset of identities might be associated with an application registry.

Adding a system and application registry

Create a system registry by entering the following command:

```
eimadmin
-aR
-r 'RACF Pok1'
-y racf
-d 'ibm-eimDomainName=MyDomain,o=ibm,c=us'
-h ldap://some.ldap.host
-b 'cn=eimadministrator,ou=dept20,o=ibm,c=us'
-w secret
```

Enter the following command to define an application registry that is dependent on a previously-defined system registry:

```
eimadmin
-aR
-r 'App1'
-y racf
-g 'RACF Pok1'
-d 'ibm-eimDomainName=MyDomain,o=ibm,c=us'
-h ldap://some.ldap.host
-b 'cn=eimadministrator,ou=dept20,o=ibm,c=us'
-w secret
```

Note: Once you define an application registry, you can refer to it by name in EIM APIs and eimadmin commands without having to identify it as an application-type registry.

Listing a registry

You can list any registry using a command similar to the following:

```
eimadmin
-lR
-r 'App1'
-d 'ibm-eimDomainName=MyDomain,o=ibm,c=us'
-h ldap://some.ldap.host
-b 'cn=eimadministrator,ou=dept20,o=ibm,c=us'
-w secret
```

Removing a registry

To remove a registry, issue the following command:

```
eimadmin
-pR
-r 'App1'
-d 'ibm-eimDomainName=MyDomain,o=ibm,c=us'
-h ldap://some.ldap.host
-b 'cn=eimadministrator,ou=dept20,o=ibm,c=us'
-w secret
```

All associations linked to the registry are automatically deleted.

Attention: EIM refuses to remove a system registry if any application registries depend on it.

1. You can find the dependents that you must remove by searching for all occurrences of the system registry name in the output from the following command, which lists all registries:

```
eimadmin
-lR
-r '*'
-d 'ibm-eimDomainName=MyDomain,o=ibm,c=us'
-h ldap://some.ldap.host
-b 'cn=eimadministrator,ou=dept20,o=ibm,c=us'
-w secret
```

With caution, you can use the '-s rmdeps' option of eimadmin to remove dependent application registries automatically when removing the system registry.

```
eimadmin
-s rmdeps
-pR
-r 'RACF Pok1'
-d 'ibm-eimDomainName=MyDomain,o=ibm,c=us'
-h ldap://some.ldap.host
-b 'cn=eimadministrator,ou=dept20,o=ibm,c=us'
-w secret
```

Working with registry aliases

You can define alias names to facilitate registry administration. By establishing aliases that applications use to look up actual registry names, you can make non-disruptive registry changes by managing alias assignments.

Rule: When defining or referencing a registry alias, you must specify an associated registry type. You can use one of the suggested types (refer to "eimChangeRegistryAlias" on page 132) or invent your own.

Assigning an alias

Enter the following command to assign an alias name to an existing registry:

```
eimadmin
-mR
-r 'RACF Test Pok1'
-x 'z/OS' -z 'RACF'
-d 'ibm-eimDomainName=MyDomain,o=ibm,c=us'
-h ldap://some.ldap.host
-b 'cn=eimadministrator,ou=dept20,o=ibm,c=us'
-w secret
```

This example defines the alias 'z/OS' (of type 'RACF') for registry 'RACF Test Pok1'.

Listing an alias

You can list the registry and its aliases using the following command:

```
eimadmin
-lR
-r 'RACF Test Pok1'
-d 'ibm-eimDomainName=MyDomain,o=ibm,c=us'
-h ldap://some.ldap.host
-b 'cn=eimadministrator,ou=dept20,o=ibm,c=us'
-w secret
```

Removing an alias

You can delete an alias for a registry using the following command:

```
eimadmin
-eR
-r 'RACF Test Pok1'
-x 'z/OS' -z 'RACF'
-d 'ibm-eimDomainName=MyDomain,o=ibm,c=us'
-h ldap://some.ldap.host
-b 'cn=eimadministrator,ou=dept20,o=ibm,c=us'
-w secret
```

This example removes the alias z/OS' (of type 'RACF') for registry 'RACF Test Pok1'.

Assigning an alias name to a different registry

To assign an alias name to a different registry, add the alias name and type to the registry attributes as shown in the example for adding an alias name to a registry above.

Multiple registries can have the same registry alias values. However, if you want the alias to map to a single registry, you must remove that alias from registries in which is was previously defined.

Enter the following two commands to reassign alias 'z/OS' from registry 'RACF Test Pok1' to registry 'RACF Pok1':

```
eimadmin
-mR
-r 'RACF Pok1'
-x 'z/OS' -z 'RACF'
-d 'ibm-eimDomainName=MyDomain,o=ibm,c=us'
-h ldap://some.ldap.host
-b 'cn=eimadministrator,ou=dept20,o=ibm,c=us'
-w secret
eimadmin
-eR
-r 'RACF Test Pok1'
-x 'z/OS' -z 'RACF'
-d 'ibm-eimDomainName=MyDomain,o=ibm,c=us'
-h ldap://some.ldap.host
-b 'cn=eimadministrator,ou=dept20,o=ibm,c=us'
-w secret
```

Adding a new user

ı

| |

Ι

ı

| | You can create an new EIM identifier to represent a new person entering your enterprise. As the person is given access to each system or application through its user registry, you can define an EIM association between the EIM identifier and the corresponding registry defined in EIM.

Adding an identifier

When you create a new EIM identifier, it is assigned a name that is unique within the domain.

The eimadmin utility requires that you specify a unique name (unlike the eimAddIdentifier API option that generates a unique name for you).

You can assign an alternate name, or alias, to multiple identifiers. This non-unique name can be used to further describe the represented individual or to serve as an alternate identifier for lookup operations.

Enter the following command to add a new identifier 'John S. Day' with two aliases:

```
eimadmin
-aI
-i 'John S. Day'
-j '654321'
-j 'Contractor'
-d 'ibm-eimDomainName=MyDomain,o=ibm,c=us'
-h ldap://some.ldap.host
-b 'cn=eimadministrator,ou=dept20,o=ibm,c=us'
-w secret
```

You can list the new identifier using the unique name.

The utility returns one entry only.

```
eimadmin
-lI
-i 'John S. Day'
-d 'ibm-eimDomainName=MyDomain,o=ibm,c=us'
-h ldap://some.ldap.host
-b 'cn=eimadministrator,ou=dept20,o=ibm,c=us'
-w secret
```

You can also list the new identifier using an alias name.

The utility returns all entries having 'Contractor' defined as an alternate name.

```
eimadmin
-lI
-j 'Contractor'
-d 'ibm-eimDomainName=MyDomain,o=ibm,c=us'
-h ldap://some.ldap.host
-b 'cn=eimadministrator,ou=dept20,o=ibm,c=us'
-w secret
```

Adding associations

You can register the system and application user IDs assigned to the individual by defining EIM associations between the identifier and the corresponding registries.

Enter the following command to create source and target associations for user ID 'JD' in registry 'RACF Pok1':

```
eimadmin
-aA
-i 'John S. Day'
-r 'RACF Pok1'
-u 'JD'
-t source
-t target
-d 'ibm-eimDomainName=MyDomain,o=ibm,c=us'
-h ldap://some.ldap.host
-b 'cn=eimadministrator,ou=dept20,o=ibm,c=us'
-w secret
```

Listing associations

Enter the following command to list all associations for 'John S. Day':

```
eimadmin
-lA
-i 'John S. Day'
-d 'ibm-eimDomainName=MyDomain,o=ibm,c=us'
-h ldap://some.ldap.host
-b 'cn-eimadministrator,ou=dept20,o=ibm,c=us'
-w secret
```

Removing a user

To completely erase a person's identity from your EIM domain, remove the identifier.

If you only need to reflect the deletion of a user ID from a registry, simply remove the corresponding EIM associations.

Removing associations

Enter the following command to remove the source and target associations for user ID 'JD' in registry 'RACF Pok1':

```
eimadmin
-pA
-i 'John S. Day'
-r 'RACF Pok1'
-u 'JD'
-t source
-t target
-d 'ibm-eimDomainName=MyDomain,o=ibm,c=us'
-h ldap://some.ldap.host
-b 'cn=eimadministrator,ou=dept20,o=ibm,c=us'
-w secret
```

Removing an identifier

Enter the following command to remove an identifier and its associations, including identifier aliases:

```
eimadmin
-pI
-i 'John S. Day'
-d 'ibm-eimDomainName=MyDomain,o=ibm,c=us'
-h ldap://some.ldap.host
-b 'cn=eimadministrator,ou=dept20,o=ibm,c=us'
-w secret
```

Changing access authority

A user is permitted to perform EIM administrative or lookup operations based on the authority groups containing the user's LDAP distinguished name (DN). The user's DN is determined by the credentials authenticated when connecting to LDAP.

Suppose a user has registry administrator authority over a specific registry and your task is to switch the user's authority to a different registry. You can accomplish this task in two steps:

- 1. Adding the user to the new registry adminstrator group
- 2. Removing the user from the prior group

Adding access authorities

Enter the following command to add user DN 'cn=Reggie

King,ou=dept20,o=ibm,c=us' to the registry administration group for 'RACF Pok1':

```
eimadmin
-aC
-q 'cn=Reggie King,ou=dept20,o=ibm,c=us'
-f DN
-c registry
-r 'RACF Pok1'
-d 'ibm-eimDomainName=MyDomain,o=ibm,c=us'
-h ldap://some.ldap.host
-b 'cn=eimadministrator,ou=dept20,o=ibm,c=us'
-w secret
```

Listing access authorities

Enter the following command to list all EIM access authorities for the user:

```
eimadmin
-1C
-q 'cn=Reggie King,ou=dept20,o=ibm,c=us'
-f DN
-d 'ibm-eimDomainName=MyDomain,o=ibm,c=us'
-h ldap://some.ldap.host
-b 'cn=eimadministrator,ou=dept20,o=ibm,c=us'
-w secret
```

Removing access authorities

Enter the following command to remove the user from the prior registry administration group for 'RACF Test Pok1':

```
eimadmin
-pC
-q 'cn=Reggie King,ou=dept20,o=ibm,c=us'
-f DN
-c registry
-r 'RACF Test Pok1'
-d 'ibm-eimDomainName=MyDomain,o=ibm,c=us'
-h ldap://some.ldap.host
-b 'cn=eimadministrator,ou=dept20,o=ibm,c=us'
-w secret
```

Chapter 5. Using RACF commands to set up and tailor EIM

An EIM administration application creating, deleting, or changing descriptive information about a domain must provide domain name and bind information. This chapter explores:

- "Setting up default domain LDAP URL and binding information" on page 48
 - "Storing LDAP binding information in a profile" on page 48
 - "Adding EIM domain and bind information for servers or administrative users" on page 49
 - "Adding a system default using the IRR.EIM.DEFAULTS profile" on page 49
 - "Adding a system default using the IRR.PROXY.DEFAULTS profile" on page 50
- "Optionally setting up a registry name for your local RACF registry" on page 50
 - "Steps for setting up lookups that do not need a registry name" on page 50
- · "Ongoing RACF administration" on page 51
 - "Disabling use of an EIM domain" on page 51
 - "Using output from the RACF database unload utility and eimadmin to prime your EIM domain with information" on page 51

Using RACF for EIM domain access

I

The RACF administrator can use RACF commands to do the following:

- · Add an EIM domain name and bind information for system-wide use
- Add an EIM domain name and bind information for use by a server
- · Add an EIM domain name and bind information for use by an administrative user
- Assign a name to the local RACF registry for use by a lookup application

Tip: Issuing these commands is optional. However, setting up your system this way can eliminate the need for individual applications to handle EIM domain and bind information.

The default domain and bind information can be specified in one of three places:

- 1. The user ID the application runs under has the name of an LDAPBIND class profile in its USER profile
- 2. The IRR.EIM.DEFAULTS profile in the LDAPBIND class
- 3. The IRR.PROXY.DEFAULTS profile in the FACILITY class

These RACF profiles can be set up in such a way as to control the access the application has to the EIM domain:

- New connections with an EIM domain can be enabled or disabled by using keywords on the RDEFINE or RALTER commands.
- Bind credentials can be specific to the server or administrator who uses them.

The EIM APIs try to retrieve the information from a profile if the application does not explicitly supply the information to the EIM APIs using parameters. Applications or other services that use EIM can instruct their callers to define a profile in the LDAPBIND class profile.

© Copyright IBM Corp. 2004

Setting up default domain LDAP URL and binding information

Servers that use an EIM domain require the name and location of the EIM domain and the appropriate credentials to bind to the LDAP directory service containing the EIM domain. You can store the EIM domain name, its URL, bind distinguished name, and bind password in RACF profiles. (See Table 18 for the ways a security administrator can set up profiles.)

This section explores:

- "Storing LDAP binding information in a profile"
 - "Adding EIM domain and bind information for servers or administrative users" on page 49
 - "Adding a system default using the IRR.EIM.DEFAULTS profile" on page 49
 - "Adding a system default using the IRR.PROXY.DEFAULTS profile" on page 50

Storing LDAP binding information in a profile

Before you begin:

Use the following decision table to determine which profile to use:

Table 18. Decision table for RACF profiles

If	Then
The EIM domain is in the default system LDAP directory	Set up the IRR.PROXY.DEFAULTS profile in the FACILITY class. (This is the simplest way to set up a profile.)
A server needs to reference an EIM domain that is not in the system default LDAP directory (This could be because the IRR.PROXY.DEFAULTS profile has different bind information than the application using the EIM domain requires.)	Set up a profile in the LDAPBIND class. Add the name of the LDAPBIND class profile to the user profile used by the application.

• Tip: You need to know certain information to use as parameters in RACF commands. Refer to the z/OS Security Server RACF Command Language Reference for more information. Fill in the missing (Value column) information in the following table:

Table 19. LDAP information needed for creating RACF profiles

I	Information needed	Where to get it	Value
 	bindDN —The distinguished name to use for LDAP binding.	From the LDAP administrator	
	Example:		
1	cn=EIM user,o=ibm,c=us		
1	bindPasswd — The password for LDAP binding.	From the LDAP administrator	Note that this is not something
	Example:		that should be written down.
	secret		
 	domainDN — The distinguished name of the EIM domain.	From the EIM administrator	

Table 19. LDAP information needed for creating RACF profiles (continued)

I	Information needed	Where to get it	Value
1	IdapHost — The LDAP host. This consists of the:	From the LDAP administrator	
 	String LDAP:// or LDAPS:// , which specifies the LDAP protocol to use when binding		
	Host name or IP address		
 	 A colon (:) followed by the LDAP port number, such as ":389" (This portion of the host name is optional if the LDAP server is using the default port.) 		
1	Example:		
1	LDAP://SOME.LDAP.HOST:389		
 	racfProfileName— The name of the RACF profile that stores the following information when the caller does not provide it:	Defined by the RACF administrator	
1	IdapHost		
1	• bindDN		
1	bindPasswd		
I	• domainDN		
Ι	Example:		
1	JOESDOMAIN		
 	Note: This profile can be a profile defined in the LDAP bind class, the IRR.EIM.DEFAULTS profile in the LDAPBIND class, or the IRR.PROXY.DEFAULTS profile in the FACILTY class.		

Adding EIM domain and bind information for servers or administrative users

To create a profile for LDAP binding information:

- 1. Perform the following steps if you are creating a profile in the LDAPBIND class:
 - a. To define the domain in the LDAPBIND class, enter:

RDEFINE LDAPBIND racfProfileName EIM(DOMAINDN(domainDN)) PROXY(LDAPHOST(ldapHost) BINDDN(bindDN) BINDPW(bindPasswd))

Notes:

- 1. OPTIONS (ENABLE) is the default value.
- b. To update the user profile: ADDUSER ASERVER EIM(LDAPPROF(racfProfileName))

Adding a system default using the IRR.EIM.DEFAULTS profile

1. If you are using the IRR.PROXY.DEFAULTS profile in the FACILITY class, enter:

RDEFINE LDAPBIND IRR.EIM.DEFAULTS PROXY(LDAPHOST(ldapHost) BINDDN(bindDN) BINDPW(bindPasswd)) EIM(DOMAINDN(domainDN))

Note: OPTIONS (ENABLE) is the default value.

Adding a system default using the IRR.PROXY.DEFAULTS profile

If no LDAPBIND class profile is associated with the caller's user profile, the EIM services look for the EIM domain's LDAP URL and binding information in the IRR.EIM.DEFAULTS profile in the LDAPBIND class followed by the IRR.PROXY.DEFAULTS profile in the FACILITY class. For example, the following command sets up the binding information in the IRR.PROXY.DEFAULTS profile in the FACILITY class:

RDEFINE FACILITY IRR.PROXY.DEFAULTS
PROXY(LDAPHOST(LDAP://SOME.BIG.HOST:389)
BINDDN('cn=Joes Admin,o=ibm,c=us') BINDPW(secret))
EIM(DOMAINDN('ibm-eimDomainName=Joes Domain,o=ibm,c=us'))

In this case, the domain's LDAP URL is:

LDAP://SOME.BIG.HOST:389/ibm-eimDomainName=Joes Domain,o=ibm,c=us

Optionally setting up a registry name for your local RACF registry

Many of the EIM APIs require the name of a registry. For example, if you are adding a registry to an EIM domain, you should know the name of the new registry. However, you can use the lookup APIs (such as eimGetTargetFromSource, eimGetIdentifierFromSource, and eimGetAssociatedIdentifiers) to convert:

- 1. A user ID to its equivalent RACF user ID
- 2. A local RACF user ID to an enterprise identifier

For such applications, you can eliminate the requirement for providing the RACF registry name or its alias on the local system. You do this by giving a name to the local RACF registry.

Steps for setting up lookups that do not need a registry name

Before you begin: You need to know the registry name:

Table 20. Local registry name needed for creating RACF profiles

Information needed	Where to get it	Value
registryName —	EIM administrator	
The name of the RACF registry.		
Example:		
Registry on POK System		

Perform the following steps to set up EIM so that you do not need a registry name on every lookup:

1. To define the local registry, enter the following RACF command in which *registryName* is the name of the local registry:

RDEFINE FACILITY IRR.PROXY.DEFAULTS EIM(LOCALREGISTRY(registryName))

Note: EIM does not look for the registry name in an LDAPBIND class profile.

2. To configure your options, enter the following RACF command:

SETROPTS EIMREGISTRY

Note: You could also IPL to get the same effect as issuing SETROPTS EIMREGISTRY, but this is not recommended.

For more information on defining a registry name, refer to "EIM registry definition" on page 10.

Ongoing RACF administration

You might need to perform the following tasks as part of ongoing RACF administration:

- · "Disabling use of an EIM domain"
- "Using output from the RACF database unload utility and eimadmin to prime your EIM domain with information"

Disabling use of an EIM domain

I

I

You might need to temporarily disable use of a RACF profile with a configured EIM domain or a system-wide default EIM domain. You might want to do this if the EIM information in a domain has been compromised or a security administrator wants to stop the system or server from establishing new connections with the EIM domain. You can use RACF commands to disable a domain without deleting EIM information from the RACF profiles. When an EIM domain is disabled through a RACF profile, existing connections to the domain complete their work. However, if an EIM service is trying to establish a connection with such a domain, the EIM service does not continue to look for an enabled domain.

Steps for disabling use of an EIM domain

Perform the following steps to disable a server from using the configured EIM domain (This applies only to a server that has an Idapbind class profile specified for its user ID):

1. If you want to disable a server (rather than a system) from using a configured EIM domain, enter the following command:

RALTER LDAPBIND ldapbind_profile EIM(OPTIONS(DISABLE))

Note: No change is required to the user profile.

Tip: To disable a system-wide default EIM domain (rather than a server) that default profiles use, enter one of the following commands:

RALTER FACILITY IRR.PROXY.DEFAULTS EIM(OPTIONS(DISABLE))
RALTER LDAPBIND IRR.EIM.DEFAULTS EIM(OPTIONS(DISABLE))

Using output from the RACF database unload utility and eimadmin to prime your EIM domain with information

You can start to put EIM information (identifiers, RACF user IDs, and associations) into your EIM domain by using output from DBUNLOAD and eimadmin.

For large installations, priming the EIM domain with identifiers and associations can involve a lot of work. To make the task of getting started with EIM easier, the eimadmin utility accepts as input a file containing a list of identifiers and associations.

The section explores the steps for setting up an EIM domain based on user information contained in a RACF database. The initial assumptions are that the EIM domain, World Wide Domain, has been created and a SAF system registry, SAF user IDs, is defined in the domain. The Idap host name for the domain is ldap://some.big.host. The EIM administrator uses the bind distinguished name of cn=EIM Admin,o=My Company,c=US and the password is secret. The EIM

Ongoing RACF administration

administrator bind distinguished name has been given EIM administrator authority and can perform all of the steps below. A user with other types of EIM authority can perform a subset of the steps below:

- EIM identifier administrator authority only works with identifiers and source and target associations
- · EIM registries administrator authority only works with target associations
- EIM registry-specific administrator authority for the SAF registry only works with target associations in the SAF registry
- 1. Request from your RACF security administrator a file containing a copy of the user profiles in the RACF database. The RACF security administrator can:
 - a. Run the database unload utility (IRRDBU00) to create the sequential file
 - b. Run the file through a sort program, such as DFSORT or DFSORT ICETOOL to extract just the user profiles and desired fields. The User Basic Data Record (0200) contains the user ID and the programmer name. In this example, the programmer name is used for the EIM identifier.

The DFSORT ICETOOL Report format has a 1-4 character name (for example, EIM). It contains the ICETOOL statements that control report format and record summary information, such as SORT, COPY, DISPLAY, and OCCURS statements. An example of a report format which can be used to extract RACF user IDs and the programmer names associated with the user IDs is below:

Example:

The record selection criteria is as follows:

- The name of the member containing the record selection criteria is the report member name followed by CNTL (such as EIMCNTL).
- Record selection is performed using DFSORT control statements, such as SORT and INCLUDE.
- The SORT command is used to select and sort records.
- The INCLUDE command is used to specify conditions required for records to appear in the report.

The following is an example of the record selection criteria that could be used. In this report, we are including only User Base records (record type 0200) which have the RACF user ID and the programmer name. The selection criteria allows records for the special RACF user IDs, irrcerta, irrmulti, and irrsitec, to remain undisclosed in the final report.

To use the RACFICE procedure to generate the report:

```
//jobname JOB Job card...
// SET DBUDATA=USER01.TEST.IRRDBU00
//stepname EXEC RACFICE,REPORT=EIM
```

Result: The output from the utility looks like this:

User ID	Name
ANN	ANN J. AUSTIN
CHRIS	CHRISTINE IRVING
DENICE	DENICE GARDNER
DIANA	DIANA MACMILLIAN
ERIC	ERIC D. ADAMS
JAY	JASON SWIFT
MAURA	MAURA FISHER
OMAR	OMAR ZACHARY
PEGGY	PEGGY B. WOLF
RANDY	RANDY BRAUTIGAN
RICH	RICH CLANCY
ROSS	ROSS SIMPSON
SCOTT	SCOTT SMYTHE
SHOZAB	SHOZAB SYED
SHRUTI	SHRUTI MODI
TRACY	TRACY ROWLINGS
TERRY	TERRY HAMMER
VIVIAN	VIVIAN BRONTE
WILLY	WILLIAM TROTSKY

Tips:

- z/OS Security Server RACF Security Administrator's Guide contains instructions on how to run the database unload utility and use the sort programs.
- 2. When you receive the report from the security administrator, you should move it to a file in the hierarchical file system (HFS).
- 3. Add a eimadmin utility "label line" to the file containing user profiles. You can use any one of the editors available from the OMVS shell (such as OEDIT).

The following is an example of the updated file, racfUsers.txt with a label line added and the DFSORT column headers commented out.

Tips Any user IDs that should not go into the EIM domain, such as user IDs belonging to servers, can also be commented out.

#User ID		Name
#	-	
UN	;	IU ;
ANN		ANN J. AUSTIN
CHRIS		CHRISTINE IRVING
DENICE		DENICE GARDNER
DIANA		DIANA MACMILLIAN
ERIC		ERIC D. ADAMS
JAY		JASON SWIFT
MAURA		MAURA FISHER
OMAR		OMAR ZACHARY
PEGGY		PEGGY B. WOLF
RANDY		RANDY BRAUTIGAN
RICH		RICH CLANCY
ROSS		ROSS SIMPSON
SCOTT		SCOTT SMYTHE
SHOZAB		SHOZAB SYED
SHRUTI		SHRUTI MODI
TERRY		TERRY HAMMER
TRACY		TRACY ROWLINGS
VIVIAN		VIVIAN BRONTE
WILLY		WILLIAM TROTSKY

Ongoing RACF administration

4. Add identifiers and list the results using the **eimadmin** shell command: eimadmin -aT -d "ibm-eimDomainName=World Wide Domain,o=My Company,c=US" -h ldap://some.big.host -b "cn=EIM Admin,o=My Company,c=US" -w secret <racfUsers.txt 5. To list the identifiers added above, issue: -11 -d "ibm-eimDomainName=World Wide Domain,o=My Company,c=US" -h ldap://some.big.host -b "cn=EIM Admin,o=My Company,c=US" -w secret <racfUsers.txt</pre> 6. Create source and target associations between the identifiers and the user IDs in RACF. Because the file racfUsers.txt contains a label line that identifies user IDs as well as unique identifier names, it can be used to create associations: eimadmin -aA -t source -t target -r"SAF user IDs" -d "ibm-eimDomainName=World Wide Domain,o=My Company,c=US" -h ldap://some.big.host -b "cn=EIM Admin,o=My Company,c=US" -w secret <racfUsers.txt 7. To list the associations added above: eimadmin -1A -d "ibm-eimDomainName=World Wide Domain,o=My Company,c=US" -h ldap://some.big.host -b "cn=EIM Admin,o=My Company,c=US" -w secret <racfUsers.txt 8. The following eimadmin commands can be used to give EIM Mapping Operations authority to each of the users (identified in the file racfUsersDNs.txt): eimadmin -aC -c MAPPING -d "ibm-eimDomainName=World Wide Domain,o=My Company,c=US" -f DN -h ldap://some.big.host -b "cn=EIM Admin,o=My Company,c=US" -w secret <racfUsersDNs.txt</pre> To list the accesses that have been granted, issue: eimadmin -1C -c MAPPING -d "ibm-eimDomainName=World Wide Domain,o=My Company,c=US"

```
-h ldap://some.big.host
-b "cn=EIM Admin,o=My Company,c=US"
-w secret <racfUsersDNs.txt</pre>
```

Tip: At a minimum, a user who is looking for a mapping in the EIM domain needs to have EIM mapping operations authority. In most cases, the application has one set of credentials for connect with an EIM domain, and those credentials are shared by all users. However, if individual access is needed, then a bind distinguished name needs to be defined for each of the users and given EIM mapping operations authority.

Ongoing RACF administration

Suppose the file racfUsersDNs.txt contains this list of bind distinguished names that were defined to the LDAP server containing the EIM domain controller and an eimadmin label line:

cn=Ann J. Austin,o=My Company,c=US cn=Chrisine Irving,o=My Company,c=US cn=Denice Gardener,o=My Company,c=US cn=Diana MacMillian,o=My Company,c=US cn=Eric D. Adams,o=My Company,c=US cn=Jason Swift,o=My Company,c=US cn=Maura Fisher,o=My Company,c=US cn=Omar Zachary,o=My Company,c=US cn=Peggy B. Wolf,o=My Company,c=US cn=Randy Brautigan,o=My Company,c=US cn=Rich Clancy,o=My Company,c=US cn=Ross Simpson,o=My Company,c=US cn=Scott Smythe,o=My Company,c=US cn=Shozab Syed,o=My Company,c=US cn=Shruti Modi,o=My Company,c=US cn=Terry Hammer,o=My Company,c=US cn=Tracy Rowlings,o=My Company,c=US cn=Vivian Bronte,o=My Company,c=US cn=William Trotsky,o=My Company,c=US

Ongoing RACF administration

Chapter 6. Developing applications

The z/OS UNIX programmer codes customer EIM lookups and administrative applications, integrating calls to the EIM APIs within these applications. The EIM APIs are implemented as "C" programming interfaces.

This chapter explores:

- · "Writing EIM applications"
 - "Default registry names"
 - "Defining private user registry types in EIM"
 - "Define a private user registry type in EIM"
- "Building an EIM application" on page 59
 - "Compile considerations" on page 59
 - "Link-edit considerations" on page 60
- "Preparing to run an EIM application" on page 60
- "APIs for retrieving the LDAP URL and binding information" on page 60
- · "Determining why a mapping is not returned" on page 61

Writing EIM applications

Default registry names

I

I

| |

I

Many of the EIM APIs require the specification of the name of a registry. For example, if you are adding a registry to an EIM domain, you should know the name of the new registry being used. However, you might use the lookup APIs (such as eimGetTargetFromSource, eimGetTargetFromIdentifier, and eimGetAssociatedIdentifiers) to convert:

- · A user ID to its equivalent RACF user ID
- · A local RACF user ID to an enterprise identifier

Tip: For such applications, you can eliminate the requirement for providing the RACF registry name or its alias on the local system. This is done by storing a name for the local RACF registry in the IRR.PROXY.DEFAULTS profile in the FACILITY class.

Defining private user registry types in EIM

Define a private user registry type in EIM

To define a user registry type that EIM is not predefined to recognize, you must specify the registry type in the form of ObjectIdentifier-normalization, where ObjectIdentifier is a dotted decimal object identifier (OID), such as 1.2.3.4.5.6.7, and normalization is either the value caseExact or the value caseIgnore.

If you need a private OID for use only within your enterprise, you can pick any arbitrary number not already in use. However, private OIDs that you want to use outside your enterprise must be obtained from legitimate OID registration authorities. Doing so ensures that you create and use unique OIDs which helps you avoid potential OID conflicts with OIDs created by other organizations.

There are two ways of obtaining OIDs:

© Copyright IBM Corp. 2004 57

Developing applications

- 1. Registering your OIDs with an authority is a good choice, for example, when you need a small number of fixed OIDs to represent information. For example, these OIDs might represent certificate policies for users in your enterprise.
- 2. Obtaining an arc assignment, which is a dotted decimal object identifier range assignment, is a good choice if you need a large number of OIDs, or if your OID assignments are subject to change. The arc assignment consists of the beginning dotted decimal numbers from which you must base your ObjectIdentifier. For example, the arc assignment could be 1.2.3.4.5.. You could then create OIDs by adding to this basic arc. For example, you could create OIDs in the form 1.2.3.4.5.x.x.x).

Tip: You can learn more about registering your OIDs with a registration authority by reviewing these Internet resources:

 ANSI is the registration authority for the United States for organization names under the global registration process established by ISO and ITU. A fact sheet with links to an application form is located at the ANSI Web site:

http://web.ansi.org/public/services/reg org.html

Note: The ANSI OID arc for organizations is 2.16.840.1. ANSI charges a fee for OID arc assignments. It takes approximately two weeks to receive the assigned OID arc from ANSI. ANSI will assign a number (NEWNUM), creating a new OID arc: 2.16.840.1.NEWNUM.

 In most countries or regions, the national standards association maintains an OID registry. As with the ANSI arc, these are generally arcs assigned under the OID 2.16. It might take some investigation to find the OID authority for a particular country or region. The addresses for ISO national member bodies can be found at:

http://www.iso.ch/addresse/membodies.html

The information includes a postal address and electronic mail, and in many cases a Web site is specified as well.

 Another possible starting point is the International Register of ISO DCC Network Service Access Point (NSAP) schemes. The registry for schemes can be obtained at:

http://www.fei.org.uk/fei/dcc-nsap.htm

This Web site currently lists contact information for thirteen naming authorities, some of which also assign OIDs.

 The Internet Assigned Numbers Authority (IANA) assigns private enterprise numbers, which are OIDs, in the arc 1.3.6.1.4.1. IANA has assigned arcs to over 7,500 companies to date. The application page is located at:

http://www.iana.org/forms.html

It can be found under "Private Enterprise Numbers". The IANA OID is free and is usually received in about one week. IANA assigns a number (NEWNUM), so the new OID arc will be 1.3.6.1.4.1.NEWNUM.

• The U.S. Federal Government maintains the Computer Security Objects Registry (CSOR). The CSOR is the naming authority for the arc 2.16.840.1.101.3, and is currently registering objects for security labels, cryptographic algorithms, and certificate policies. The certificate policy OIDs are defined in the arc 2.16.840.1.101.3.2.1. The CSOR provides policy OIDs to agencies of the United States Federal Government. For more information about the CSOR, refer to:

http://csrc.nist.gov/csor/

For more information on OIDs for certificate policies, see http://csrc.nist.gov/csor/pkireg.htm.

Building an EIM application

| |

ı

Any user of an EIM application (including eimadmin) needs a z/OS UNIX System Services UID and GID assigned to them. See z/OS UNIX System Services Planning for details on how to do this.

This section explores:

- · "Compile considerations"
- "Link-edit considerations" on page 60

Note: The EIM programming interface is provided in a set of C/C++ functions in the EIM DLL. The DLL is loaded at program run time so that calls to the functions in the interface can be made. In order to compile and link-edit a program that uses the EIM API, use the following guidelines.

Compile considerations

Put the following include statement in all C or C++ source files that make calls to the EIM programming interface or use EIM data structures.

#include <eim.h>

Note: If defaults were used during EIM installation, the eim.h file is located in the /usr/lpp/eim/include directory. The eim.h file has been symbolically linked in the /usr/include directory. If EIM was not installed in the default location, you might need to specify the directory where the compiler is to find the eim.h file with the -I parameter.

Tip: Specify **-D_EIM_EXT** on the compile of the source files that include eim.h. This ensures full support for the errno values defined for EIM and that they are proper by defined for your application's use. Additionally, the Language Environment library level must be at z/OS release 4 or above. To set the Language Environment library level to the z/OS Version 1 Release 4 level, specify **target(0x41040000)**. (To add this to the C/C++ command, specify **-Wc,target(0x41040000)**).

When compiling, be sure to specify **-Wc,dll** for C++ files, or **-Wc,dll,sscom** for C files that make calls to the EIM APIs or that include the eim.h file.

Tip: Ensure your application has POSIX(ON) specified so it can use the EIM APIs.

The values returned by the EIM APIs are standard POSIX errnos with five additions. These errnos, including the additions, can be used as input to the strerror:

- 1. EBADDATA = Data is not valid
- 2. EUNKNOWN = Unknown system state
- 3. ENOTSUP = Operation not supported
- 4. EBADNAME = The object name specified is not correct
- 5. ENOTSAFE = The function is not allowed

Refer to "eimErr2String" on page 166 for more information.

Developing applications

Link-edit considerations

Tip: When link-editing, be sure to specify the EIM "exports" file in the set of files to be link-edited with the program.

The EIM export file (eim.x) is located in the library directory of the EIM install directory, which is /usr/lpp/eim/lib by default. For convenience, a symbolic link to this file has been created in the /usr/lib directory. If the default directory was used during EIM installation, the export file could be specified as /usr/lib/eim.x or /usr/lpp/eim/lib/eim.x.

Tip: When linking an EIM application, be sure to specify **-WI,AC=1** for programs that make calls to the EIM APIs.

Preparing to run an EIM application

Rule: z/OS requires programs that use the EIM APIs to be APF-authorized, which means that you must set the APF-authorization extended attribute for each EIM application program. This attribute is set by using the **extattr** command.

For example **extattr** +a **eimprog** would set the APF-authorization bit for the program **eimprog** in the current directory. For more information on the **extattr** command, refer to z/OS UNIX System Services Command Reference or z/OS UNIX System Services Planning.

Tip: When running an EIM application, be sure that the EIM DLL is accessible by ensuring the LIBPATH environment variable includes /usr/lib. Be sure that the directory your programs are located in are in the PATH environment variable.

Since the EIM message catalogs are symbolically linked in the /usr/lib/nls/msg directories, it should not be necessary to update NLSPATH.

APIs for retrieving the LDAP URL and binding information

EIM APIs, eimCreateHandle, eimConnect, and eimConnectToMaster, use SAF APIs to retrieve the domain's LDAP URL and binding information from RACF profiles when the caller does not provide them. The order of search for the domain and bind information is:

- 1. As input parameters on the call to the EIM API
- 2. In profiles as follows:
 - a. LDAPBIND profile named in the EIM segment of the caller's USER profile
 - b. IRR.EIM.DEFAULTS profile in the LDAPBIND class
 - c. IRR.PROXY.DEFAULTS profile in the FACILITY class

It is reasonable for domain APIs to have access to the domain's LDAP URL and binding information because only:

- · The LDAP administrator can create a domain
- A limited number of users have the authority to change, delete or list domain information

Tip: Applications, servers, or operating systems can use other APIs (such as registry, identifier, association, access control, and lookup APIs) that should obtain the domain's LDAP URL and binding information from a source the security administrator controls.

Determining why a mapping is not returned

If your application is up and running, it should be able to connect to the EIM domain controller. However, if it does not return expected results for the EIM API, the following could be happening:

- The EIM information you are trying to retrieve is not defined in the EIM domain
- The end user does not have the correct level of authority to the information

Tip: Some things the EIM administrator can consider for investigation:

- 1. List the EIM information to verify that the EIM information you are looking for is defined.
- 2. Verify that the user you are connecting with has the required level of authority for the API you are using.

Developing applications

Chapter 7. Messages

Enterprise Identity Mapping (EIM) on z/OS uses message catalogs to store error strings and messages. The error strings explain why a particular return code (or errno) is returned by an EIM API. The messages are issued by the eimadmin utility. Message catalogs makes it easier for software to provide versions of error strings and messages in languages other than English.

All of the messages in this section with the exception of the ITY4xxx messages are error strings. The error strings are in the format that is returned by a **catgets()** function.

An error string or message has the following format:

ITYnnnn text

nnnn

The message ID number in the message catalog.

The text of an error string might contain an XPG4 conversion specification for a substitution value. A conversion specification has the following format: %n\$x

- % The start of the conversion specification
- **n** The *n*th argument after the format-string of an fprintf, sprintf, or printf function
- \$ A delimiter
- **x** The kind of variable (for example, s=string)

More details on XPG4 conversion specifications and their use can be found in z/OS C/C++ Run-Time Library Reference.

The error message IDs in the EIM message catalog are divided into ranges based by function:

ITY0xxx

Error strings that an EIM API returns (across iSeries, zSeries, pSeries, and xSeries platforms)

ITY4xxx

Messages that the eimadmin utility issues

ITY6xxx

z/OS-specific error strings

The application programer has two options for handling error strings in an EIM application:

- Retrieve the error string from the message catalog, format the error string into a message, and print the message to the screen or error log.
- Use the eimErr2String API, which retrieves the error string and formats it into a message that can be printed using one of the C or C++ print functions.

An application that works directly with the message catalog needs to do the following:

- 1. Open the message catalog using the **catopen** function.
- 2. Read the error string from the message catalog using the **catgets** function.

© Copyright IBM Corp. 2004

- 3. Format the message and fill in any substitution values EIM returns by using one of the fprintf family of functions— fprintf(), sprintf(), printf().
- 4. Close the message catalog using the catclose function

These functions require the message catalog set number and message ID, which are contained in the EimRC return code parameter on the EIM APIs. See the z/OS C/C++ Run-Time Library Reference for details on how to use these functions.

The eimErr2String API simplifies the task of creating the message by performing this processing for you.

ITY0001 Insufficient access to EIM data.

Symbolic Identifier (value): EIMERR_ACCESS (1)

Explanation: The bind distinguished name did not have sufficient authority to access the desired EIM data. LDAP returned LDAP_INSUFFICIENT_ACCESS to the requested operation.

Programmer Response: Verify the bind distinguished name is a member of the EIM access control group required for the API. The bind distinguished name can be obtained from one of four places:

- 1. It can be specified on a call to the eimConnect or eimConnectToMaster API.
- 2. If it is not specified on the API, it can be retrieved from the LDAPBIND class profile that is associated with the caller's user ID.
- 3. If it is neither specified on the API nor retrieved from the LDABIND class profile associated with the caller, it can be retrieved from the IRR.EIM.DEFAULTS profile in the LDAPBIND class
- 4. If it is in none of the above places it can be in the IRR.PROXY.DEFAULTS profile in the FACILITY class.

System Action: The called function fails.

ITY0002 Access type is not valid.

Symbolic Identifier (value):

EIMERR_ACCESS_TYPE_INVAL (2)

Explanation: The value specified for the access type parameter is not a valid access type.

Programmer Response: Correct the errror and try the service again.

System Action: The called function fails.

ITY0003 Access user type is not valid.

Symbolic Identifier (value):

EIMERR_ACCESS_USERTYPE_INVAL (3)

Explanation: The value specified for the user access type parameter is either not a valid access type or not supported on this platform.

Programmer Response: Check the documentation for the EIM API and verify the user access type is

supported. If the user access type is not supported or an incorrect value was specified for the access type, correct the program and try the service again.

System Action: The called function fails.

ITY0004 Association type is not valid.

Symbolic Identifier (value):

EIMERR_ASSOC_TYPE_INVAL (4)

Explanation: The value specified for the association type parameter is not a valid type of association.

Programmer Response: Correct the error and try the service again.

System Action: The called function fails.

ITY0005 Attribute name is not valid.

Symbolic Identifier (value): EIMERR_ATTR_INVAL

Explanation: The value specified for the attribute parameter is either not a valid attribute or not supported on this platform.

Programmer Response: Check the documentation for the EIM API and verify the attribute is supported. If the attribute is not supported or an incorrect value was specified for the attribute, correct the program and try the service again.

System Action: The called function fails.

ITY0006 Attribute not supported.

Symbolic Identifier (value): EIMERR_ATTR_NOTSUPP (6)

Explanation: The value specified for the handle attribute is either not a valid attribute or not supported on this platform.

Programmer Response: Check the documentation for the EIM API and verify the attribute is supported. If the attribute is not supported or an incorrect value was specified for the attribute, correct the program and try the service again.

ITY0007 Insufficient authority for the operation.

Symbolic Identifier (value): EIMERR_AUTH_ERR (7)

Explanation: Not returned on EIM for z/OS.

Programmer Response: None.

System Action: None.

ITY0008 CCSID is outside of valid range or CCSID is not supported.

Symbolic Identifier (value): EIMERR_CCSID_INVAL

(8)

Explanation: Not returned on EIM for z/OS.

Programmer Response: None.

System Action: None.

ITY0009 This change type is not valid with the requested attribute.

Symbolic Identifier (value): EIMERR_CHGTYPE_INVAL (9)

Explanation: The value specified for the attribute change type is not a valid change type value.

Programmer Response: Correct the error and try the

service again.

System Action: The called function fails.

ITY0010 Length of EimConfig is not valid.

Symbolic Identifier (value): EIMERR_CONFIG_SIZE

(10)

Explanation: Not returned on EIM for z/OS.

Programmer Response: None.

System Action: None.

ITY0011 Connection already exists.

Symbolic Identifier (value): EIMERR_CONN (11)

Explanation: An attempt was made to use an EIM handle that already has a connection established with

an EIM domain.

Programmer Response: Correct the error and try the

service again.

System Action: The invoked function fails.

ITY0012 Connection type is not supported.

Symbolic Identifier (value):

EIMERR_CONN_NOTSUPP (12)

Explanation: The value specified for the connection type is either not a valid connection type or not supported on this platform.

Programmer Response: Check the documentation for the EIM API and verify the connection type is supported. If the connection type is not supported or an incorrect value was specified for the attribute, correct the program and try the service again.

System Action: The called function fails.

ITY0013 Error occurred when converting data between code pages.

Symbolic Identifier (value):

EIMERR_DATA_CONVERSION (13)

Explanation: Not returned on EIM for z/OS.

Programmer Response: None.

System Action: None.

ITY0014 EIM domain entry already exists in

Symbolic Identifier (value): EIMERR_DOMAIN_EXISTS (14)

Explanation: The EIM domain distinguished name specified in the *IdapURL* parameter is defined on the

LDAP host.

Programmer Response: Correct the error and try the

service again.

System Action: The called function fails.

ITY0015 Cannot delete a domain when it has registries or identifiers.

Symbolic Identifier (value):

EIMERR_DOMAIN_NOTEMPTY (15)

Explanation: The specified EIM domain could not be deleted because it contains identifiers, registry users, or associations.

Programmer Response: Delete the identifiers, registry users, or associations and try the service again.

System Action: The called function fails.

ITY0016 Length of EimList is not valid. EimList must be at least 20 bytes in length.

Symbolic Identifier (value): EIMERR_EIMLIST_SIZE (16)

Explanation: The value specified for the length of the EimList structure parameter is fewer than 20 bytes.

Programmer Response: Correct the error and try the service again.

ITY0017 EimHandle is not valid.

Symbolic Identifier (value):

EIMERR_HANDLE_INVAL (17)

Explanation: The EIM handle does not contain the expected data and cannot be used with any EIM

service.

Programmer Response: Correct the error and try the

service again.

System Action: The called function fails.

ITY0018 NamelnUseAction is not valid.

Symbolic Identifier (value): EIMERR_IDACTION_INVAL (18)

Explanation: The value specified for the name in use

parameter is not valid.

Programmer Response: Correct the error and try the

service again.

System Action: The called function fails.

ITY0019 EIM identifier already exists by this

name.

Symbolic Identifier (value):

EIMERR_IDENTIFIER_EXISTS (19)

Explanation: The identifier could not be added because another identifier exists in the domain with the same unique name.

Programmer Response: Correct the error and try the

service again.

System Action: The called function fails.

ITY0020 More than one EIM identifier was found that matches the requested identifier

name.

Symbolic Identifier (value):

EIMERR_IDNAME_AMBIGUOUS (20)

Explanation: The eimListIdentifier or eimRemoveldentifier service found more than one entry that matches the specified identifier name. This can occur when the non-unique name is used for the name parameter.

Programmer Response: Correct the error and try the service again.

System Action: The called function fails.

ITY0021 A restricted character was used in the object name.

Symbolic Identifier (value): EIMERR_CHAR_INVAL (21)

Explanation: The EIM API detected one of the

following characters in the name:

, = + > < # ; \ *

Programmer Response: Correct the error and try the

service again.

System Action: The called function fails.

ITY00022 The protect parameter in

EimSimpleConnectInfo is not valid.

Symbolic Identifier (value):

EIMERR_PROTECT_INVAL (22)

Explanation: The value specified for the password protection type is either not a valid protection type or not supported on this platform.

Programmer Response: Check the documentation for the EIM API and verify the password protection type is supported. If the password protection type is not supported or an incorrect value was specified, correct the program and try the service again.

System Action: The called function fails.

ITY0023 Unexpected LDAP error. %1\$s

Symbolic Identifier (value): EIMERR_LDAP_ERR

Explanation: An unexpected LDAP error occurred. The eimrc parameter contains the name of the LDAP service that returned an error and additional diagnostic information from the LDAP client and from the LDAP server, if available. The substitution text is:

ldap client API name - ldap error code : additional error information

Programmer Response: Check the LDAP client publication for information on the failing LDAP service and the returned error values. Also check the EIM API documentation for information on the service being performed. Correct the problem and try the service again.

System Action: The called function fails.

ITY0024 EIM domain not found or insufficient access to EIM data.

Symbolic Identifier (value): EIMERR_NODOMAIN (24)

Explanation: The domain name in the *IdapURL* parameter does not exist or the bind distinguished name does not have authority to access the EIM data.

Programmer Response: Verify the bind distinguished name is a member of an EIM access control group that the EIM API requires. Verify the domain exists in the LDAP directory service. Correct the problem and try the service again.

ITY0025 EIM identifier not found or insufficient access to EIM data.

Symbolic Identifier (value): EIMERR_NOIDENTIFIER (25)

Explanation: The EIM identifier does not exist or the bind distinguished name used to establish a connection with the EIM domain does not have authority to access the EIM data.

Programmer Response: Verify the bind distinguished name is a member of an EIM access control group that the EIM API requires. Verify the identifier exists in the LDAP directory service. Correct the problem and try the service again.

System Action: The called function fails.

ITY0026 Unable to allocate internal system object.

Symbolic Identifier (value): EIMERR_NOLOCK (26)

Explanation: Not returned by EIM on z/OS

Programmer Response: None.

System Action: None.

ITY0027 No memory available. Unable to allocate required space.

Symbolic Identifier (value): EIMERR NOMEM (27)

Explanation: The EIM API was unable to memory allocate (malloc) storage.

Programmer Response: Isolate the reason why the program ran out of storage, correct the problem and try the service again.

System Action: The called function fails.

ITY0028 EIM registry not found or insufficient access to EIM data.

Symbolic Identifier (value): EIMERR_NOREG (28)

Explanation: The EIM API could not find the specified registry in the domain or the bind distinguished name did not have access to the registry.

Programmer Response: Verify the correct registry name and domain is specified. Verify the bind distinguished name is a member of an access control group that the EIM API requires. Correct the problem and try the service again.

System Action: The called function fails.

ITY0029 Registry user not found or insufficient access to EIM data.

Symbolic Identifier (value): EIMERR_NOREGUSER (29)

Explanation: The EIM API could not find the specified registry user in the domain or the bind distinguished name did not have access to the registry.

Programmer Response: Verify the correct registry user, registry name and domain is specified. Verify the bind distinguished name is a member of an access control group that an EIM API requires. Correct the problem and try the service again.

System Action: The called function fails.

ITY0030 EIM environment is not configured.

Symbolic Identifier (value): EIMERR_NOTCONFIG (30)

Explanation: The EIM API could not find the *IdapURL* or the registry name in a RACF profile.

Programmer Response: If the EIM API requires an IdapURL and the application is using EIM configuration information associated with the caller's user profile, verify that the EIM segment for the user profile has the name of a profile in the LDAPBIND class. Verify the LDAPBIND class has a host name in the LDAPHOST field of the PROXY segment and a domain distinguished name (DN) in the DOMAINDN field of the EIM segment. If the application is using the system defaults from the IRR.EIM.DEFAULTS LDAPBIND clss profile or the IRR.PROXY.DEFAULTS FACILITY class profile, verify the LDAP host name and EIM domain distinguished name are defined. If the EIM API requires the system default registry name, then verify the IRR.PROXY.DEFAULTS FACILITY class profile contains a registry name in the LOCALREG field of the EIM segment and that a SETROPTS EIMREGISTRY has been issued to bring the registry name into storage. Correct the problem and try the service again.

System Action: The called function fails.

ITY0031 Not connected to LDAP.

Symbolic Identifier (value): EIMERR_NOT_CONN (31)

Explanation: The EIM API requires an EIM handle that is connected to an EIM domain.

Programmer Response: Issue an eimConnect or eimConnect service for the EIM handle and try the service again.

ITY0032

The system is not configured to connect to a secure port. Connection type of EIM_CLIENT_AUTHENTICATION is not valid.

Symbolic Identifier (value):

EIMERR_NOT_SECURE(32)

Explanation: The URL for the EIM domain controller

I does not begin with Idaps.

Programmer Response: Verify the URL is correct and that the correct option is specified on the EIM API, then

try the service again.

System Action: The called function fails.

ITY0033 System registry not found.

Symbolic Identifier (value): EIMERR_NO_SYSREG (33)

Explanation: The eimAddApplicationRegistry API requires the name of a system registry. The registry does not exist in the EIM domain or the bind distinguished name (DN) is not a member of one of the access control groups that the eimAddApplicationRegistry API requires.

Programmer Response: Verify the correct system registry name is provided. Verify the bind disinguished name is a member of one of the access control groups that the eimAddApplication registry requires. Correct the problem and try the service again.

System Action: The called function fails.

ITY0034 Missing required parameter.

Symbolic Identifier (value): EIMERR_PARM_REQ (34)

Explanation: A required parameter for the EIM API is missing.

Programmer Response: Check the EIM API documentation, identify the missing parameter, correct the problem, and try the service again.

System Action: The called function fails.

ITY0035 Pointer parameter is not valid.

Symbolic Identifier (value): EIMERR_PTR_INVAL

(35)

Explanation: Not returned by EIM on z/OS

Programmer Response: None.

System Action: None.

ITY0036 LDAP connection is for read only.

Symbolic Identifier (value): EIMERR_READ_ONLY

(36)

Explanation: The EIM API tried to add, delete, or change information in an EIM domain, but the EIM handle is connected to an LDAP server that is read only.

Programmer Response: Create a new handle that is connected to a master LDAP server and try the service again. .

System Action: The invoked function fails

ITY0037 Registry entry already exists in EIM.

Symbolic Identifier (value):

EIMERR_REGISTRY_EXISTS (37)

Explanation: The EIM API tried to add a system or application registry to an EIM domain and a registry with the same name is defined in the domain.

Programmer Response: Create a new handle that is connected to a master LDAP server and try the service again.

System Action: The called function fails.

ITY0038 Requested registry kind is not valid.

Symbolic Identifier (value):

EIMERR_REGKIND_INVAL (38)

Explanation: The value specified for the registry kind is not a valid registry kind.

Programmer Response: Check the documentation for the EIM API, correct the problem, and try the service again.

System Action: The called function fails.

ITY0039 Local registry name is too large.

Symbolic Identifier (value): EIMERR_REGNAME_SIZE (39)

Explanation: This is not returned by EIM on z/OS.

Programmer Response: None.

System Action: None.

ITY0040

Cannot delete a registry when an application registry has this system registry defined.

Symbolic Identifier (value): EIMERR_REG_NOTEMPTY (40)

Explanation: The specified EIM registry could not be deleted because an application registry is defined for this system registry.

Programmer Response: Delete the application

registry and try the service again.

System Action: The called function fails.

ITY0041 Unexpected error accessing parameter.

Symbolic Identifier (value): EIMERR_SPACE (41)

Explanation: This is not returned by EIM on z/OS.

Programmer Response: None.

System Action: None.

ITY0042 EimSSLInfo is required.

Symbolic Identifier (value): EIMERR_SSL_REQ (42)

Explanation: The EIM domain controller URL begins

I with Idaps, but the SSL information was not specified as

I a parameter to the EIM API.

Programmer Response: Correct the EIM domain

I controller URL or parameter list for the EIM API and try

I the service again.

System Action: The called function fails.

ITY0043 Length of unique name is not valid.

Symbolic Identifier (value): EIMERR_UNIQUE_SIZE

(43)

Explanation: The length of the uniqueName is not 20

bytes longer than the length of the identifier.

Programmer Response: Correct the error and try the

service again.

System Action: The called function fails.

ITY0044 Unknown exception or unknown system state.

Symbolic Identifier (value): EIMERR_UNKNOWN

(44)

Explanation: Not returned by EIM on z/OS

Programmer Response: None.

System Action: None.

ITY0045 URL has no distinguished name

(required).

Symbolic Identifier (value): EIMERR_URL_NODN

Explanation: The value specified for the *IdapURL* parameter does not contain a distinguished name.

Programmer Response: Correct the error and try the

service again.

System Action: The called function fails.

ITY0046 URL has no domain (required).

Symbolic Identifier (value):

EIMERR_URL_NODOMAIN (46)

Explanation: The distinguished name portion of the

ldapURL parameter does not begin with
ibm-eimDomainName= or ibm-eimdomainname=.

Programmer Response: Correct the error and try the

service again.

System Action: The called function fails.

ITY0047 URL does not have a host.

Symbolic Identifier (value): EIMERR_URL_NOHOST

(47)

Explanation: The value specified for the *IdapURL* parameter does not contain an LDAP host name.

Programmer Response: Correct the error and try the

service again.

System Action: The called function fails.

ITY0048 URL has no port (required).

Symbolic Identifier (value): EIMERR_URL_NOPORT

(48

Explanation: Not returned by EIM on z/OS

Programmer Response: None.

System Action: None.

ITY0049 URL does not begin with Idap:// or Idaps://.

Symbolic Identifier (value):

EIMERR_URL_NOTLDAP (49)

Explanation: The value specified for the *IdapURL* parameter does not begin with ldap:// or ldaps://.

Programmer Response: Correct the error and try the

service again.

System Action: The called function fails.

ITY0050 LDAP connection can only be made to

a replica LDAP server.

Symbolic Identifier (value):

EIMERR_URL_READ_ONLY (50)

Explanation: The EIM API requires a connection to a

master or writable server.

Programmer Response: Correct the error and try the

service again.

ITY0051 Configuration URL is too large.

Symbolic Identifier (value): EIMERR_URL_SIZE (51)

Explanation: Not returned by EIM on z/OS

Programmer Response: None.

System Action: None.

ITY0052 The EimldType value is not valid.

Symbolic Identifier (value):

EIMERR_IDNAME_TYPE_INVAL (52)

Explanation: The value specified for the type of identifier is not one of the allowed values.

Programmer Response: Correct the error and try the

service again.

System Action: The called function fails.

ITY0053 Length of EimAttribute is not valid.

Symbolic Identifier (value): EIMERR_ATTRIB_SIZE

(53)

Explanation: The length of the value for the handle

attribute is fewer than 8 bytes.

Programmer Response: Correct the error and try the

service again.

System Action: The called function fails.

ITY0054 Connection type is not valid.

Symbolic Identifier (value): EIMERR_CONN_INVAL

(54)

Explanation: The value specified for the connection type is either not a correct connection time or not

supported on this platform.

Programmer Response: Correct the error and try the

service again.

System Action: The called function fails.

ITY0055 Registry name must be NULL when

access type is not EIM ACCESS REGISTRY.

EIW_ACCESS_REGISTI

Symbolic Identifier (value):

EIMERR_REG_MUST_BE_NULL (55)

Explanation: The value specified for the access type requires the registry name parameter to be NULL.

Programmer Response: Correct the error and try the

service again.

System Action: The called function fails.

ITY0056 Unexpected object violation.

Symbolic Identifier (value):

EIMERR_UNEXP_OBJ_VIOLATION (56)

Explanation: The EIM API attempted to retrieve the entry UUID attribute for an LDAP entry and it was not

returned.

Programmer Response: Contact your LDAP administrator or system programmer. Provide this person with the name of the EIM API and the error

number (errno) and error string.

System Action: The called function fails.

ITY0057 Reserved field is not valid.

Symbolic Identifier (value):

EIMERR_RESERVE_INVAL (57)

Explanation: Not returned by EIM on z/OS

Programmer Response: None.

System Action: None.

ITY0058 Credentials must be NULL for the

specified connection type.

Symbolic Identifier (value):

EIMERR_CREDS_MUST_BE_NULL (58)

Explanation: The connection info parameter of the EIM API does not have a NULL value for the creds field

in the connection info structure.

Programmer Response: Correct the error and try the

service again.

System Action: The called function fails.

ITY0059 Error occurred after the domain object was created.

Symbolic Identifier (value):

EIMERR_DOMAIN_UNUSABLE (59)

Explanation: The EIM API was unable to create the groups, identifier, source mappings, or registries containers in the EIM domain. The domain is in an unusable state. The return code is the value returned from an Idap_add_s service.

Programmer Response: Contact your LDAP administrator or your systems programmer. Provide this person with the name of the EIM API, the return code, and the error string. The LDAP administrator will need to delete the domain.

ITY4001 Error errno returned from attempt to open message catalog file -- errnoText

Explanation: The utility failed to open the message catalog named *file*. The open attempt sets the error code *Errno. errnoText* is the associated explanation.

User Response: Possible causes for this message include an incomplete NLSPATH definition or insufficient access to the file. Correct the problem and restart the utility.

System Action: The utility fails.

ITY4002

Error errno returned from attempt to retrieve message from catalog file -- errnoText

Explanation: The utility failed to read a message from the message catalog named *file*. The read attempt sets the error code *Errno*. *errnoText* is the associated explanation.

User Response: Possible causes for this message include a corrupt catalog file or a file having a different service level than the utility. Correct the problem and restart the utility.

System Action: The utility fails.

ITY4010

No argument value specified for option character.

Explanation: The option *character* specified requires an argument value, but none was specified.

User Response: Restart the utility specifying a value for the indicated option, or omit the option altogether.

System Action: The utility fails.

ITY4011

Option character not recognized. Specify '-?' for utility syntax.

Explanation: The *character* specified is not a defined option.

User Response: You can review utility syntax by specifying the -? option. Restart the utility specifying correct option characters.

System Action: The utility fails.

ITY4012

option not specified.

Explanation: The *option* names the entity that is required for the function but was not specified through a command line option or input data record.

User Response: Restart the utility, making sure to include a value for the requested option.

System Action: The utility fails.

ITY4013

Specified *type* value not supported --

Explanation: Type describes the entity for which an unsupported *value* was specified.

User Response: Refer to the utility documentation for allowable entity values. Restart the utility, specifying an allowable value.

System Action: The utility fails.

ITY4014

Specified combination of action 'character' and object type 'character' not supported.

Explanation: The utility does not offer any function corresponding to the specified action and object option combination as indicated by *character*.

User Response: Choose another option combination and restart the utility.

System Action: The utility fails.

ITY4015

Please enter LDAP bind password for bindDN:

Explanation: The utility prompts for an LDAP bind password if not specified as a command line option. The password should be the one associated with the LDAP *bindDN* specified.

User Response: Enter the password as requested. The value will not be displayed.

System Action: The utility allows the user one chance to input a non-NULL password value. If one is not specified, the utility fails.

ITY4016

Please enter key file password for fileName:

Explanation: The utility prompts for an SSL key database file password if the specified file exists but its password was not specified as a command line option. The password should be the one associated with the *fileName* specified. Alternatively, you can specify an SSL password stash file by prefixing the stash file name with "file://".

User Response: Enter the password as requested. The value will not be displayed.

System Action: The utility allows the user one chance to input a non-NULL password value. If one is not specified, the utility fails.

ITY4017

Domain DN must be a distinguished name beginning with 'ibm-eimDomainName='.

Explanation: The value specified is incorrect or incomplete.

User Response: Restart the utility, making sure the domain value is a distinguished name beginning with 'ibm-eimDomainName='.

System Action: The utility fails.

ITY4020 eimadmin (version) started time with options commandLine

Explanation: The utility issues this informational message when beginning its processing of input records. Version indicates the program level. Time indicates the date and time that processing began. CommandLine is an approximation of the string issued to start the utility.

User Response: User Response:

None.

System Action: Processing continues.

ITY4021 Processing ended normally.

Explanation: The utility processed all records from the input file; however, errors might have occurred along the way.

User Response: Check the preceeding ITY4022 message to learn if any errors occurred. If so, correct them and, if appropriate, restart the utility against a file of the previously-failing records.

System Action: The utility stops.

ITY4022 Count records processed --

successCount successful; failCount failed.

Explanation: When processing an input file, the utility issues this message as a progress indicator one time every 50 records and as a completion summary statement. Count is the number of data lines processed from the input file. SuccessCount is the number processed without error, while failCount indicates the number of records for which errors occurred. The count value at the end of processing should equal the number of data lines in the input file if message ITY4021 is issued.

User Response: If *failCount* is greater than zero, errors occurred. Review preceding error messages to determine where and why errors occurred. Correct the errors and, if appropriate, restart the utility against a file of the previously-failing records.

System Action: The utility continues if there are remaining unprocessed input records unless a severe error has occurred.

ITY4023 Processing stopped due to error.

Explanation: The utility stopped processing before reaching the end of data records in the input file because it encountered a severe error.

User Response: The last data record error message should identify the problem, but less severe errors might have occurred as well. Review the error messages to determine where and why errors occurred. Correct the errors and, if appropriate, restart the utility against a file of the previously-failing records.

System Action: The utility stops

ITY4024 Label definition line not found in input

Explanation: The utility reached the end of the input file without identifying the label definition line.

User Response: Verify the input file specified is the one intended and that it has a label line that is not prefixed with a comment character. Restart the utility, specifying an input file with proper syntax.

System Action: The utility stops.

ITY4025 Unrecognized label found starting at column position on input line number.

Explanation: The utility detected characters in the first non-blank, non-comment line that do not constitute a supported label. Position is the character offset from the beginning of the line, identified by number.

User Response: Verify the input file specified is the one intended and that the label line contains only supported labels. Restart the utility, specifying an input file with proper syntax.

System Action: The utility stops.

ITY4026 Missing final label delimiter 'character' on input line number.

Explanation: The utility did not find the required field delimeter, character, at the end of the label line, which is line *number* of the input file.

User Response: Insert the missing delimiter and restart the utility.

System Action: The utility stops.

ITY4027 Length of input line number exceeds limit characters.

Explanation: The length of input file line *number* is greater than the allowed limit.

User Response: Shorten the data lines that exceed the limit, and restart the utility.

System Action: The utility stops.

ITY4028 Error occurred while processing input line number.

Explanation: The utility encountered an error while processing line *number* from the input file. The next line of error ouput echoes the data line from the input file.

User Response: Refer to the error message immediately preceding this message to discover the cause of the error. Correct the error, and restart the utility.

System Action: The utility stops if a severe error occurred; otherwise it continues processing data records.

ITY4030 Service name returned error code -- text

Explanation: The utility called a service, identified by *name*, that returned an error. *Code* is the error number, and *text* is the associated error message.

User Response: The error text should indicate the cause of the problem. If not, refer to error documentation for the service. Correct the error, and restart the utility.

System Action: The utility stops if a severe error occurred; otherwise it continues processing data records.

ITY4031 Service name returned error code -- reason.

Explanation: The utility called a service, identified by *name*, that returned an error. *Code* is the error number, and *reason* is the corresponding reason number. This message is issued in place of ITY4030 when the text for the *reason* could not be found. This can happen for an EIM service error if eimErr2String() encounters an error reading its message catalog.

User Response: The error codes should indicate the cause of the problem. Correct the error and restart the utility. Investigate the problem with the EIM message catalog.

System Action: The utility stops if a severe error occurred, otherwise it continues processing data records.

ITY4040 Internal error occurred -- text

Explanation: An unexpected internal error occurred as described by *text*.

User Response: If the problem re-occurs and cannot be solved, contact service.

System Action: The utility stops if a severe error occurred, otherwise it continues processing data records.

ITY4041 Program exception occurred.

Explanation: An unexpected program exception stopped utility processing.

User Response: Review the generated CEEDUMP for diagnostic information that can help you resolve the problem. It is unlikely that the requested function completed successfully. List the entity specified for the function to determine its status and retry the function if necessary. If the exception occurred while the utility was processing records from an input file, message ITY4028 indicates the input line number and message ITY4022 indicates the number of records successfully processed.

System Action: Processing stops. The recovery routine generates a symptom record.

ITY6001 Application is not APF-authorized.

Symbolic Identifier (value): EIMERR_ZOS_NO_APF_AUTH (6001)

Explanation: An application that was not APF-authorized called an EIM API that requires APF authorization.

Programmer Response: Ensure the application is linked with AC=1, has the APF extended attribute set and try the service again.

System Action: The called function fails.

ITY6002

RACROUTE REQUEST=EXTRACT error retrieving EIM configuration information from the callers's USER profile. %1\$s

Symbolic Identifier (value): EIMERR_ZOS_USER_XTR (6002)

Explanation: The EIM API failed while retrieving EIM information from RACF. A RACROUTE REQUEST=EXTRACT error occurred while retrieving the EIM segment from the caller's USER profile. Failing user ID and return codes appear in the EimRC substitution text. The substitution text is:

USER(user id) SAF RC(xxxxxxxx) RACF RC(xxxxxxxx) RACF RSN(xxxxxxxxxx)

The return and reason codes are in hex. The RACROUTE return codes are documented in *z/OS* Security Server RACROUTE Macro Reference.

Programmer Response: Use the return codes to resolve the problem in the user EIM segment and try the service again.

ITY6003

RACROUTE REQUEST=EXTRACT error retrieving EIM information from a RACF profile. %1\$s

Symbolic Identifier (value): EIMERR_ZOS_XTR_EIM (6003)

Explanation: The EIM API failed while retrieving EIM information from RACF, A RACROUTE

REQUEST=EXTRACT error occurred while retrieving the EIM segment from a RACF profile. Failing user ID, class, profile name and return codes appear in the EimRC substitution text. The substitution text is:

USER(user ID) CLASS(class) PROFILE(profile name) SAF RC(xxxxxxxx) RACF RC(xxxxxxxxx) RACF

The return and reason codes are in hex. The RACROUTE return codes are documented in z/OS Security Server RACROUTE Macro Reference.

Programmer Response: Use the return codes to resolve the problem in the profile and try the service again.

System Action: The called function fails.

ITY6004

EIM domain distinguished name is missing. %1\$s

Symbolic Identifier (value):

EIMERR_ZOS_XTR_DOMAINDN (6004)

Explanation: The EIM API failed while retrieving EIM information from RACF. The EIM segment DOMAINDN field has a length of zero. Failing user ID, class and profile name appear in the EimRC substitution text. The substitution text is:

USER(user id) CLASS(class) PROFILE(profile name)

Programmer Response: Ensure the EIM segment DOMAINDN field is defined properly and try the service again.

System Action: The called function fails.

ITY6005

RACROUTE REQUEST=EXTRACT error retrieving PROXY information from a RACF profile. %1\$s

Symbolic Identifier (value): EIMERR_ZOS_XTR_PROXY (6005)

Explanation: The EIM API failed while retrieving PROXY information from RACF. A RACROUTE REQUEST=EXTRACT error occurred while retrieving the PROXY segment from a RACF profile. Failing user ID, class, profile name and return codes will appear in the EimRC substitution text. The substitution text is:

USER(user id) CLASS(class) PROFILE(profile name) SAF RC(xxxxxxxx) RACF RC(xxxxxxxxx) RACF RSN(xxxxxxxxx)

The return and reason codes are in hex. The RACROUTE return codes are documented in z/OS Security Server RACROUTE Macro Reference.

Programmer Response: Use the return codes to resolve the problem in the profile and try the service again.

System Action: The called function fails.

ITY6006 PROXY LDAP host is missing. %1\$s

Symbolic Identifier (value):

EIMERR ZOS XTR LDAPHOST (6006)

Explanation: The EIM API failed while retrieving PROXY information from RACF. The PROXY segment LDAPHOST field has a length of zero. Failing user ID, class and profile name appear in the EimRC substitution text. The substitution text is:

USER(user id) CLASS(class) PROFILE(profile name)

Programmer Response: Ensure the PROXY segment LDAPHOST field is defined properly and try the service again.

System Action: The called function fails.

ITY6007

PROXY bind distinguished name is missing. %1\$s

Symbolic Identifier (value):

EIMERR_ZOS_XTR_BINDDN (6007)

Explanation: The EIM API failed while retrieving PROXY information from RACF. The PROXY segment BINDDN field has a length of zero. Failing user ID, class and profile name appear in the EimRC substitution text. The substitution text is:

USER(user id) CLASS(class) PROFILE(profile name)

Programmer Response: Ensure the PROXY segment BINDDN field is defined properly and try the service again.

System Action: The called function fails.

ITY6008

R_DCEKEY callable service failed. %1\$s

Symbolic Identifier (value):

I EIMERR_ZOS_R_DCEKEY (6008)

Explanation: The EIM API failed while retrieving PROXY information from RACF. An error occurred during R_DCEKEY callable service processing. Failing user ID, class, profile name and return codes appear in the EimBC substitution text. The substitution text is:

USER(user id) CLASS(class) PROFILE(profile name) SAF RC(xxxxxxxx) RACF RC(xxxxxxxxx) RACF RSN(xxxxxxxxx)

The return and reason codes are in hex. The R_DCEKEY return codes are documented in *z/OS* Security Server RACF Callable Services.

Programmer Response: Use the return codes to resolve the R_DCEKEY problem and try the service again.

System Action: The called function fails.

ITY6009 R_DCEKEY callable service failed. Bind password is missing. %1\$s

Symbolic Identifier (value):

I EIMERR_ZOS_R_DCEKEY_BINDPW (6009)

Explanation: The EIM API failed while retrieving PROXY information from RACF. An error occurred during R_DCEKEY callable service processing. The PROXY segment BINDPW field has a length of zero. Failing user ID, class, profile name and return codes appear in the EimRC substitution text. The substitution text is:

USER(user id) CLASS(class) PROFILE(profile name)
SAF RC(xxxxxxxx) RACF RC(xxxxxxxx) RACF
RSN(xxxxxxxxx)

The return and reason codes are in hex. The R_DCEKEY return codes are documented in *z/OS* Security Server RACF Callable Services.

Programmer Response: Ensure the PROXY segment BINDPW field is defined properly and try the service again.

System Action: The called function fails.

ITY6010 No task or address space ACEE was found.

Symbolic Identifier (value): EIMERR ZOS NO ACEE (6010)

Explanation: The EIM API service failed because a task or address space ACEE could not be found.

Programmer Response: Correct the error and try the service again.

System Action: The called function fails.

ITY6011 Error occurred when converting data between code pages. %1\$s

Symbolic Identifier (value):

EIMERR_ZOS_DATA_CONVERSION (6011)

Explanation: An error occurred when converting data between code pages. Check the EimRC substitution text for more specific code page errors. The EIM API is unable to determine the current code page or cannot translate between the code pages specified in the substitution text. The substition text is:

Failed converting to UTF-8 from <current locale codeset>

Programmer Response: Correct the error and try the service again.

System Action: The called function fails.

ITY6012 The EIM API is not supported.

Symbolic Identifier (value): EIMERR_API_NOTSUPP (6012)

Explanation: The called function is not available to z/OS programs.

Programmer Response: Check the documentation for the EIM API for alternative methods of providing the function. Correct the program and try the service again.

System Action: The called function fails.

ITY6013 Password protection value not supported.

Symbolic Identifier (value): EIMERR_PROTECT_NOTSUPP (6013)

Explanation: The value specified for password protection is either incorrect or not supported on this platform.

Programmer Response: Check the documentation for the EIM API and verify the value is supported. If the value is not supported or an incorrect value was specified for the attribute, correct the program and try the service again.

Chapter 8. The eimadmin utility

The eimadmin utility is a z/OS UNIX System Services Shell tool. An administrator can use it to define an EIM domain and prime the domain with registries, identifiers, and associations between identifiers and registry users. An administrator can also use eimadmin to give users (and other administrators) access to an EIM domain or list or remove the EIM entities.

An administrator can use the eimadmin command in two ways:

- By including information with command-line options on an eimadmin command
- · By including information in an input file that an eimadmin command references

You can create the file manually or by exporting records from a data base. (See "Using an input file" on page 89 for more information.) The administrator directs utility processing by specifying a combination of command-line options. (See "Purpose" on page 78 and "Parameters" on page 80 for more information.)

© Copyright IBM Corp. 2004

eimadmin

Purpose

Perform actions on the following objects:

- **Domains**
- Registries
- Identifiers
- Associations
- · Access authorities

The actions you can perform include the following:

- · Add an object
- · Purge an object
- List objects (for example, list directories, list registries, and so forth)
- Modify attributes associated with objects
- Erase attributes

Format

```
eimadmin -a | -p | -1 | -m | -e
         -D | -R | -I | -A | -C
              [-s switch]
              [-v verboseLevel]
              [-c accessType]
              [-f accessUserType]
              [-g registryParent]
              [-i identifier]
              [-i otherIdentifier]
              [-k URI]
              [-n description]
              [-o information]
              [-q accessUser]
              [-r registryName]
              [-t associationType]
              [-u registryUser]
              [-x registryAlias]
              [-y registryType]
              [-z registryAliasType]
              [-d domainDN]
              [-h ldapHost]
              [-b bindDN]
              [-w bindPassword]
              [-K keyFile [ -P keyFilePassword] [-N certificateLabel]]
              [-S connectType]
```

Table 21 on page 79 summarizes the objects and actions and the flags required and optional for each.

Tips:

- Each eimadmin command must include one action and one object type. Depending on the object and action you are performing on it, EIM might require additional parameters.
- · Some options are for multi-value attributes, which you can specify more than once. Other options are for single-value attributes, which you can specify once. (If you repeat an option that is for a single-value attribute, eimadmin processes only the first value it encounters in the command.) Other than this, the order in which you specify parameters is not important.

- You can code the parameters of the **eimadmin** command in several ways:
 - You can concatenate an action and an object, but must omit the embedded hyphen:
 - -aD
 - You can include both hyphens but must separate the two options with a space:
 - -a -D
 - In other words, the following is **not** valid because it includes both hyphens and there is no space before -D:
 - -a-D

Notes:

The following table summarizes required and optional flags for each object type and action pair. You can specify the value for most options in an input file instead of specifying it on the command line. See "Using an input file" on page 89 for more information. See Table 25 on page 91 for the mapping of file labels with command line options. **Rule:** The required connection flags, generally independent of the specified object type and action, are shown in Table 21.

Table 21. Required and optional flags

1

Ī

1

1

Object	Action	Required	Optional	Comments
D	a	d, h	n	Add a domain.
	р	d, h	S	Remove a domain. If the domain is not empty, include '-s RMDEPS'.
	1	d, h		List domain(s). Specify -d'*' to list all domains.
	m	d, h	n	Modify or add a domain attribute.
	е	d, h	n	Remove or clear a domain attribute.
R	a	r,y	g, k, n, x, z	Add a registry. The value specified for '-r' is assumed to be a new system registry unless '-g' is also specified, in which case the '-r' value indicates a new application registry.
	р	r	S	Remove a registry.
	1	r	У	List registries. Return all registry entries in the domain that match the specified '-r' value search filter, which might contain the wild card '*'.
	m	r	k, n, x, z	Modify or add a registry attribute, including a registry alias.
	е	r	k, n, x, z	Remove or clear a registry attribute, including a registry alias.

The eimadmin utility

Table 21. Required and optional flags (continued)

Object	Action	Required	Optional	Comments
I	a	i	j, n, o	Add an identifier.
	р	i		Remove an identifier.
	1	i		List an identifier by unique identifier name. Return all identifier entries in the domain that match the specified '-i' value search filter, which might contain the wild card '*'.
		j		List an identifier by non-unique identifier name. Return all identifier entries in the domain that have a non-unique identifier matching the specified '-j' value search filter, which might contain the wild card '*'.
	m	i	j, n, o	Modify or add an identifier attribute.
	е	i	j, n, o	Remove or clear an identifier attribute.
A	a	i, r, u, t	n, o	Add an association. You can repeat the '-t' option to add multiple associations types. Flags '-n' and '-o' are relevant only to TARGET associations.
	p	i, r, u, t		Remove an association. You can repeat the '-t' option to remove multiple associations types.
	1	i	t	List association(s). Return all associations in the domain for specified '-i' unique identifier. Specify a '-t' value to limit the entries returned to the given association type.
	m	r, u	n, o	Modify or add an association attribute. Flags '-n' and '-o' are relevant only to TARGET associations.
	е	r, u	n, o	Remove or clear an association attribute. Flags '-n' and '-o' are relevant only to TARGET associations.
С	a	c, q, f	r	Add access. For access type REGISTRY, provide a specific '-r' registry value, or a wild card '*' indicating access to all registries in the domain.
	p	c, q, f	r	Remove access. For access type REGISTRY, provide a specific '-r' registry value, or a wild card '*' indicating access to all registries in the domain.
	1	С	r	List access by type. For access type REGISTRY, provide a specific '-r' registry value or a wild card '*' indicating access to all registries in the domain.
		q, f		List access by user.

Parameters

Actions

-al-pl-ll-ml-e

This is the action you want to perform:

-a Add an object. (Create an object definition and its attributes.)

- **-p** Purge an object. (Remove an object definition and its attributes.)
- -I List an object. (Retrieve an object definition and its attributes.)
- Modify an attribute. (Alter an attribute of an existing object, either by changing a single-value attribute or adding a multi-value attribute.)
- **-e** Erase an attribute. (Clear a single-value attribute or remove a multi-value attribute.)

Object types

-DI-RI-II-AI-C

This parameter specifies the object types on which to perform the action:

- -D A domain. This is a collection of identifiers, user registries, and associations between identifiers and user IDs, stored within an LDAP directory. For more information about EIM domains, see page "EIM domain" on page 6.)
- -R A registry. This is the name of a user registry. Associations are defined between identifiers and user IDs in the user registry. (For more information, see page "EIM domain" on page 6.)
- -I An identifier. This is the name of a person or entity participating in an EIM domain. (For more information, see page "EIM domain" on page 6.)
- -A An association. This is a relationship between an identifier in the EIM domain with a user ID. (For more information, see page "EIM domain" on page 6.)
- -C An access authority. This is an EIM-defined LDAP access control group. (For more information, see page "Authorities" on page 17.)

Processing controls, attributes, and connection values

Processing controls

Processing controls include the following:

-s switch

The *switch* specifies a value that affects the way the eimadmin utility functions operate. You can specify the following value:

RMDEPS

Remove dependents when removing a domain or system registry. This facilitates removing a domain by first removing all identifiers and registries defined for the domain. It facilitates the removing a system registry by first removing all applications registries defined for the registry.

Attention: The eimadmin utility does not warn you that dependents exist before removing them, so use this switch carefully.

-v verboseLevel

The *verboseLevel* is an integer from 1 to 10, that controls the amount of trace detail that the eimadmin utility displays.

The eimadmin utility

(It is for diagnosing problems in the eimadmin utility.) The default value of 0 indicates no trace information. You can specify an integer value from 1 to 10, from the least to greatest amount of trace information.

The utility checks the value and displays trace information defined for the level and all lower levels. The following levels trigger specific information:

- "3", which indicates EIM API call parameters and return values
- "6", which indicates option values and input file labels
- · "9", which indicates utility routine entry and exit statements

Objects and attributes

Rule: Options are single-valued unless indicated otherwise.

The section that follows explains required and optional attributes and their parameters.

Tips:

- You can specify these attributes as command options or as fields in input files. If you are specifying command options, you must enclose values with imbedded blanks within quotation marks (") or ('). Quotation marks are optional for single-word values. Specifying a multi-word value without quotation marks in effect truncates the command line options; values after the first word are truncated.
- The following special characters are not allowed in registryName, registryParent, or identifier.

```
, = + < > # ; \ *
```

Rule: Except where indicated, the parameters are single-value options. If you specify an option more than once, the utility processes only the first occurrence.

-c accessType

The accessType specifies the scope of access authority that a user has over the EIM domain. It must be one of the following values:

ADMIN

Specifies administrative access.

REGISTRY

Specifies registry access. If you specify REGISTRY, you must also specify a registry value (-r). The registry value can be a specific registry name or it can be an asterisk (*) to indicate access to all registries.

IDENTIFIER

Specifies identifier access.

MAPPING

Specifies mapping operations access.

-f accessUserType

The accessUserType specifies the type for the access user name. It must be one of the following:

l		
İ		
İ		
l		
l		
l		
ı		

DN

The *accessUser* is a distinguished name. (See page 83 for a description of *accessUser*.)

KERBEROS

The *accessUser* is a Kerberos identity. (See page 83 for a description of accessUser.)

-g registryParent

The *registryParent* specifies the name of a system registry. An application registry is a subset of a system registry. If you are adding an application registry, you must use the **-r** option and the **-g** option. The **-r** value is the application registry you are defining. The **-g** option is the preexisting system registry.

-i identifier

The *identifier* is a unique identifier name.

Example:

John Day

-i otherldentifier

The *otherIdentifier* specifies a non-unique identifier name.

Example:

John

Note: You can specify this option multiple times to assign multiple non-unique identifiers.

-k URI

The *URI* specifies the Universal Resource Identifier (URI) for the registry (if one exists).

-n description

The *description* specifies any text (that you provide) to associate with the domain, registry, identifier, or association.

Note: You can define a user description only for target associations.

-o information

The *information* specifies additional information to associate with an identifier or association.

Note: You can define user information only for target associations. You can specify this option multiple times to assign multiple pieces of information.

-q accessUser

The *accessUser* specifies the user distinguished name (DN) or the Kerberos identity with EIM access, depending on the *accessUserType* specified.

-r registryName

The *registryName* specifies the name of a registry. When you add a new registry, eimadmin considers the registry a system registry unless you also specify the **-g** option. If you specify the **-g** option, eimadmin considers the registry an application registry.

-t associationType

The associationType specifies the relationship between an identifier and a registry. It must be one of the following:

The eimadmin utility

	ADMIN Indicates associating a user ID with an identifier for administrative purposes. SOURCE Indicates that the user ID is the source (or from) of a lookup operation. TARGET Indicates that the user ID is the target (or to) of a lookup operation.
1	Note: You can specify this option multiple times to define multiple relationships.
 	-u registryUser The registryUser specifies the user ID of the user defined in the registry.
I	 -x registryAlias The registryAlias specifies another name for a registry.
 	See "Working with registry aliases" on page 42 for information about working with aliases. You can specify this option multiple times to assign multiple aliases.
	-y registryType The registryType specifies the type of registry. Predefined types that eimadmin recognizes include the following: • RACF • OS400 • KERBEROS (for case ignore) • KERBEROSX (for case exact) • AIX • NDS • LDAP • PD (Policy Director)
!	WIN2K You can also create your own types by concatenating a unique OID
 	with one of the following two normalization methods:-caselgnore-caseExact
1	(See "EIM registry definition" on page 10 for more information.)
	 -z registryAliasType The registryAliasType specifies the type for a registry alias. You can invent your own value or use one of the following suggested values:

ı

| | |

. | |

1

Note: For a set of command line options or single input data record, the eimadmin utility recognizes only the first specification of *registryAliasType*. However, the eimadmin utility does recognize multiple registry aliases and associates all of them with the single *registryAliasType*.

Connection values

The connection information needed by the utility includes the EIM domain (-d) and its controlling server (-h), the identity (-b,-w; or -K,-P,-N) with which to authenticate (bind) to the server, and the authentication method (-S).

For object types other than domain (-D), specifying the domain, server and bind identity is optional. If not specified, the information is retrieved from a RACF profile. See "Storing LDAP binding information in a profile" on page 48 for more information.

Rule: If any of the connect information is specified, the full set of values required for the connect type must be specified. Omitting one or more values (but not all) results in an error. Table 22 shows the required and optional values for each connect and host type when specified with the eimadmin command:

Table 22. Required connection values

Connection type	Host type secure(1daps://) / non-secure(1dap://)	Required values	Optional values
SIMPLE or	secure	-d, -h, -b, -w, -K, -P	-N
CRAM-MD5	non-secure	-d, -h, -b, -w	
EXTERNAL	secure	-d, -h, -K, -P, -S	-N
	non-secure	unsupported	unsupported
GSSAPI	secure	-d, -h, -K, -P, -S	-N
	non-secure	-d, -h, -S	

Tips:

- Exceptions:
 - The domain option (-d) is not required for domain functions if the value is specified through an input file.
 - An SSL key database file password or stash file (-P) is not required when -K specifies a RACF key ring.
- The utility prompts for the simple bind password if required and -w is not specified on the command line, and prompts for the SSL key database file password if required and -P is not specified on the command line.

-S connectType

The *connectType* is the method of authentication to the LDAP server. It must be one of the following values:

- SIMPLE (bind DN and password)
- CRAM-MD5 (bind DN and protected password)
- EXTERNAL (digital certificate)
- GSSAPI (Kerberos)

If not specified, the connect type defaults to SIMPLE.

For connect type GSSAPI, the default Kerberos credential is used. This credential must be established using a service such as **kinit** prior to

The eimadmin utility

running eimadmin. For **kinit** and related information, refer to *z/OS* Integrated Security Services Network Authentication Service Administration. -d domainDN The domainDN is the full distinguished name (DN) of the EIM domain. It begins with 'ibm-eimDomainName='. It further consists of: • domainName — The name of the EIM domain you are creating, for example: MyDomain • parent distinguished name — The distinguished name for the entry immediately above the given entry in the directory information tree hierarchy, for example, "o=ibm,c=us". **Example:** ibm-eimDomainName=MyDomain,o=ibm,c=us -h IdapHost The *IdapHost* is the URL and port for the LDAP server controlling the EIM data. The format is: **Example:** ldap://some.ldap.host:389 ldaps://secure.ldap.host:636 -b bindDN The bindDN is the distinguished name to use for the simple bind to LDAP. The format is: **Examples:** cn=Johns Admin or cn=Johns Admin,o=ibm,c=us -w bindPassword The bindPassword is the password associated with the bind DN (for the LDAP bind). -K kevFile The keyFile is the name of the SSL key database file, including the full path name. If the file cannot be found, it is assumed to be the name of a RACF key ring which contains authentication certificates. This value is required for SSL communications with a secure LDAP host (prefixed 1daps://). **Example:** /u/eimuser/ldap.kdb -P kevFilePassword The keyFilePassword is the password required to access the encrypted information in the key database file. Alternatively, you can specify an SSL password stash file for this option by prefixing the stash file name with file://. Example: secret

file:///u/eimuser/ldapclient.sth

Note: The eimadmin utility prompts for a key file password if you specify the name of a key database file for -K but not the -P option on the command line.

-N certificateLabel

The *certificateLabel* identifies which certificate to use from the key database file or RACF key ring. If this option is not specified, the certificate marked as the default in the file or ring is used.

Example:

eimcert

Authorization

ı

The LDAP administrator has the authority to use the eimadmin utility and access to all the functions it provides. EIM administrators can use the utility as long as:

- They have a bind distinguished name and password defined at the LDAP server containing the EIM domain
- Their bind distinguished name has one of the EIM authorities:
 - EIM administrator
 - EIM registries administrator
 - EIM registry X administrator
 - EIM identifiers administrator

See "Authorities" on page 17 for details about the specific tasks each administrator can perform.

Messages

Eimadmin issues a message to prompt for a password or to indicate an error. Do not expect to receive a message for successful completion unless you use an input file. When processing records in an input file, eimadmin issues an informational message for the start, stop, and a progress message for every 50 records.

Note: Eimadmin returns one or more data lines for list (-I) requests unless it finds no matching EIM entries or the bind identity is not authorized to that data.

For eimadmin error messages, see Chapter 7, "Messages," specifically page 71 to page 73.

Error codes

The eimadmin utility returns one of the following exit codes upon completion:

Table 23. Eimadmin utility exit codes

Exit code	Meaning
0	No errors encountered.
4	One or more errors encountered but, if you specified an input file, all records were processed
8	A severe error occurred that caused processing to stop before reaching the end of an input file, if specified.

Examples for listing various objects without an input file

· List a single domain by entering a command such as the following:

```
eimadmin -1D -h ldap://my.server -b "cn=EIM admin,o=My Company, c=US" -d "ibm-eimDomainName=My Employees,o=My Company, c=US"
```

This produces output such as the following:

```
domain name: My Employees
  domain DN: ibm-eimDomainName=My Employees,o=My Company, c=US
description: employees in my company
```

· List a single registry by entering a command such as the following:

```
eimadmin -1R -r MyRegistry
```

This produces output such as the following:

```
registry: MyRegistry
registry kind: APPLICATION
registry parent: MySystemRegistry
registry type: RACF
description: my racf registry
URI: ldap://some.big.host:389/profileType=User,cn=RACFA,o=My Company, c=US
registry alias: TCPGROUP
registry alias type: DNSHostName
```

List identifiers by entering a command such as the following:

```
eimadmin - 1I - i "J.C. Smith"
```

This produces output such as the following:

```
unique identifier: J.C.Smith
other identifier: J.C.Smith
other identifier: Joseph
other identifier: Joe
description: 004321
information: D01
information: 1990-04-11
```

List target associations by entering a command such as the following:

```
eimadmin -1A -i "J.C.Smith" -t target
```

This produces output such as the following:

```
unique identifier: J.C.Smith
registry: MyRegistry
registry type: RACF
association: target
registry user: SMITH
description: TSO
information: 1989-08-01
information: ADMIN1
```

List accesses by entering a command such as the following:

```
eimadmin -1C -c admin
```

This produces output such as the following:

```
access user: cn=JoeUser,o=My Company, c=us access user: cn=admin1,o=My Company, c=us access user: cn=admin2,o=My Company, c=us
```

Using an input file

I

You can use the **eimadmin** command to add objects and associated attribute values to an EIM domain by specifying command-line options or specifying an input file name.

Tip: The advantage of using a file to add information such as associated attributes to an EIM domain is that you can input any number of entities of the same type with a single call to eimadmin. For example, you might want define a large number of identities that correspond to users in a platform-specific database such as RACF.

You can create your input file manually or export it from a database. For example, you can use IRRDBU00 to extract records from the RACF database.

Tip: To pass the input file to eimadmin, use UNIX standard input (*stdin*).

The eimadmin utility interprets the data in the input file according to the command line options you specify on an eimadmin command. For instance, if you use the -aI option combination, this directs eimadmin to look for identifier information within the file and add it to the EIM domain.

Input file requirements

The eimadmin requirements for the input file and its records include the following:

- The file must be sequential.
- By convention, each file line consists of a single record. (Only one record is allowed per file line. Records cannot span lines.)
- · Records have a maximum length of 10,000 characters.
- Records contain column-delimited fields. (The label line defines these fields. See "The label line" on page 90 for more information.) The fields of each record contain character values representing a single object and optional associated attributes.

Tip: If you are using an input file to add identifiers, each record should contain a value that can serve as a unique EIM identifier for the user. IBM recommends that you sort the records by the field that is unique. This unique identifier might be an employee name or number, but it is unlikely to be the user ID for a registry. The identifier chosen must be unique within the EIM domain because associated user IDs cannot be unique across multiple registries.

If you have previously populated your EIM domain with unique identifiers, the unique identifiers for which you are adding associations or attributes in your input records should match these unique identifiers.

After you sort the records by the unique identifier fields, check the results to verify that non-blank values appear in this field for each record and that the values are not duplicated (unless this is intentional). The eimadmin utility generates an error each time it tries to add an object that has been previously defined.

Input file contents

The file can include:

Comments; to include a comment line, use "#" as the first non-blank character in the line.

Note: The eimadmin utility ignores blank lines and comment lines.

- Upper and lower case (The eimadmin utility preserves lettercase.)
- Blanks (Whitespace is any combination of blanks, tabs, and other 'invisible' control characters.

Note: Avoid using whitespace characters other than blanks because the eimadmin utility does not consider them when it performs positional parsing. The eimadmin utility truncates leading and trailing whitespace within fields when it is parsing input values. The eimadmin utility does not process anything in a field that contains all whitespace.)

Table 24. Hexadecimal character values for invisible control characters

EBCIDIC Hexadecimal value	Description
05	HT — tab
0B	VT — vertical tab
0C	FF — form feed
0D	CR — carriage return

The label line

The first non-blank, non-comment line in the input file must be the label line. This consists of one or more labels that identify starting and ending positions for column-delimited fields in subsequent lines. For details about names of labels, see Table 25 on page 91.

Example:

Suppose you want to input employee records of last name, first name, and employee number.

Your data might look like the information in the following grid. (The top line of the grid is not part of the data and is there simply to show column numbers):

	l 2	3	4	5	6	7	8	9	10	11	12	13	14	15	16	17	18	19	20	21	22	23	24	25	26	27	28	29	30
(0	0	1		1	0	0	0		В	I	а	С	k	s	t	0	n	е		Α	u	g	u	s	t	i	n	е
(0	0	2		1	7	3	4		В	r	а	d	у							В	а	r	b	а	r	а		
(0	0	3		1	1	2	4		L	I	0	у	d							С	а	r	0	I				
(0	0	4		1	7	4	5		М	а	r	t	i	n	s	0	n			D	е	b	b	i	е			

(The record is 30 characters long. The first four slots are a four-digit sequence number followed by a blank. The employee numbers start in column 6 and end in column 10. The last names start in column 11 and end in column 20. The first names start in column 22 and end in column 30.)

Your label line would look like the following:

1	2	3	4	5	6	7	8	9	10	11	12	13	14	15	16	17	18	19	20	21	22	23	24	25	26	27	28	29	30
					Ι	U		;		U	N								;		I	N							;

The labels in the preceding label line are:

- "IU" represents a unique identifier (employee number)
- "UN" represents the registry user name (last name)

"IN" represents a non-unique identifier (first name)

These labels mark the starting positions of the fields for employee number, last name, and first name. The semicolons mark the ending positions for these fields. See "Example for adding a list of identifiers to an EIM domain" on page 92 for a more complex example.

Now that you have seen an example of a few of the labels, it is time to look at a comprehensive list of the labels. The following table summarizes the labels associated with object types and command line options associated with these labels.

Table 25. Summary of associated labels

Object Types	Associated Labels	Command Line Options	Descriptions
Domain	DN	-d	Domain distinguished name
	DD	-n	Domain description
Registry	RN	-r	Registry name
	RT	-у	Registry type
	RP	-g	Parent system registry
	RU	-k	Universal resource identifier
	RD	-n	Registry description
	RA	-x	Registry alias (multi-value)
	RZ	-z	Registry alias type
Identifier	IU	-i	Unique identifier
	IN	-j	Non-unique identifier (multi-value)
	ID	-n	Identifier description
	II	-0	Identifier information (multi-value)
Association	IU	-i	Unique identifier
	RN	-r	Registry name
	UN	-u	Registry user name
	UT	-t	Association type (multi-value)
	UD	-n	User description
	UI	-0	User information (multi-value)
Access authority	СТ	-c	Access authority type
	CU	-q	Access user distinguished name
	CS	-f	Access user type
	RN	-r	Registry name

Rules: Here are the rules for creating a label line:

- Indicate the start of each field by putting a label (from column two of Table 25) in the starting column position. Indicate the end of each field by putting a semicolon in the ending column position.
- Separate labels and semicolons with zero or more blanks. (Do not use other
 white-space characters, such as tabs, because eimadmin interprets them as
 single blank characters, so a record that visually appears to have correct column
 positioning might be incorrect for processing.)

Processing differences between command-line options and input

If you specify information both as command-line options and with an input file, command-line values have priority over input file values. As previously discussed, a single-value option can have only one value. If you specify more than one value, eimadmin processes only the first value. A multi-value option can have more than one value. If you specify more than one value, eimadmin processes all of these

If you specify information for a single-value option both within a command and in an input file, eimadmin processes the information on the command rather than that in the file. (This is assuming the value is relevant to the object type and action combination that you specify.)

Note: However, if you specify information for a multi-value option both in a command and in a file, eimadmin processes all the values, processing those in the command first. The eimadmin utility ignores command line options or input file labels that are not appropriate for the object type and action combination that you specify.

The output file

The eimadmin utility generates messages to *stdout* to indicate the following:

- · The eimadmin utility version the date and start time, and command options and parameters (as shown in the following example line. See Step 3 on page 93 for the full example)
 - ITY4020 eimadmin (v1) started Mon May 20 10:50:58 2002 with options eimadmin -II
- · If called to list objects or attributes, the requested information retrieved from the EIM domain
- · Whether processing ended normally or stopped due to error
- A summary of processed records (successful and unsuccessful)

The error file

If any errors occur during processing, the eimadmin utility generates error messages to stderr. Failing records are echoed to the output in their entirety. You can correct the failing records and rerun them through the utility. See page Chapter 10, "EIM header file and example," on page 271 for a sample error file.

Example for adding a list of identifiers to an EIM domain

1. Create a file named 'employees.txt' containing identity information in a format similar to the following:

# Sai #	mple eir	nadmin input	file											
#	User i	d Birth	Type	Create	d		First		Nickname	Full	Dept		Hire	Emp1
#		date		by			name			name			date	num
#	UN	:UI:	UD	;UI			IN		IN	:IU	. 11	•	II ;	ID ·
021P	SMITH	1959-08-01		ADMIN1	, NO	NO	Joseph	•	Joe	•	•	•	1990-04-11	
	JONES	1968-05-03		ADMIN1	NO	NO	Robert		Bob	R.Z.Jones	DEPTD01		1988-02-16	
023F	JONES2	1965-10-15	BATCH	ADMIN4	NO	NO	Robert			R.Z.Jones	DEPTD01	14:12:20	1988-02-16	001234

The eimadmin utility

```
1990-04-11 004321
024P SMITH
            1973-11-26
                              ADMIN3 NO NO Joseph
                                                       Joe
                                                                J.Smith
025F BROWN
            1970-04-11 TSO
                              ADMIN3 NO NO
                                              Charles Chuck
                                                                           DEPTD01 09:47:57 1995-01-10 003210
# The following entry was added manually 11/08/01 by ADMINX
026P
                              ADMINX
                                              James
                                                                J.Z.Clark
                                                                               D03
                                                                                             2001-12-22 000012
                                                       Jim
```

Notes:

- 1. The exported database can contain information that the eimadmin utility does not use. The two columns with "NO" and the column with times between the two II values are such information.
- 2. There can be only one UN (registry user name), UD (user description), IU (unique identifier), and ID (identifier description).
- 3. There can be multiple values for UI, IN, and II (user information, non-unique identifier, and identifier information, respectively).
- 2. Add the identifiers by using the following **eimadmin** command:

```
eimadmin
-aI
-h ldap://my.server
-b "cn=EIM admin,o=My Company, c=US"
-d "ibm-eimDomainName=My Employees,o=My Company, c=US" < employees.txt
> addemployees.out 2> addemployees.err
```

Note: Since the -w flag was omitted, the issuer of the **eimadmin** command is prompted for the password.

If the unique identifiers were not previously defined, the output file is the following:

```
ITY4020 eimadmin (v1) started Mon May 20 10:50:58 2002 eimadmin
-aI
-h ldap://my.server
-b "cn=EIM admin,o=My Company, c=US"
-d "ibm-eimDomainName=My Employees,o=My Company, c=US"
ITY4022 6 records processed -- 4 successful; 2 failed.
ITY4021 Processing ended normally.
```

The error file addemployees.err contains the following:

ITY4030 Service eimAddIdentifier() returned error 117 -- ITY0019 EIM identifier already exists by this name. ITY4028 Error occurred while processing input line 9.

```
023F JONES2 1985-10-15 BATCH ADMIN4 NO NO Robert R.Z.Jones DEPTD01 14:12:20 1988-02-16 001234 ITY4012 Unique identifier not specified.
ITY4028 Error occurred while processing input line 11.
```

025F BROWN 1990-04-11 TSO ADMIN3 NO NO Charles Chuck DEPTD01 09:47:57 1995-01-10 003210

3. List the identifiers using the same input file by entering the following command:

```
eimadmin
-lI
-h ldap://my.server
-b "cn=EIM admin,o=My Company, c=US"
-d "ibm-eimDomainName=My Employees,o=My Company, c=US" < employees.txt
> listids.out 2> listids.err
```

The file listids.out contains output such as the following:

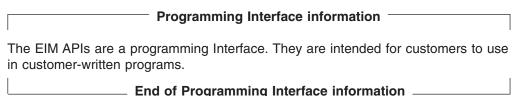
```
ITY4020 eimadmin (v1) started 2001/10/30 at 15:09:00 with options eimadmin -lI -hldap://my.server -b "cn=EIM admin,o=My Company, c=US" -d "ibm-eimDomainName=My Employees,o=My Company, c=US" unique identifier: J.C.Smith other identifier: J.C.Smith other identifier: Joseph other identifier: Joe
```

While a unique identifier is required for the add action, the eimadmin list action accepts a non-unique identifier when a unique identifier is not provided. The utility searches for entries with the non-unique identifier 'Charles', the first non-unique identifier that appears in the data line. No list output is returned for this line because no matches are found in the domain.

Notes:

- 1. Notice that the entry for 'R.Z.Jones' is duplicated in the list output. This occurs because there are two data lines with the same unique identifier. The utility processes each line separately, in order of appearence, without recognizing similarities between them.
- 2. Also notice within each identifier entry that a non-unique value ("other identifier") duplicates the unique identifier value. This is the manner in which the information is stored in LDAP. Do not attempt to remove the duplicate value.

Chapter 9. EIM APIs



This chapter provides information about EIM APIs, which are in alphabetical order. Before the APIs themselves, two preliminary sections identify the authority to use the APIs and describe the EIM return code parameter, EimRC.

Authority to use APIs

To use most of the APIs, you must meet one of the following:

- · Be an LDAP administrator
- · Belong to an EIM-defined LDAP access control group

Different access groups can update or view different portions of the EIM domain and, therefore, have the authority to use different APIs.

For information on access authories, refer to "Authorities" on page 17. The following APIs do not require the user to have an EIM authority:

- eimSetConfiguration
- · eimRetrieveConfiguration
- eimCreateHandle
- · eimDestroyHandle
- eimSetAttribute
- · eimGetAttribute
- eimConnect
- eimConnectToMaster

EimRC -- EIM return code parameter

All EIM APIs return an errno. If the EimRC parameter is not NULL, this EIM return code structure contains additional information about the error that was returned. You can use this to get a text description of the error.

The layout for EimRC follows:

```
typedef struct EimRC {
     unsigned int memoryProvidedByCaller;
                                              /* Input: Size of the entire RC
                                               structure. This is filled in by
                                               the caller. This is used to tell
                                               the API how much space was provided
                                               for substitution text
     unsigned int memoryRequiredToReturnData; /* Output: Filled in by API
                                               to tell caller how much data could
                                               have been returned. Caller can then
                                               determine if the caller provided
                                               enough space (i.e. if the entire
                                               substitution string was able to be
                                               copied to this structure.
     int returnCode;
                                               /* Same as the errno returned as the
                                               rc for the API
```

© Copyright IBM Corp. 2004

EimRC -- EIM return code parameter

Field descriptions

```
memoryProvidedByCaller
```

(Input)

The number of bytes the calling application provides for the error code. The number of bytes provided must be at least 48.

```
memoryRequiredToReturnData
```

(Output)

The length of the error informational message, in bytes, that is necessary for the API to return. If this is 0, no error was detected and none of the fields that follow this field in the structure are changed.

```
returnCode
```

(Output)

The errno returned for this API. This is the same as the return value for each API.

```
messageCatalogSetNbr
```

(Output)

The message set number for the EIM catalog. You can use this with the messageCatalogID to get the error message text.

```
messageCatalogMessageID
```

(Output)

The message ID number for the EIM catalog. You can use this with the messageCatalogSetNbr to get the error message text.

IdapError

(Output)

An error code returned by an LDAP client API. The interpretation of the error code is in the substitution text.

sslError

(Output)

An error code returned by an LDAP client API. If not zero, this value will be displayed in the substitution text as the SSL reason code. Refer to the Idapssl.h header file in the LDAP Client API document for further information.

reserved

(Output)

Reserved for future use.

substitutionTextLength

(Output)

EimRC -- EIM return code parameter

This field is set if any substitution text is returned. If there is no substitution text, this field is zero.

substitutionText(Output)

Message substitution text.

eimAddAccess

Purpose

Adds the user to an EIM access group identified by the access type.

Format

Parameters

eim

(Input) The EIM handle that a previous call to eimCreateHandle returns. A valid connection is required.

accessUser

(Input) A structure that contains the name of the user requiring access. The user name can be:

- · A distinguished name
- · A Kerberos Principal

EIM_ACCESS_DN

Indicates a distinguished name defined in an LDAP directory that you can use to bind to the EIM domain.

EIM ACCESS LOCAL USER

(z/OS does not support this. Use

EIM_ACCESS_DN instead.) It indicates a local user name on the system where the API runs. The local user name is converted to the appropriate access ID for this system.

EIM_ACCESS_KERBEROS

Indicates a Kerberos identity, which is converted to the appropriate access ID. For example, petejones@therealm is converted to ibm-kn=petejones@threalm.

The EimAccessUser structure layout follows:

```
enum EimAccessUserType {
        EIM_ACCESS_DN,
        EIM_ACCESS_LOCAL_USER
    };
typedef struct EimAccessUser
{
    union {
        char *dn;
        char *kerberosPrincipal;
        char *localUser;
    }user;
    enum EimAccessUserType userType;
}EimAccessUser;
```

accessType

(Input) The type of access to add. Valid values are:

EIM_ACCESS_ADMIN (0) Administrative authority to the entire EIM

domain.

EIM ACCESS REG ADMIN (1)

Administrative authority to all registries in the EIM domain.

EIM_ACCESS_REGISTRY (2) Administrative authority to the registry specified in the registryName parameter.

EIM_ACCESS_IDENTIFIER_ADMIN (3)

Administrative authority to all of the identifiers in the EIM domain.

EIM ACCESS MAPPING LOOKUP (4)

Authority to perform mapping lookup operations.

registryName

(Input) The name of the registry for which to add access. Registry names are case-independent (meaning, not case-sensitive). This parameter is used only if accessType is EIM ACCESS REGISTRY. If accessType is anything other than EIM ACCESS REGISTRY, this parameter must be NULL.

The following special characters are not allowed in registry names:

, = + < > # ; \ *

eimrc

(Input/Output) The structure in which to return error code information. If the return value is not 0, EIM sets eimrc with additional information. This parameter can be NULL. For the format of the structure, see "EimRC -- EIM return code parameter" on page 95.

Related Information

See also the following:

- "eimListAccess" on page 196
- "eimListUserAccess" on page 239
- · "eimQueryAccess" on page 246
- · "eimRemoveAccess" on page 250

Authorization

EIM data

EIM access groups control access to EIM data. LDAP administrators also have access to EIM data. The access groups whose members have authority to the EIM data for this API follow:

EIM administrator

z/OS authorization

The caller of the API must be APF-authorized.

Return Values

The following table lists the return values from the API. Following each return value is the list of possible values for the messageCatalogMessageID field in the eimrc parameter for that value.

eimAddAccess

Decrease was successful. EACCES Access denied. Not enough permissions to access data. EIMERR_ACCESS (1) Insufficient access to EIM data. EIMERR_ZOS_NO_APF_AUTH (6001) Job Step TCB is not APF-authorized EBADDATA eimrc is not valid. EBUSY Unable to allocate internal system object. EIMERR_NOLOCK (26) (z/OS does not return this value.) Unable to allocate internal system object. ECONVERT Data conversion error. EIMERR_DATA_CONVERSION (13) (z/OS does not return this value.) Error occurred whe converting data between code pages. EINVAL Input parameter was not valid. EIMERR_ACCESS_TYPE_INVAL (2) Access type is not valid. EIMERR_ACCESS_USERTYPE_INVAL (3) Access user type is not valid. EIMERR_HANDLE_INVAL (17) EimHandle is not valid. EIMERR_PARM_REQ (34) Missing required parameter. Please check the API documentation. EIMERR_PTR_INVAL (35) (z/OS does not return this value.) Pointer parameter in not valid. EIMERR_PTR_INVAL (55)
EIMERR_ACCESS (1) Insufficient access to EIM data. EIMERR_ZOS_NO_APF_AUTH (6001) Job Step TCB is not APF-authorized EBADDATA eimrc is not valid. EBUSY Unable to allocate internal system object. EIMERR_NOLOCK (26) (z/OS does not return this value.) Unable to allocate internal system object. ECONVERT Data conversion error. EIMERR_DATA_CONVERSION (13) (z/OS does not return this value.) Error occurred whe converting data between code pages. EINVAL Input parameter was not valid. EIMERR_ACCESS_TYPE_INVAL (2) Access type is not valid. EIMERR_ACCESS_USERTYPE_INVAL (3) Access user type is not valid. EIMERR_HANDLE_INVAL (17) EimHandle is not valid. EIMERR_PARM_REQ (34) Missing required parameter. Please check the API documentation. EIMERR_PTR_INVAL (35) (z/OS does not return this value.) Pointer parameter in not valid.
EIMERR_ZOS_NO_APF_AUTH (6001) Job Step TCB is not APF-authorized EBADDATA eimrc is not valid. EBUSY Unable to allocate internal system object. EIMERR_NOLOCK (26) (z/OS does not return this value.) Unable to allocate internal system object. ECONVERT Data conversion error. EIMERR_DATA_CONVERSION (13) (z/OS does not return this value.) Error occurred whe converting data between code pages. EINVAL Input parameter was not valid. EIMERR_ACCESS_TYPE_INVAL (2) Access type is not valid. EIMERR_ACCESS_USERTYPE_INVAL (3) Access user type is not valid. EIMERR_HANDLE_INVAL (17) EimHandle is not valid. EIMERR_PARM_REQ (34) Missing required parameter. Please check the API documentation. EIMERR_PTR_INVAL (35) (z/OS does not return this value.) Pointer parameter in not valid.
EBADDATA eimrc is not valid. EBUSY Unable to allocate internal system object. EIMERR_NOLOCK (26) (z/OS does not return this value.) Unable to allocate internal system object. ECONVERT Data conversion error. EIMERR_DATA_CONVERSION (13) (z/OS does not return this value.) Error occurred whe converting data between code pages. EINVAL Input parameter was not valid. EIMERR_ACCESS_TYPE_INVAL (2) Access type is not valid. EIMERR_ACCESS_USERTYPE_INVAL (3) Access user type is not valid. EIMERR_HANDLE_INVAL (17) EimHandle is not valid. EIMERR_PARM_REQ (34) Missing required parameter. Please check the API documentation. EIMERR_PTR_INVAL (35) (z/OS does not return this value.) Pointer parameter in not valid.
EBADDATA eimrc is not valid. EBUSY Unable to allocate internal system object. EIMERR_NOLOCK (26) (z/OS does not return this value.) Unable to allocate internal system object. ECONVERT Data conversion error. EIMERR_DATA_CONVERSION (13) (z/OS does not return this value.) Error occurred whe converting data between code pages. EINVAL Input parameter was not valid. EIMERR_ACCESS_TYPE_INVAL (2) Access type is not valid. EIMERR_ACCESS_USERTYPE_INVAL (3) Access user type is not valid. EIMERR_HANDLE_INVAL (17) EimHandle is not valid. EIMERR_PARM_REQ (34) Missing required parameter. Please check the API documentation. EIMERR_PTR_INVAL (35) (z/OS does not return this value.) Pointer parameter in not valid.
EIMERR_NOLOCK (26) (z/OS does not return this value.) Unable to allocate internal system object. ECONVERT Data conversion error. EIMERR_DATA_CONVERSION (13) (z/OS does not return this value.) Error occurred whe converting data between code pages. EINVAL Input parameter was not valid. EIMERR_ACCESS_TYPE_INVAL (2) Access type is not valid. EIMERR_ACCESS_USERTYPE_INVAL (3) Access user type is not valid. EIMERR_HANDLE_INVAL (17) EIMHandle is not valid. EIMERR_PARM_REQ (34) Missing required parameter. Please check the API documentation. EIMERR_PTR_INVAL (35) (z/OS does not return this value.) Pointer parameter in not valid.
ECONVERT Data conversion error. EIMERR_DATA_CONVERSION (13) (z/OS does not return this value.) Error occurred whe converting data between code pages. EINVAL Input parameter was not valid. EIMERR_ACCESS_TYPE_INVAL (2) Access type is not valid. EIMERR_ACCESS_USERTYPE_INVAL (3) Access user type is not valid. EIMERR_HANDLE_INVAL (17) EIMERR_PARM_REQ (34) Missing required parameter. Please check the API documentation. EIMERR_PTR_INVAL (35) (z/OS does not return this value.) Pointer parameter in not valid.
EIMERR_DATA_CONVERSION (13) (z/OS does not return this value.) Error occurred whe converting data between code pages. EINVAL Input parameter was not valid. EIMERR_ACCESS_TYPE_INVAL (2) Access type is not valid. EIMERR_ACCESS_USERTYPE_INVAL (3) Access user type is not valid. EIMERR_HANDLE_INVAL (17) EimHandle is not valid. EIMERR_PARM_REQ (34) Missing required parameter. Please check the API documentation. EIMERR_PTR_INVAL (35) (z/OS does not return this value.) Pointer parameter in not valid.
(z/OS does not return this value.) Error occurred whe converting data between code pages. EINVAL Input parameter was not valid. EIMERR_ACCESS_TYPE_INVAL (2) Access type is not valid. EIMERR_ACCESS_USERTYPE_INVAL (3) Access user type is not valid. EIMERR_HANDLE_INVAL (17) EimHandle is not valid. EIMERR_PARM_REQ (34) Missing required parameter. Please check the API documentation. EIMERR_PTR_INVAL (35) (z/OS does not return this value.) Pointer parameter in not valid.
converting data between code pages. EINVAL Input parameter was not valid. EIMERR_ACCESS_TYPE_INVAL (2)
EIMERR_ACCESS_TYPE_INVAL (2)
Access type is not valid. EIMERR_ACCESS_USERTYPE_INVAL (3)
Access user type is not valid. EIMERR_HANDLE_INVAL (17) EimHandle is not valid. EIMERR_PARM_REQ (34) Missing required parameter. Please check the API documentation. EIMERR_PTR_INVAL (35) (z/OS does not return this value.) Pointer parameter i not valid.
EIMERR_PARM_REQ (34) Missing required parameter. Please check the API documentation. EIMERR_PTR_INVAL (35) (z/OS does not return this value.) Pointer parameter i not valid.
documentation. EIMERR_PTR_INVAL (35) (z/OS does not return this value.) Pointer parameter i not valid.
not valid.
FIMERR REG MUST BE NULL (55)
Registry name must be NULL when access type is no EIM_ACCESS_REGISTRY.
ENOMEM Unable to allocate required space.
EIMERR_NOMEM (27) No memory available. Unable to allocate required space.
ENOTCONN LDAP connection has not been made.
EIMERR_NOT_CONN (31) Not connected to LDAP. Use the eimConnect API and try the request again.
EROFS LDAP connection is for read-only. Need to connect to master.
EIMERR_READ_ONLY (36) LDAP connection is for read-only. Use eimConnectToMaster to get a write connection.
EUNKNOWN Unexpected exception.
EIMERR_LDAP_ERR (23) Unexpected LDAP error. %s
EIMERR_UNKNOWN (44) Unknown error or unknown system state.

Example

The following illustrates adding the distinguished name of a user to the EIM Administrator access group.

#include <eim.h>

eimAddAccess

```
int
                  rc;
                  eimerr[200];
char
EimRC
                * err;
EimHandle handle;
EimAccessUser user;
/* Set up error structure.
memset(eimerr,0x00,200);
err = (EimRC *)eimerr;
err->memoryProvidedByCaller = 200;
/* Set up access user information
user.userType = EIM_ACCESS_DN;
user.user.dn="cn=pete,o=ibm,c=us";
                                                        */
/* Add access for this user.
                                                        */
rc = eimAddAccess(&handle,
                       &user,
EIM_ACCESS_ADMIN,
                        NULL,
                        err);
```

eimAddApplicationRegistry

Purpose

Adds an application registry to the EIM domain. An application registry contains a subset of a system registry's user IDs.

Format

```
#include <eim.h>
int eimAddApplicationRegistry(EimHandle
                                           * eim,
                                            * registryName,
                             char
                                            * registryType,
                             char
                                           * description,
                                            * systemRegistryName,
                             char
```

EimRC

Parameters

eim

(Input) The EIM handle that a previous call to eimCreateHandle returns. A valid connection is required.

* eimrc)

registryName

(Input) The name for this application registry. This name cannot have a NULL value and must be unique within the EIM domain. The uniqueness of the registry name is for the domain and not for the system registry that the application registry belongs to. Registry names are case-independent (meaning, not case-sensitive).

The following special characters are not allowed in registry names.

```
, = + < > # ; \ *
```

registryType

(Input) A string form of an OID that represents the registry type and a user name normalization method. The normalization method is necessary because some registries are case-independent, and others are case-dependent. EIM uses this information to make sure the appropriate search occurs. When a registry is case-independent, registry user names are converted to uppercase. See 84 for a list of predefined types and also look at the eim.h sample (see "eim.h" on page 271). Users can define their own registry types. See "EIM" registry definition" on page 10 for details.

description

(Input) The description for this new application registry. This parameter can be NULL.

systemRegistryName

(Input) The name of the system registry of which this application registry is a subset. This parameter can be NULL.

The following special characters are not allowed in registry names.

```
, = + < > # ; \ *
```

eimrc

(Input/Output) The structure in which to return error code information. If the return value is not 0, EIM sets eimrc with additional information. This parameter can be NULL. For the format of the structure, see "EimRC -- EIM return code parameter" on page 95.

Related Information

See also the following:

- "eimAddSystemRegistry" on page 115
- "eimChangeRegistry" on page 128
- "eimListRegistries" on page 221
- "eimRemoveRegistry" on page 262

Authorization

EIM data

EIM access groups control access to EIM data. LDAP administrators also have access to EIM data. The access groups whose members have authority to the EIM data for this API follow:

• EIM administrator

z/OS authorization

The caller of the API must be APF-authorized.

Return Values

The following table lists the return values from the API. Following each return value is the list of possible values for the messageCatalogMessageID field in the eimrc parameter for that value.

Return Value	Meaning	
0	Request was successful.	
EACCES	Access denied. Not enough p	ermissions to access data.
	EIMERR_ACCESS (1)	Insufficient access to EIM data.
	EIMERR_ZOS_NO_APF_AU	TH (6001)
		Job Step TCB is not APF-authorized.
EBADDATA	eimrc is not valid.	
EBUSY	Unable to allocate internal sys	stem object.
	EIMERR_NOLOCK (26)	(z/OS does not return this value.) Unable to allocate internal system object.
ECONVERT	Data conversion error.	
	EIMERR_DATA_CONVERSION	ON (13)
		(z/OS does not return this value.) Error occurred when converting data between code pages.
EEXIST	EIM registry entry already exi	sts.
	EIMERR_REGISTRY_EXISTS	S (37)
		The registry entry already exists within the particular domain in question.

eimAddApplicationRegistry

Return Value	Meaning	
EINVAL	Input parameter was not valid.	
	EIMERR_HANDLE_INVAL (17)	EimHandle is not valid.
	EIMERR_CHAR_INVAL (21)	A restricted character was used in the object name. Check the API documentation for a list of restricted characters.
	EIMERR_PARM_REQ (34)	Missing required parameter. Please check the API documentation.
	EIMERR_PTR_INVAL (35)	(z/OS does not return this value.) Pointer parameter is not valid.
ENOENT	System registry not found.	
	EIMERR_NO_SYSREG (33)	System registry not found.
ENOMEM	Unable to allocate required space.	
	EIMERR_NOMEM (27)	No memory available. Unable to allocate required space.
ENOTCONN	LDAP connection has not been ma	ade.
	EIMERR_NOT_CONN (31)	Not connected to LDAP. Use either the eimConnect or eimConnectToMaster API and try the request again.
EROFS	LDAP connection is for read-only. I	Need to connect to master.
	EIMERR_READ_ONLY (36)	This LDAP connection has "read-only" access. A connection to the master LDAP server with read/write is required to complete the operation. Use the eimConnectToMaster API to get a write connection.
EUNKNOWN	Unexpected exception.	
	EIMERR_LDAP_ERR (23)	Unexpected LDAP error.
	EIMERR_UNKNOWN (44)	Unknown error or unknown system state.

Example

The following example illustrates creating a new EIM application registry:

#include <eim.h>

```
int
              rc;
char
             eimerr[200];
EimRC
            * err;
EimHandle
           handle;
/* Set up error structure.
                                           */
memset(eimerr,0x00,200);
err = (EimRC *)eimerr;
err->memoryProvidedByCaller = 200;
/* Add new application registry
rc = eimAddApplicationRegistry(&handle,
                               "MyAppRegistry",
                               EIM_REGTYPE_OS400,
                               "For App applications",
                               "MyRegistry",
```

eim Add Application Registry

err);

eimAddAssociation

Purpose

Associates a local identity in a specified user registry with an EIM identifier. EIM supports three kinds of associations:

- Source
- Target
- · Administrative.

(See page "EIM associations" on page 13 for more information about these kinds of associations.)

All EIM associations are between an EIM identifier and a local user identity. (An association is never directly between local user identities.) For an EIM identifier to be useful in mapping lookup operations, it must have at least one "source" or at least one "target" association.

Associated source identities are user identities that are primarily for authentication purposes. You can use an associated source identity as the source identity of a mapping lookup operation (that is, with eimGetTargetFromSource), but you cannot find an associated source identity by making it the target of a mapping lookup operation.

Associated target identities are user identities that are primarily used to secure existing data. You can find an associated target identity as the result of a mapping lookup operation, but you cannot use an associated target identity as the source identity for a mapping lookup operation.

Administrative associations are used to show that an identity is associated with an EIM identifier. You cannot use an administrative association as the source or target of a mapping lookup operation.

You can use a single user identity as both a target and a source. You do this by creating both a source and a target association for the local user identity with the appropriate EIM identifier. Although this API supports an association type of EIM_SOURCE_AND_TARGET, it actually creates two associations.

Format

```
#include <eim.h>
```

```
int eimAddAssociation(EimHandle
                                                    * eim,
                         enum EimAssociationType associationType,
                         {\tt EimIdentifierInfo} \qquad \qquad * \textit{idName},
                                                   * registryName,
                         char
                         char
                                                   * registryUserName,
                         EimRC
                                                    * eimrc)
```

Parameters

eim

(Input) The EIM handle that a previous call to eimCreateHandle returns. A valid connection is required.

```
associationType
```

(Input) The type of association to add. Valid values are:

EIM_TARGET (1)

Add a target association.

EIM_SOURCE (2)

Add a source association.

EIM SOURCE AND TARGET (3)

Add both a source association and a target association.

EIM_ADMIN (4)

Add an administrative association.

idName

(Input) A structure that contains the identifier name for this association. The layout of the EimIdentifierInfo structure follows:

```
enum EimIdType {
      EIM UNIQUE NAME,
      EIM ENTRY_UUID,
      EIM NAME
  };
  typedef struct EimIdentifierInfo
      union {
                     * uniqueName;
           char
           char
                     * entryUUID;
           char
                      * name:
      } id;
      enum EimIdType
                             idtype;
  } EimIdentifierInfo;
```

idtype

The idtype in the EimIdentifierInfo structure indicates which identifier name has been provided. EIM_UNIQUE_NAME finds at most one matching identifier. EIM_NAME results in an error if your EIM domain has more than one identifier containing the same name.

registryName

(Input) The registry name for the association. Registry names are case-independent (meaning, not case-sensitive).

The following special characters are not allowed in registry names:

```
, = + < > # ; \ *
```

registryUserName

(Input) The registry user name for the association. The API normalizes the retistry user name, according to the normalization method for the defined registry. The registry user name should begin with a non-blank character.

eimrc

(Input/Output) The structure in which to return error code information. If the return value is not 0, eimrc is set with additional information. This parameter can be NULL. For the format of the structure, see "EimRC -- EIM return code parameter" on page 95.

Related Information

See also the following:

- "eimGetAssociatedIdentifiers" on page 168
- "eimListAssociations" on page 201
- "eimRemoveAssociation" on page 254

Authorization

EIM data

EIM access groups control access to EIM data. LDAP administrators also have access to EIM data. The authority that the access group has to the EIM data depends on the type of association being added.

For administrative and source associations, the access groups whose members have authority to the EIM data for this API follow:

- EIM administrator
- · EIM identifiers administrator

For target associations, the access groups whose members have authority to the EIM data for this API follow:

- EIM administrator
- · EIM registries administrator
- EIM registry X administrator

z/OS authorization

The caller of the API must be APF-authorized.

Return Values

The following table lists the return values from the API. Following each return value is the list of possible values for the messageCatalogMessageID field in the eimrc parameter for that value.

Return Value	Meaning								
0	Request was successful.								
EACCES	Access denied. Not enough permis	ermissions to access data.							
	EIMERR_ACCESS (1)	Insufficient access to EIM data.							
	EIMERR_ZOS_NO_APF_AUTH (6	6001)							
		Job Step TCB is not APF-authorized.							
EBADDATA	eimrc is not valid.								
EBADNAME	Registry or identifier name is not v	alid or insufficient access to EIM data.							
	EIMERR_IDNAME_AMBIGUOUS	(20) More than one EIM identifier was found that matches the requested identifier name.							
	EIMERR_NOIDENTIFIER (25)	EIM identifier not found or insufficient access to EIM data.							
	EIMERR_NOREG (28)	EIM registry not found or insufficient access to EIM data.							
EBUSY	Unable to allocate internal system	object.							
	EIMERR_NOLOCK (26)	(z/OS does not return this value.) Unable to allocate internal system object.							
ECONVERT	Data conversion error.								
	EIMERR_DATA_CONVERSION (1	3) (z/OS does not return this value.) Error occurred when converting data between code pages.							

Return Value	Meaning	
EINVAL	Input parameter was not valid.	
	EIMERR_ASSOC_TYPE_INVAL (4)
		Association type is not valid.
	EIMERR_HANDLE_INVAL (17)	EimHandle is not valid.
	EIMERR_IDNAME_TYPE_INVAL	(52) The EimldType value is not valid.
	EIMERR_PARM_REQ (34)	Missing required parameter. Please check the API documentation.
	EIMERR_PTR_INVAL (35)	(z/OS does not return this value.) Pointer parameter is not valid.
EMVSERR	An MVS environment or internal e	rror has occurred.
	EIMERR_ZOS_DATA_CONVERS	ON (6013) Error occurred when converting data between code pages.
ENOMEM	Unable to allocate required space.	
	EIMERR_NOMEM (27)	No memory available. Unable to allocate required space.
ENOTCONN	LDAP connection has not been ma	ade.
	EIMERR_NOT_CONN (31)	Not connected to LDAP. Use the eimConnect API and try the request again.
EROFS	LDAP connection is for read-only.	Need to connect to master.
	EIMERR_READ_ONLY (36)	LDAP connection is for read-only. Use eimConnectToMaster to get a write connection.
EUNKNOWN	Unexpected exception.	
	EIMERR_LDAP_ERR (23)	Unexpected LDAP error.
	EIMERR_UNEXP_OBJ_VIOLATIO	ON (56) Unexpected object violation.
	EIMERR_UNKNOWN (44)	Unknown error or unknown system state.

Example

The following example illustrates adding an administrative, source, and target association for the same identifier:

#include <eim.h>

```
int
               rc;
               eimerr[200];
char
EimRC
             * err;
EimHandle
               handle;
EimIdentifierInfo x;
/* Set up error structure.
                                                 */
memset(eimerr,0x00,200);
err = (EimRC *)eimerr;
err->memoryProvidedByCaller = 200;
```

eimAddAssociation

```
/* Set up identifier information
                                             */
x.idtype = EIM_UNIQUE_NAME;
x.id.uniqueName = "mjones";
/* Add an admin association
rc = eimAddAssociation(&handle,
                       EIM_ADMIN,
                       &χ,
                       "MyRegistry",
                       "maryjones",
                       Err);
/* Add a source association
                                            */
rc = eimAddAssociation(&handle,
                       EIM_SOURCE,
                       &χ,
                       "kerberosRegistry",
                       "mjjones",
                       Err);
/* Add a target association
                                            */
rc = eimAddAssociation(&handle,
                       EIM_TARGET,
                       &Χ,
                       "MyRegistry",
                       "maryjo",
                       Err);
```

eimAddldentifier

Purpose

Creates an identifier in EIM related to a specific person or entity within an enterprise. This identifier is used to manage information and identify relationships for a specific user or identity.

Format

```
#include <eim.h>
```

```
int eimAddIdentifier (EimHandle
                                   * eim,
                                   * name,
                    char
                    enum EimIdAction nameInUseAction,
                    unsigned int * sizeOfUniqueName,
                    char
                                 * uniqueName,
                    char
                                   * description,
                    EimRC
                                   * eimrc)
```

Parameters

eim

(Input) The EIM handle that a previous call to eimCreateHandle returns. A valid connection is required.

name

(Input) A name to use for this identifier.

The following characters are special characters that are not allowed in the identifier name.

```
, = + < > # ; \ *
```

nameInUseAction

(Input) The name for the new identifier must be unique. This value indicates the action to take if the provided name is already in use. Possible values are:

EIM FAIL (0)

Do not generate a unique name; return an error.

EIM GEN UNIQUE (1)

Generate a unique name.

sizeOfUniqueName

(Input/Output) The size of the field in which to return the unique name. EIM ignores this parameter if *nameInUseAction* is EIM FAIL. At input this parameter is the size the caller provides. On output it contains the actual size returned. This value should be the size of the name parameter plus an additional 20 bytes.

uniqueName

(Output) The space in which to return the unique identifier for this new EIM identifier. EIM ignores this parameter if nameInUseAction is EIM FAIL.

description

(Input) Description for the new EIM identifier. This parameter can be NULL.

eimrc

(Input/Output) The structure in which to return error code information. If the

return value is not 0, EIM sets eimrc with additional information. This parameter can be NULL. For the format of the structure, see "EimRC -- EIM return code parameter" on page 95.

Related Information

See also the following:

- · "eimChangeldentifier" on page 124
- "eimGetAssociatedIdentifiers" on page 168
- "eimListIdentifiers" on page 214
- "eimRemoveldentifier" on page 259

Authorization

EIM data

EIM access groups control access to EIM data. LDAP administrators also have access to EIM data. The access groups whose members have authority to the EIM data for this API follow:

- · EIM administrator
- · EIM identifiers administrator

z/OS authorization

The caller of the API must be APF-authorized.

Return Values

The following table lists the return values from the API. Following each return value is the list of possible values for the messageCatalogMessageID field in the eimrc parameter for that value.

Return Value	Meaning	
0	Request was successful.	
EACCES	Access denied. Not enough p	permissions to access data.
	EIMERR_ACCESS (1)	Insufficient access to EIM data.
	EIMERR_ZOS_NO_APF_AU	TH (6001)
		Job Step TCB is not APF-authorized.
EBADDATA	eimrc is not valid.	
EBUSY	Unable to allocate internal sy	stem object.
	EIMERR_NOLOCK (26)	(z/OS does not return this value.) Unable to allocate internal system object.
ECONVERT	Data conversion error.	
	EIMERR_DATA_CONVERSION	ON (13)
		(z/OS does not return this value.) Error occurred when converting data between code pages.
EEXIST	Identifier already exists.	
	EIMERR_IDENTIFIER_EXIS	TS (19)
	_	EIM Identifier already exists by this name.

Return Value	Meaning	
EINVAL	Input parameter was not valid.	
	EIMERR_CHAR_INVAL (21)	A restricted character was used in the object name. Check the API for a list of restricted characters.
	EIMERR_HANDLE_INVAL (17)	EimHandle is not valid.
	EIMERR_IDACTION_INVAL (18)	Name in use action is not valid.
	EIMERR_PARM_REQ (34)	Missing required parameter. Please check the API documentation.
	EIMERR_PTR_INVAL (35)	(z/OS does not return this value.) Pointer parameter is not valid.
	EIMERR_UNIQUE_SIZE (43)	Length of unique name is not valid.
ENOMEM	Unable to allocate required space.	
	EIMERR_NOMEM (27)	No memory available. Unable to allocate required space.
ENOTCONN	LDAP connection has not been ma	ade.
	EIMERR_NOT_CONN (31)	Not connected to LDAP. Use the eimConnect API and try the request again.
EROFS	LDAP connection is for read-only.	Need to connect to master.
	EIMERR_READ_ONLY (36)	LDAP connection is for read-only. Use eimConnectToMaster to get a write connection.
EUNKNOWN	Unexpected exception.	
	EIMERR_LDAP_ERR (23)	Unexpected LDAP error.
	EIMERR_UNKNOWN (44)	Unknown error or unknown system state.

Example

The following example illustrates adding an EIM identifier:

#include <eim.h>

```
int
              rc;
                  eimerr[200];
    char
   EimRC
                * err;
   EimHandle
                 handle;
                  unique[30];
   unsigned int sizeOfUnique = 30;
    /* Set up error structure.
                                               */
   memset(eimerr,0x00,200);
   err = (EimRC *)eimerr;
   err->memoryProvidedByCaller = 200;
    /* Add new identifier of Mary Smith
                                               */
   rc = eimAddIdentifier(&handle,
                          "Mary Smith",
                          EIM GEN UNIQUE,
                          &sizeOfUnique,
                          unique,
                          "The coolest person",
```

eimAddldentifier

Err);

eimAddSystemRegistry

Purpose

Adds a system registry to the EIM domain. After you add it, this registry participates in the EIM domain. You can make mapping associations only with identities in registries that are currently participating in the EIM domain.

Format

```
#include <eim.h>
```

```
int eimAddSystemRegistry(EimHandle
                                     * eim,
                                     * registryName,
                       char
                                    * registryType,
                       char
                                    * description,
                       char
                                     * URI,
                       EimRC
                                     * eimrc)
```

Parameters

eim

(Input) The EIM handle that a previous call to eimCreateHandle returns. A valid connection is required.

registryName

(Input) The name for this system registry. This name cannot have a NULL value and must be unique within the EIM domain. Registry names are case-independent (meaning, not case-sensitive).

The following special characters are not allowed in registry names.

```
, = + < > # ; \ *
```

registryType

(Input) A string form of an OID that represents the registry type and a user name normalization method. The normalization method is necessary because some registries are case-independent and others are case-dependent. EIM uses this information to make sure the appropriate search occurs. When a registry is case-independent, registry user names are converted to uppercase. The following are possible registry types:

- EIM REGTYPE RACF
- EIM_REGTYPE_OS400
- EIM_REGTYPE_KERBEROS_EX
- EIM REGTYPE KERBEROS IG
- EIM REGTYPE AIX
- EIM REGTYPE NDS
- EIM REGTYPE LDAP
- EIM REGTYPE POLICY DIRECTOR
- EIM REGTYPE WIN2K

description

(Input) The description for this new system registry entry. This parameter can be NULL.

URI

(Input) The LDAP URI (Universal Resource Identifier) for this registry, if available.

eimAddSystemRegistry

If the system registry is accessable through LDAP, then for documentation purposes you can set the URI with the URL for the system registry.

Example:

If the following three premises are true:

- The LDAP server is running on z/OS with the host name some.ldap.host
- The LDAP server is listening on port 389
- The LDAP server is configured with the RACF SDBM and has the suffix cn=RACFA,o=ibm,c=us

Then the URI could be set to the following:

ldap://some.ldap.host:389/profileType=User,cn=RACFA,o=ibm,c=us

eimrc

(Input/Output) The structure in which to return error code information. If the return value is not 0, EIM sets eimrc with additional information. This parameter can be NULL. For the format of the structure, see "EimRC -- EIM return code parameter" on page 95.

Related Information

See also the following:

- "eimAddApplicationRegistry" on page 102
- "eimChangeRegistry" on page 128
- "eimListRegistries" on page 221
- "eimRemoveRegistry" on page 262

Authorization

EIM data

EIM access groups control access to EIM data. LDAP administrators also have access to EIM data. The access groups whose members have authority to the EIM data for this API follow:

EIM administrator

z/OS authorization

The caller of the API must be APF-authorized.

Return Values

The following table lists the return values from the API. Following each return value is the list of possible values for the messageCatalogMessageID field in the eimrc parameter for that value.

Return Value	Meaning		
0	Request was successful.	Request was successful.	
EACCES	Access denied. Not enough permissions to access data.		
	EIMERR_ACCESS (1)	Insufficient access to EIM data.	
	EIMERR_ZOS_NO_APF_AUTH (6001)		
		Job Step TCB is not APF-authorized.	
EBADDATA	eimrc is not valid.		
EBUSY	Unable to allocate internal system object.		
	EIMERR_NOLOCK (26)	(z/OS does not return this value.) Unable to allocate internal system object.	

Return Value	Meaning		
ECONVERT	Data conversion error.		
	EIMERR_DATA_CONVERSION (13)		
		(z/OS does not return this value.) Error occurred when converting data between code pages.	
EEXIST	EIM registry entry already exists.		
	EIMERR_REGISTRY_EXISTS (37)		
		The registry entry already exists within the particular domain.	
EINVAL	Input parameter was not valid.		
	EIMERR_CHAR_INVAL (21)	A restricted character was used in the object name. Check the API for a list of restricted characters.	
	EIMERR_HANDLE_INVAL (17)	EimHandle is not valid.	
	EIMERR_PARM_REQ (34)	Missing required parameter. Check the API documentation.	
	EIMERR_PTR_INVAL (35)	(z/OS does not return this value.) Pointer parameter is not valid.	
ENOMEM	Unable to allocate required space.		
	EIMERR_NOMEM (27)	No memory available. Unable to allocate required space.	
ENOTCONN	LDAP connection has not been made.		
	EIMERR_NOT_CONN (31)	Not connected to LDAP. Use either the eimConnect or eimConnectToMaster API and try the request again.	
EROFS	The connection is for read-only. Need to connect to master.		
	EIMERR_READ_ONLY (36)	This connection has "read-only" access. A connection to the master LDAP server with read/write is required to complete this operation. Use eimConnectToMaster to get a write connection.	
EUNKNOWN	Unexpected exception.		
	EIMERR_LDAP_ERR (23)	Unexpected LDAP error.	
	EIMERR_UNKNOWN (44)	Unknown error or unknown system state.	

Example

The following example illustrates creating a new EIM system registry:

#include <eim.h>

```
*/
/* Set up error structure.
memset(eimerr,0x00,200);
err = (EimRC *)eimerr;
err->memoryProvidedByCaller = 200;
```

eimAddSystemRegistry

```
/* Add new system registry
                                                                */
rc = eimAddSystemRegistry(&handle,
                                      "MyRegistry",

EIM_REGTYPE_OS400,

"The first registry",

NULL, /* No URI specified for this registry */
                                       err);
```

eimChangeDomain

Purpose

Changes an attribute for the EIM domain entry.

Format

```
#include <eim.h>
```

```
int eimChangeDomain(char
                                      * ldapURL,
                   EimConnectInfo
                                       connectInfo,
                   enum EimDomainAttr attrName.
                                     * attrValue.
                   enum EimChangeType changeType,
                                     * eimrc)
                   FimRC
```

Parameters

IdapURL

(Input) A uniform resource locator (URL) that contains the EIM host information. This parameter is required. This URL has the following format:

ldap://host:port/dn

or

ldaps://host:port/dn

host:port

Name of the host on which the EIM domain controller is running. (The port number is optional. If not specified, the default LDAP or LDAPS ports will be used.)

Distinguished name of the domain to change. dn

Examples:

ldap://systemx:389/ibm-eimDomainName=myEimDomain,o=myCompany,c=us ldaps://systemy:636/ibm-eimDomainName=thisEimDomain,o=myCompany,c=us

Note: In contrast with 1dap, 1daps indicates that this host and port combination uses SSL and TLS.

connectInfo

(Input) Connect information. This parameter provides the information required to bind to LDAP. If the system is configured to connect to a secure port, EimSSLInfo is required.

For the EIM_SIMPLE connect type, the creds field should contain the EimSimpleConnectInfo structure with a binddn and password.

EimPasswordProtect determines the level of password protection on the LDAP bind.

EIM_PROTECT_NO (0) The clear-text password is sent on the bind.

EIM PROTECT CRAM MD5 (1)

The protected password is sent on the bind. The server side must support cram-md5 protocol to send the protected password.

EIM_PROTECT_CRAM_MD5_OPTIONAL (2)

The protected password is sent on the bind if

|

the cram-md5 protocol is supported. Otherwise, the clear-text password is sent.

For EIM_KERBEROS, the default logon credentials are used. The kerberos_creds field must be NULL.

For EIM_CLIENT_AUTHENTICATION, the creds field is ignored. The ss1 field must point to a valid EimSSLInfo structure. The keyring field is required in the EimSSLInfo structure. It can be the name of a System SSL key database file or a RACF keyring name. The keyring_pw field is required when the keyring is the name of a System SSL key database field. The certificateLabel field is optional. If it is NULL the default certificate in the keyring is used.

The structure layouts follow:

```
enum EimPasswordProtect {
    EIM PROTECT NO,
    EIM PROTECT CRAM MD5,
    EIM PROTECT CRAM MD5 OPTIONAL
enum EimConnectType {
    EIM SIMPLE,
    EIM KERBEROS,
    EIM CLIENT AUTHENTICATION
};
typedef struct EimSimpleConnectInfo
     enum EimPasswordProtect protect;
     char * bindDn:
     char * bindPw;
} EimSimpleConnectInfo;
typedef struct EimSSLInfo
     char * keyring;
     char * keyring pw;
     char * certificateLabel;
} EimSSLInfo;
typedef struct EimConnectInfo
     enum EimConnectType type;
     union {
         gss cred id t * kerberos;
         EimSimpleConnectInfo simpleCreds;
     } creds:
   EimSSLInfo * ssl;
} EimConnectInfo;
```

attrName

(Input) The attribute to be updated. Valid values include:

EIM_DOMAIN_DESCRIPTION (0)

Changes the description for the EIM domain. Valid changeType is EIM_CHG (0).

attrValue

(Input) The new value for the attribute. This value can be a NULL string (for example, "").

(Input) The type of change to make. This could be add, remove, or change. The attrName parameter indicates which type is allowed for each attribute. Valid values include:

EIM_CHG (0)

The attribute is set to the new value.

eimrc

(Input/Output) The structure in which to return error code information. If the return value is not 0, eimrc is set with additional information. This parameter can be NULL. For the format of the structure, see "EimRC -- EIM return code parameter" on page 95.

Related Information

See also the following:

- "eimCreateDomain" on page 151
- "eimDeleteDomain" on page 159
- "eimListDomains" on page 207

Authorization

ı

EIM data

EIM access groups control access to EIM data. LDAP administrators also have access to EIM data. The access groups whose members have authority to the EIM data for this API follow:

EIM administrator

Return Values

The following table lists the return values from the API. Following each return value is the list of possible values for the messageCatalogMessageID field in the eimrc parameter for that value.

Return Value	Meaning		
0	Request was successful.		
EACCES	Access denied. Not enough permissions to access data.		
	EIMERR_ACCESS (1)	Insufficient access to EIM data.	
	EIMERR_ZOS_NO_APF_AUTH (6001)		
		Job Step TCB is not APF-authorized.	
EBADDATA	eimrc is not valid.		
EBADNAME	EIM domain not found or insufficient access to EIM data.		
	EIMERR_NODOMAIN (24)	EIM domain not found or insufficient access to EIM data.	
ECONVERT	Data conversion error.		
	EIMERR_DATA_CONVERSION (13)		
		(z/OS does not return this value.) Error occurred when converting data between code pages.	

Example

1

The following example changes the description of the specified EIM domain:

```
#include <eim.h>
#include <stdio.h>
#include <string.h>

int main(int argc, char *argv[])
{
   int rc;
   char eimerr[200];
   EimRC * err;
```

eimChangeDomain

```
char * 1dapURL = "1dap://eimsystem:389/ibm-eimDomainName=myEimDomain,o=mycompany,c=us";
EimConnectInfo con;
/* Set up connection information
                                           */
con.type = EIM SIMPLE;
con.creds.simpleCreds.protect = EIM_PROTECT_NO;
con.creds.simpleCreds.bindDn = "cn=admin";
con.creds.simpleCreds.bindPw = "secret";
con.ssl = NULL;
/* Set up error structure.
                                           */
memset(eimerr,0x00,200);
err = (EimRC *)eimerr;
err->memoryProvidedByCaller = 200;
/* Change the description for this domain. */
if (0 != (rc = eimChangeDomain(1dapURL,
                               EIM DOMAIN DESCRIPTION,
                               "This is the new description",
                               EIM_CHG,
                               err)))
    printf("Change domain error = %d", rc);
return 0;
```

eimChangeldentifier

Purpose

Modifies an existing EIM identifier.

Format

Parameters

eim

(Input) The EIM handle that a previous call to eimCreateHandle returns. A valid connection is required.

idName

(Input) A structure that contains the name for this identifier.

The following special characters are not allowed in identifier names.

```
, = + < > # ; \ *
```

The layout of the EimIdentifierInfo structure follows:

```
enum EimIdType {
       EIM UNIQUE NAME,
       EIM ENTRY UUID,
       EIM NAME
};
typedef struct EimIdentifierInfo
    union {
                   * uniqueName;
        char
        char
                   * entryUUID;
        char
                   * name;
    } id;
    enum EimIdType
                           idtype;
} EimIdentifierInfo;
```

idtype

The idtype in the EimIdentifierInfo structure indicates which identifier name has been provided. EIM_UNIQUE_NAME finds at most one matching identifier. EIM_NAME results in an error if your EIM domain has more than one identifier containing the same name.

attrName

The attribute to be updated. Valid values are:

EIM_IDENTIFIER_DESCRIPTION (0)

Change the identifier description. Valid *changeType* is EIM_CHG (0).

EIM_IDENTIFIER_NAME (1) Add or remove a name attribute for this identifier. Valid changeType can be:

- EIM ADD (1)
- EIM RMV (2)

EIM IDENTIFIER ADDL INFO (2)

Add or remove an additional information attribute for this identifier. Additional information is user-defined data. Valid *changeType* can be:

- EIM_ADD (1)
- EIM_RMV (2)

attrValue

(Input) The new value for the attribute. This value can be a NULL string (for example, "").

changeType

(Input) The type of change to make. On z/OS, this can be one of the following:

EIM CHG (0)

EIM sets the attribute to the new value. EIM creates the attribute if it does not already exist.

EIM ADD (1)

EIM adds the attribute and its value to the identifier. EIM creates the attribute if it does not already exist.

EIM_RMV (2)

EIM removes the given attribute value from the attribute in the identifier entry. EIM removes the attribute itself from the entry if no values remain for the attribute. To remove the entire attribute, use NULL for the attribute value.

The attrName parameter indicates the type allowed for each attribute.

eimrc

(Input/Output) The structure in which to return error code information. If the return value is not 0, EIM sets eimrc with additional information. This parameter can be NULL. For the format of the structure, see "EimRC -- EIM return code parameter" on page 95.

Related Information

See also the following:

- "eimAddIdentifier" on page 111
- "eimGetAssociatedIdentifiers" on page 168
- · "eimListIdentifiers" on page 214
- "eimRemoveldentifier" on page 259

Authorization

EIM data

EIM access groups control access to EIM data. LDAP administrators also have access to EIM data. The access groups whose members have authority to the EIM data for this API follow:

- · EIM administrator
- · EIM identifiers administrator

z/OS authorization

The caller of the API must be APF-authorized.

Return Values

Return Value	Meaning	
0	Request was successful.	
EACCES	Access denied. Not enough pern	nissions to access data.
	EIMERR_ACCESS (1)	Insufficient access to EIM data.
	EIMERR_ZOS_NO_APF_AUTH	
50.000.474		Job Step TCB is not APF-authorized.
EBADDATA	eimrc is not valid.	(C)
EBADNAME	Identifier name is not valid or ins	
	EIMERR_IDNAME_AMBIGUOU	More than one EIM identifier was found that matches the requested Identifier name.
	EIMERR_NOIDENTIFIER (25)	EIM identifier not found or insufficient access to EIM data.
EBUSY	Unable to allocate internal system	m object.
	EIMERR_NOLOCK (26)	(z/OS does not return this value.) Unable to allocate internal system object.
ECONVERT	Data conversion error.	
	EIMERR_DATA_CONVERSION	(13) (z/OS does not return this value.) Error occurred when converting data between code pages.
EINVAL	Input parameter was not valid.	
	EIMERR_ATTR_INVAL (5)	Attribute name is not valid.
	EIMERR_CHGTYPE_INVAL (9)	This change type is not valid with the requested attribute. Please check the API documentation.
	EIMERR_HANDLE_INVAL (17)	EimHandle is not valid.
	EIMERR_IDNAME_TYPE_INVAL (52)	
		The EimIdType value is not valid.
	EIMERR_PARM_REQ (34)	Missing required parameter. Please check the API documentation.
	EIMERR_PTR_INVAL (35)	(z/OS does not return this value.) Pointer parameter is not valid.
ENOMEM	Unable to allocate required space	e.
	EIMERR_NOMEM (27)	No memory available. Unable to allocate required space.
ENOTCONN	LDAP connection has not been r	made.
	EIMERR_NOT_CONN (31)	Not connected to LDAP. Use the eimConnect API and try the request again.
EROFS	LDAP connection is for read-only	y. Need to connect to master.
	EIMERR_READ_ONLY (36)	LDAP connection is for read-only. Use eimConnectToMaster to get a write connection.

Return Value	Meaning	
EUNKNOWN	Unexpected exception.	
	EIMERR_LDAP_ERR (23)	Unexpected LDAP error.
	EIMERR_UNKNOWN (44)	Unknown error or unknown system state.

Example

The following example illustrates changing an EIM identifier description:

```
#include <eim.h>
    int
                  rc;
                  eimerr[200];
   char
   EimRC
                * err;
   EimHandle
                 handle;
   EimIdentifierInfo idInfo;
                                                */
   /* Set up error structure.
   memset(eimerr,0x00,200);
   err = (EimRC *)eimerr;
    err->memoryProvidedByCaller = 200;
                                                */
    /* Set up identifier information
    idInfo.idtype = EIM_UNIQUE_NAME;
   idInfo.id.uniqueName = "Mary Smith";
    /* Change the description of the identifier */
   rc = eimChangeIdentifier(&handle,
                             &idInfo,
                             EIM_IDENTIFIER_DESCRIPTION,
                             "This is a new description",
                             EIM CHG,
                             Err\overline{)};
```

eimChangeRegistry

Purpose

Changes the attribute of a registry participating in the EIM domain.

Format

Parameters

eim

(Input) The EIM handle that a previous call to eimCreateHandle returns. A valid connection is required.

registryName

(Input) The name of the registry to change. Registry names are case-independent (meaning, not case-sensitive).

The following special characters are not allowed in registry names:

```
, = + < > # ; \ *
```

attrName

(Input) The attribute to update. Valid values are:

EIM_REGISTRY_DESCRIPTION (0)

Change the registry description. Valid *changeType* is EIM_CHG (0).

EIM REGISTRY LABELEDURI (1)

Change the URI for the system registry. Valid *changeType* is EIM_CHG (0).

attrValue

(Input) The new value for the attribute. The value can be a NULL string (for example, "").

changeType

(Input) The type of change to make. On z/OS, this could be:

EIM_CHG (0)

EIM sets the attribute to the new value (0).

The *attrName* parameter indicates which changeType is allowed for each attribute.

eimrc

(Input/Output) The structure in which to return error code information. If the return value is not 0, EIM sets eimrc with additional information. This parameter can be NULL. For the format of the structure, see "EimRC -- EIM return code parameter" on page 95.

Related Information

See also the following:

- "eimAddApplicationRegistry" on page 102
- "eimAddSystemRegistry" on page 115
- · "eimListRegistries" on page 221
- "eimRemoveRegistry" on page 262

Authorization

EIM data

EIM access groups control access to EIM data. LDAP administrators also have access to EIM data. The access groups whose members have authority to the EIM data for this API follow:

- · EIM administrator
- · EIM registries administrator
- EIM registry X administrator

z/OS authorization

The caller of the API must be APF-authorized.

Return Values

Return Value	Meaning		
0	Request was successful.	Request was successful.	
EACCES	Access denied. Not enough p	Access denied. Not enough permissions to access data.	
	EIMERR_ACCESS (1)	Insufficient access to EIM data.	
	EIMERR_ZOS_NO_APF_AU	TH (6001)	
		Job Step TCB is not APF-authorized.	
EBADDATA	eimrc is not valid.	eimrc is not valid.	
EBADNAME	Registry not found or insuffici	Registry not found or insufficient access to EIM data.	
	EIMERR_NOREG (28)	EIM registry not found or insufficient access to EIM data.	
EBUSY	Unable to allocate internal sy	Unable to allocate internal system object.	
	EIMERR_NOLOCK (26)	(z/OS does not return this value.) Unable to allocate internal system object.	
ECONVERT	Data conversion error.	Data conversion error.	
	EIMERR_DATA_CONVERSION	EIMERR_DATA_CONVERSION (13)	
		(z/OS does not return this value.) Error occurred when converting data between code pages.	

eimChangeRegistry

Return Value	Meaning	
EINVAL	Input parameter was not valid.	
	EIMERR_ATTR_INVAL (5)	Attribute name is not valid.
	EIMERR_CHGTYPE_INVAL (9)	This change type is not valid with the requested attribute. Please check the API documentation.
	EIMERR_HANDLE_INVAL (17)	EimHandle is not valid.
	EIMERR_PARM_REQ (34)	Missing required parameter. Please check the API documentation.
	EIMERR_PTR_INVAL (35)	(z/OS does not return this value.) Pointer parameter is not valid.
ENOMEM	Unable to allocate required space.	
	EIMERR_NOMEM (27)	No memory available. Unable to allocate required space.
ENOTCONN	LDAP connection has not been ma	ade.
	EIMERR_NOT_CONN (31)	Not connected to LDAP. Use either the eimConnect or eimConnectToMaster API and try the request again.
EROFS	LDAP connection is for read-only.	Need to connect to master.
	EIMERR_READ_ONLY (36)	This LDAP connection has "read-only" access. A connection to the master LDAP server with read/write is required to complete this operation. Use eimConnectToMaster to get a write connection.
EUNKNOWN	Unexpected exception.	
	EIMERR_LDAP_ERR (23)	Unexpected LDAP error.
	EIMERR_UNKNOWN (44)	Unknown error or unknown system state.

Example

The following example illustrates changing the description for the registry: #include <eim.h>

```
int
           rc;
           eimerr[200];
char
EimRC
           * err;
EimHandle
           handle;
/* Set up error structure.
memset(eimerr,0x00,200);
err = (EimRC *)eimerr;
err->memoryProvidedByCaller = 200;
/* Change the description for this registry */
rc = eimChangeRegistry(&handle,
                       "MyAppRegistry",
                      EIM REGISTRY DESCRIPTION,
                      "New description",
                      EIM_CHG,
```

eimChangeRegistry

err);

Purpose

Adds or removes a registry alias for the defined registry.

Using registry aliases is one way to decouple registry names that developers use from the registry names that administrators choose. Developers who are designing applications know the registry type their application uses and choose the registry alias their program will use. Developers inform the administrator which registry types their applications use and the EIM registry aliases to associate with that registry type. The administrator adds the registry alias to the EIM registry of the appropriate type. The application can use the eimGetRegistryNameFromAlias API; given a registry alias, this API returns the registry name for the entry or entries with that registry alias.

Format

```
#include <eim.h>
```

```
int eimChangeRegistryAlias(EimHandle
                                             * eim,
                           char
                                             * registryName,
                          char
                                             * aliasType,
                          char
                                            * aliasValue,
                          enum EimChangeType changeType,
                          EimRC
                                             * eimrc)
```

Parameters

eim

(Input) The EIM handle that a previous call to eimCreateHandle returns. A valid connection is required.

registryName

(Input) The name of the registry to change. Registry names are case-independent (meaning, not case-sensitive).

The following special characters are not allowed in registry names:

```
, = + < > # ; \ *
```

(Input) A type of alias for this registry. The registry types that EIM provides include the following:

- RACF
- OS400
- KERBEROS
- AIX
- NDS
- LDAP
- · PD (Policy Director)
- WIN2K

To view the eim.h sample, refer to "eim.h" on page 271. Users can define their own registry alias types. See "EIM registry definition" on page 10 for details.

aliasValue

(Input) The value for this alias.

Note: Do not include the asterisk (*) wild card character in names for registry aliases.

changeType

(Input) The type of change to make. This could be add or remove. Use EIM_ADD to add an alias, and EIM_RMV to remove an alias.

eimrc

(Input/Output) The structure in which to return error code information. If the return value is not 0, EIM sets eimrc with additional information. This parameter can be NULL. For the format of the structure, see "EimRC -- EIM return code parameter" on page 95.

Related Information

See also the following:

- "eimGetRegistryNameFromAlias" on page 179
- "eimListRegistryAliases" on page 228

Authorization

EIM data

EIM access groups control access to EIM data. LDAP administrators also have access to EIM data. The access groups whose members have authority to the EIM data for this API follow:

- · EIM administrator
- EIM registries administrator
- EIM registry X administrator

z/OS authorization

The caller of the API must be APF-authorized.

Return Values

Return Value	Meaning	Meaning	
0	Request was successful.	Request was successful.	
EACCES	Access denied. Not enough p	Access denied. Not enough permissions to access data.	
	EIMERR_ACCESS (1)	Insufficient access to EIM data.	
	EIMERR_ZOS_NO_APF_AU	ITH (6001)	
		Job Step TCB is not APF-authorized.	
EBADDATA	eimrc is not valid.		
EBADNAME	Registry not found or insuffic	ient access to EIM data.	
	EIMERR_NOREG (28)	EIM registry not found or insufficient access to EIM data.	
EBUSY	Unable to allocate internal sy	Unable to allocate internal system object.	
	EIMERR_NOLOCK (26)	(z/OS does not return this value.) Unable to allocate internal system object.	

Return Value	Meaning	
ECONVERT	Data conversion error.	
	EIMERR_DATA_CONVERSION (1	(z/OS does not return this value.) Error occurred when converting data between code pages.
EINVAL	Input parameter was not valid.	
	EIMERR_CHGTYPE_INVAL (9)	This change type is not valid with the requested attribute. Please check the API documentation.
	EIMERR_HANDLE_INVAL (17)	EimHandle is not valid.
	EIMERR_PARM_REQ (34)	Missing required parameter. Please check the API documentation.
	EIMERR_PTR_INVAL (35)	$(z/OS \ does \ not \ return \ this \ value.)$ Pointer parameter is not valid.
ENOMEM	Unable to allocate required space.	
	EIMERR_NOMEM (27)	No memory available. Unable to allocate required space.
ENOTCONN	LDAP connection has not been ma	ade.
	EIMERR_NOT_CONN (31)	Not connected to LDAP. Use either the eimConnect or eimConnectToMaster API and try the request again.
EROFS	LDAP connection is for read-only. Need to connect to master.	
	EIMERR_READ_ONLY (36)	LDAP connection is for read-only access. A connection to the master LDAP server with read/write is required to complete this operation. Use eimConnectToMaster to get a write connection.
EUNKNOWN	Unexpected exception.	
	EIMERR_LDAP_ERR (23)	Unexpected LDAP error.
	EIMERR_UNKNOWN (44)	Unknown error or unknown system state.

Example

The following example illustrates adding DNS and TCP/IP alias to the registry: #include <eim.h>

```
int
             rc;
char
             eimerr[200];
EimRC
          * err;
EimHandle handle;
/* Set up error structure.
                                         */
memset(eimerr,0x00,200);
err = (EimRC *)eimerr;
err->memoryProvidedByCaller = 200;
/* Add a dns alias for this registry
rc = eimChangeRegistryAlias(&handle,
                           "MyRegistry",
```

```
EIM_ALIASTYPE_DNS,
                                     "Clueless",
                                     EIM_ADD, err);
/* Add a tcpip address as an alias
                                                        */
rc = eimChangeRegistryAlias(&handle,
"MyRegistry",
EIM_ALIASTYPE_TCPIP,
"254.237.190.239",
                                     EIM_ADD,
                                     err);
```

eimChangeRegistryUser

Purpose

Changes the attributes for a target registry user.

There are situations when a mapping lookup operation can return more than one user. Applications can choose to use information in the additional information field to distinguish between returned target identities and determine which to use. For example, suppose Joe has two identities in a specific registry X, joeuser and joeadmin. An application provider can tell the administrator to add additional information, for example, "appname-admin," to the appropriate registry user -- in this case, joeadmin. The application can provide this additional information on the lookup APIs, eimGetTargetFromSource and eimGetTargetFromIdentifier.

Format

```
#include <eim.h>
```

Parameters

eim

(Input) The EIM handle that a previous call to eimCreateHandle returns. A valid connection is required.

registryName

(Input) The name of the registry that contains this user. Registry names are case-independent (meaning, not case-sensitive).

The following special characters are not allowed in registry names:

```
, = + < > # ; \ *
```

registryUserName

(Input) The name of the user to change in this registry. The registry user name should begin with a non-blank character.

attrName

The attribute to update. Valid values are:

EIM REGISTRYUSER DESCRIPTION (0)

Change the registry description. Valid *changeType* is EIM_CHG (0).

EIM_REGISTRYUSER_ADDL_INFO (1)

Add or remove additional information for this user. You can have more than one AdditionalInfo field. Valid changeType is EIM_ADD (1) or EIM_RMV (2).

attrValue

(Input) The new value for the attribute. This value can be a NULL string (for example, "").

changeType

(Input) The type of change to make. This could be add, remove, or change. On z/OS, this can be one of the following:

EIM_CHG (0)

EIM sets the attribute to the new value. EIM creates the attribute if it does not already exist.

EIM_ADD (1)

EIM adds the attribute and its value to the identifier. EIM creates the attribute if it does not already exist.

EIM_RMV (2)

EIM removes the given attribute value from the attribute in the identifier entry. EIM removes the attribute itself from the entry if no values remain for the attribute. To remove the entire attribute, use NULL for the attribute value.

The *attrName* parameter indicates the type allowed for each attribute.

eimrc

(Input/Output) The structure in which to return error code information. If the return value is not 0, EIM sets eimrc with additional information. This parameter can be NULL. For the format of the structure, see "EimRC -- EIM return code parameter" on page 95.

Related Information

See also the following:

• "eimListRegistryUsers" on page 233

Authorization

EIM data

EIM access groups control access to EIM data. LDAP administrators also have access to EIM data. The access groups whose members have authority to the EIM data for this API follow:

- EIM administrator
- · EIM registries administrator
- EIM registry X administrator

z/OS authorization

The caller of the API must be APF-authorized.

Return Values

Return Value	Meaning		
0	Request was successful.		
EACCES	Access denied. Not enough	Access denied. Not enough permissions to access data.	
	EIMERR_ACCESS (1)	Insufficient access to EIM data.	
	EIMERR_ZOS_NO_APF_AL	JTH (6001)	
		Job Step TCB is not APF-authorized.	
EBADDATA	eimrc is not valid.		

eimChangeRegistryUser

Return Value	Meaning	Meaning	
EBADNAME	Registry not found or insufficient access to EIM data.		
	EIMERR_NOREG (28)	EIM registry not found or insufficient access to EIM data.	
	EIMERR_NOREGUSER (29)	Registry user not found or insufficient access to EIM data.	
EBUSY	Unable to allocate internal system	n object.	
	EIMERR_NOLOCK (26)	(z/OS does not return this value.) Unable to allocate internal system object.	
ECONVERT	Data conversion error.		
	EIMERR_DATA_CONVERSION (
		(z/OS does not return this value.) Error occurred when converting data between code pages.	
EINVAL	Input parameter was not valid.		
	EIMERR_ATTR_INVAL (5)	Attribute name is not valid.	
	EIMERR_CHGTYPE_INVAL (9)	This change type is not valid with the requested attribute. Please check the API documentation.	
	EIMERR_HANDLE_INVAL (17)	EimHandle is not valid.	
	EIMERR_PARM_REQ (34)	Missing required parameter. Please check the API documentation.	
	EIMERR_PTR_INVAL (35)	(z/OS does not return this value.) Pointer parameter is not valid.	
ENOMEM	Unable to allocate required space).	
	EIMERR_NOMEM (27)	No memory available. Unable to allocate required space.	
ENOTCONN	LDAP connection has not been made.		
	EIMERR_NOT_CONN (31)	Not connected to LDAP. Use the eimConnect API and try the request again.	
EROFS	LDAP connection is for read-only.	Need to connect to master.	
	EIMERR_READ_ONLY (36)	LDAP connection is for read-only. Use eimConnectToMaster to get a write connection.	
EUNKNOWN	Unexpected exception.		
	EIMERR_LDAP_ERR (23)	Unexpected LDAP error.	
	EIMERR_UNEXP_OBJ_VIOLATION (56)		
		Unexpected object violation.	
	EIMERR_UNKNOWN (44)	Unknown error or unknown system state.	

Example

The following example illustrates changing the description and adding additional information for a target registry user.

#include <eim.h>

int rc;

eimChangeRegistryUser

```
char
              eimerr[200];
EimRC
            * err;
EimHandle
              handle;
/* Set up error structure.
                                           */
memset(eimerr,0x00,200);
err = (EimRC *)eimerr;
err->memoryProvidedByCaller = 200;
/* Change the registry user's description
rc = eimChangeRegistryUser(&handle,
                           "MyRegistry",
                           "mjjones",
                           EIM_REGISTRYUSER_DESCRIPTION,
                           "cool customer",
                           EIM CHG,
                           err);
/* Add additional information to the registry user*/
rc = eimChangeRegistryUser(&handle,
                           "MyRegistry",
                           "mjjones",
                           EIM REGISTRYUSER ADDL INFO,
                           "security officer",
                           EIM_ADD,
                           err);
/* Add additional information to the registry user*/
rc = eimChangeRegistryUser(&handle,
                           "MyRegistry",
                           "mjjones",
                           EIM REGISTRYUSER ADDL INFO,
                           "administrator",
                           EIM_ADD,
                           err);
```

eimConnect

Purpose

Connects to the EIM domain.

Format

Parameters

eim

(Input) The EIM handle that a previous call to eimCreateHandle returns.

IdapURL

(Input) A uniform resource locator (URL) that contains the EIM host information. This parameter is required. This URL has the following format:

ldap://host:port/dn

or

ldaps://host:port/dn

host:port

Name of the host on which the EIM domain controller is running. (The port number is optional. If not specified, the default LDAP or LDAPS ports will be used.)

dn Distinguished name of the domain to change.

Examples:

ldap://systemx:389/ibm-eimDomainName=myEimDomain,o=myCompany,c=us ldaps://systemy:636/ibm-eimDomainName=thisEimDomain,o=myCompany,c=us

Note: In contrast with 1dap, 1daps indicates that this host and port combination uses SSL and TLS.

connectInfo

(Input) Connect information. This parameter provides the information required to bind to LDAP. If the system is configured to connect to a secure port, EimSSLInfo is required.

For the EIM_SIMPLE connect type, the creds field should contain the EimSimpleConnectInfo structure with a binddn and password.

If the connect type is EIM_SIMPLE and you provide no binddn or password, the connection information extracted from the RACF database during the eimCreateHandle API is used.

EimPasswordProtect determines the level of password protection on the LDAP bind.

EIM_PROTECT_NO (0) The clear-text password is sent on the bind.

EIM PROTECT CRAM MD5 (1)

The protected password is sent on the bind.

The server side must support cram-md5 protocol to send the protected password.

EIM_PROTECT_CRAM_MD5_OPTIONAL (2)

The protected password is sent on the bind if the cram-md5 protocol is supported. Otherwise, the clear-text password is sent.

For EIM_KERBEROS, the default logon credentials are used. The kerberos creds field must be NULL. For EIM_CLIENT_AUTHENTICATION, the creds field is ignored. The ss1 field must point to a valid EimSSLInfo structure. The keyring field is required in the EimSSLInfo structure. It can be the name of a System SSL key database file or a RACF keyring name. The keyring pw field is required when the keyring is the name of a System SSL key database field. The certificateLabel field is optional. If it is NULL the default certificate in the keyring is used.

The structure layouts follow:

```
enum EimPasswordProtect {
    EIM_PROTECT_NO,
    EIM_PROTECT_CRAM_MD5,
    EIM PROTECT CRAM MD5 OPTIONAL
};
enum EimConnectType {
    EIM SIMPLE,
    EIM KERBEROS,
    EIM CLIENT AUTHENTICATION
};
typedef struct EimSimpleConnectInfo
     enum EimPasswordProtect protect;
     char * bindDn;
     char * bindPw;
} EimSimpleConnectInfo;
typedef struct EimSSLInfo
     char * keyring;
     char * keyring pw;
     char * certificateLabel;
} EimSSLInfo;
typedef struct EimConnectInfo
     enum EimConnectType type;
     union {
         gss cred id t * kerberos;
         EimSimpleConnectInfo simpleCreds;
     } creds;
   EimSSLInfo * ssl;
 } EimConnectInfo;
```

eimrc

(Input/Output) The structure in which to return error code information. If the return value is not 0, EIM sets eimrc with additional information. This parameter can be NULL. For the format of the structure, see "EimRC -- EIM return code parameter" on page 95.

Related Information

See also the following:

- "eimConnectToMaster" on page 145
- "eimCreateHandle" on page 156
- "eimDestroyHandle" on page 164
- "eimGetAttribute" on page 175
- "eimSetAttribute" on page 267

Authorization

z/OS authorization

The caller of the API must be APF-authorized.

Return Values

Return Value	Meaning		
0	Request was successful.		
EACCES	Access denied. Not enough perm	issions to access data.	
	EIMERR_ZOS_NO_APF_AUTH (
		Job Step TCB is not APF-authorized.	
EBADDATA	eimrc is not valid.		
EBUSY	Unable to allocate internal system	n object.	
	EIMERR_NOLOCK (26)	(z/OS does not return this value.) Unable to allocate internal system object.	
ECONVERT	Data conversion error.		
	EIMERR_DATA_CONVERSION (13)		
		(z/OS does not return this value.) Error occurred when converting data between code pages.	
EINVAL	Input parameter was not valid.		
	EIMERR_CONN_INVAL (54)	Connection type is not valid.	
	EIMERR_HANDLE_INVAL (17)	EimHandle is not valid.	
	EIMERR_NOT_SECURE (32)	The system is not configured to connect to a secure port. Connection type of EIM_CLIENT_AUTHENTICATION is not valid.	
	EIMERR_PARM_REQ (34)	Missing required parameter. Please check the API documentation.	
	EIMERR_PTR_INVAL (35)	(z/OS does not return this value.) Pointer parameter is not valid.	
	EIMERR_SSL_REQ (42)	The system is configured to connect to a secure port. EimSSLInfo is required.	
	EIMERR_CREDS_MUST_BE_NU	The connection info parameter of the EIM API does not have a NULL value for the creds field in the connection info structure.	

Return Value	Meaning	
EISCONN	A connection has already been established.	
	EIMERR_CONN (11)	Connection already exists.
EMVSSAFEXTRERR	A connection has already been es	tablished.
	EIMERR_ZOS_R_DCEKEY (6008) Callable service failed.
	EIMERR_ZOS_R_DCEKEY_BIND	PPW (6009) Callable service failed. Bind password is missing.
EMVSSAF2ERR	SAF/RACF error	
	EIMERR_ZOS_NO_ACEE (6010)	No task or address space ACEE found.
ENOMEM	Unable to allocate required space.	
	EIMERR_NOMEM (27)	No memory available. Unable to allocate required space.
ENOTSUP	Connection type is not supported.	
	EIMERR_CONN_NOTSUPP (12)	Connection type is not supported.
EUNKNOWN	Unexpected exception.	
	EIMERR_LDAP_ERR (23)	Unexpected LDAP error.
	EIMERR_UNKNOWN (44)	Unknown error or unknown system state.

Example

Ī

The following example illustrates connecting to an EIM domain:

```
#include <eim.h>
#include <string.h>
int
              rc;
char
              eimerr[200];
EimRC
            * err;
EimHandle
              handle;
EimConnectInfo con;
/* Set up error structure.
                                           */
memset(eimerr,0x00,200);
err = (EimRC *)eimerr;
err->memoryProvidedByCaller = 200;
/* Set up connection information
                                           */
con.type = EIM SIMPLE;
con.creds.simpleCreds.protect = EIM_PROTECT_NO;
con.creds.simpleCreds.bindDn = "cn=admin";
con.creds.simpleCreds.bindPw = "secret";
con.ss1 = NULL;
/* Connect to LDAP URL defined by handle with specified connection credentials */
rc = eimConnect(&handle, con, err
```

The following example illustrates connecting to an EIM domain using the default Kerberos credential for authentication:

```
#include <eim.h>
#include <string.h>
Int rc;
Char eimerr [200];
EimRC *err;
EimHandle handle;
EimConnectInfo con;
/*Set up error structure.*/
memset(eimerr,0x00,200);
err =(EimRC *)eimerr;
err->memoryProvidedByCaller =200;
/*Create new eim handle for a specified ldapURL */
ldapURL ="ldap://eimsystem:389/ibm-eimDomainName=myEimDomain,o=mycompany,c=us";
rc =eimCreateHandle(&handle,ldapURL,err);
/*Set up connection information */
memset(&con, 0x00, sizeof(con));
con.type =EIM_KERBEROS;
/*Connect to LDAP URL defined in handle with the specified connection credentials*/
rc =eimConnect(&handle,con,err);
```

eimConnectToMaster

Purpose

Connects to the EIM master domain controller. You should use this API if an earlier API invocation returned a referral error (EROFS). A referral error indicates that the current EIM connection is to a replication system. To make updates, you must make an explicit connection to the master system. If the host system is not a replica, then the master information retrieved is the same as the host and port defined in the handle.

Format

```
#include <eim.h>
int eimConnectToMaster(EimHandle
                                    * eim,
                      EimConnectInfo connectInfo,
                                    * eimrc)
```

Parameters

I

1

eim

(Input) The EIM handle that a previous call to eimCreateHandle returns.

IdapURL

(Input) A uniform resource locator (URL) that contains the EIM host information. This parameter is required. This URL has the following format:

ldap://host:port/dn

or

ldaps://host:port/dn

host:port

Name of the host on which the EIM domain controller is running. (The port number is optional. If not specified, the default LDAP or LDAPS ports will be used.)

dn Distinguished name of the domain to change.

Examples:

ldap://svstemx:389/ibm-eimDomainName=mvEimDomain.o=mvCompanv.c=us ldaps://systemy:636/ibm-eimDomainName=thisEimDomain.o=myCompany.c=us

Note: In contrast with 1dap, 1daps indicates that this host and port combination uses SSL and TLS.

connectInfo

(Input) Connect information. This parameter provides the information required to bind to LDAP. If the system is configured to connect to a secure port, EimSSLInfo is required.

For the EIM SIMPLE connect type, the creds field should contain the EimSimpleConnectInfo structure with a binddn and password.

On z/OS, if the connect type is EIM_SIMPLE and you provide no bindDn or bindPw, the connection information extracted from the RACF database during the eimCreateHandle API is used.

EimPasswordProtect determines the level of password protection on the LDAP bind.

EIM_PROTECT_NO (0)

The clear-text password is sent on the bind.

EIM_PROTECT_CRAM_MD5 (1)

The protected password is sent on the bind. The server side must support cram-md5 protocol to send the protected password.

EIM_PROTECT_CRAM_MD5_OPTIONAL (2)

The protected password is sent on the bind if the cram-md5 protocol is supported.

For EIM_KERBEROS, the default logon credentials are used. The kerberos_creds field must be NULL. For EIM_CLIENT_AUTHENTICATION, the creds field is ignored. The ssl field must point to a valid EimSSLInfo structure. The keyring field is required in the EimSSLInfo structure. It can be the name of a System SSL key database file or a RACF keyring name. The keyring_pw field is required when the keyring is the name of a System SSL key database field. The certificateLabel field is optional. If it is NULL the default certificate in the keyring is used.

The structure layouts follow:

```
enum EimPasswordProtect {
          EIM PROTECT NO.
          EIM PROTECT CRAM MD5,
          EIM PROTECT CRAM MD5 OPTIONAL
      };
      enum EimConnectType {
          EIM SIMPLE,
          EIM KERBEROS,
          EIM CLIENT AUTHENTICATION
      typedef struct EimSimpleConnectInfo
           enum EimPasswordProtect protect;
           char * bindDn;
           char * bindPw:
      } EimSimpleConnectInfo;
      typedef struct EimSSLInfo
           char * keyring;
           char * keyring pw;
           char * certificateLabel;
      } EimSSLInfo;
      typedef struct EimConnectInfo
           enum EimConnectType type;
           union {
               gss cred id t * kerberos;
               EimSimpleConnectInfo simpleCreds;
           } creds;
         EimSSLInfo * ssl;
      } EimConnectInfo;
eimrc
```

(Input/Output) The structure in which to return error code information. If the

146

return value is not 0, EIM sets eimrc with additional information. This parameter can be NULL. For the format of the structure, see "EimRC -- EIM return code parameter" on page 95.

Related Information

See also the following:

- "eimConnect" on page 140
- "eimCreateHandle" on page 156
- "eimDestroyHandle" on page 164
- "eimGetAttribute" on page 175
- "eimSetAttribute" on page 267

Authorization

z/OS authorization

The caller of the API must be APF-authorized.

Return Values

Return Value	Meaning		
0	Request was successful.	Request was successful.	
EACCES	Access denied. Not enough	Access denied. Not enough permissions to access data.	
	EIMERR_ACCESS (1)	Insufficient access to EIM data.	
	EIMERR_ZOS_NO_APF_AU	ITH (6001)	
		Job Step TCB is not APF-authorized.	
EBADDATA	eimrc is not valid.		
EBUSY	Unable to allocate internal sy	Unable to allocate internal system object.	
	EIMERR_NOLOCK (26)	(z/OS does not return this value.) Unable to allocate internal system object.	
ECONVERT	Data conversion error.		
	EIMERR_DATA_CONVERSI	ON (13)	
		(z/OS does not return this value.) Error occurred when converting data between code pages.	

eimConnectToMaster

Return Value	Meaning	
EINVAL	Input parameter was not valid.	
	EIMERR_CONN_INVAL (54)	Connection type is not valid.
	EIMERR_HANDLE_INVAL (17)	EimHandle is not valid.
	EIMERR_NOT_SECURE (32)	The system is not configured to connect to a secure port. Connection type of EIM_CLIENT_AUTHENTICATION is not valid.
	EIMERR_PARM_REQ (34)	Missing required parameter. Please check the API documentation.
	EIMERR_PROTECT_INVAL (22)	The protect parameter in EimSimpleConnectInfo is not valid.
	EIMERR_PTR_INVAL (35)	(z/OS does not return this value.) Pointer parameter is not valid.
	EIMERR_SSL_REQ (42)	The system is configured to connect to a secure port. EimSSLInfo is required.
	EIMERR_CRED_MUST_BE_NUL	L (58) The connection info parameter of the EIM API does not have a NULL value for the creds field in the connection info structure.
EISCONN	A connection has already been established.	
	EIMERR_CONN (11)	Connection already exists.
EMVSSAFEXTRERR	SAF/EXTRACT error.	
	EIMERR_ZOS_R_DCEKEY_BIND	PPW (6008) R_DCEKEY callable service failed.
	EIMERR_ZOS_R_DCEKEY (6009)	
		R_ DCEKEY callable service failed. Bind password is missing.
EMVSSAF2ERR	SAF/RACF error	
	EIMERR_ZOS_NO_ACEE (6010)	No task or address space ACEE found.
ENOMEM	Unable to allocate required space.	
	EIMERR_NOMEM (27)	No memory available. Unable to allocate required space.
ENOTCONN	LDAP connection has not been made.	
	EIMERR_NOT_CONN (31)	Not connected to LDAP. Use the eimConnect API and try the request again. (z/OS does not return this value.)
ENOTSUP A connection has already b		tablished.
	EIMERR_CONN_NOTSUPP (12)	Connection type is not supported.
EUNKNOWN	Unexpected exception.	
	EIMERR_LDAP_ERR (23)	Unexpected LDAP error.

Example

The following example illustrates connecting to an EIM master domain:

```
#include <eim.h>
  #include <string.h>
l Int
               rc;
l Char
                 eimerr[200];
  EimRC
              * err;
  EimHandle
              handle;
| EimConnectInfo con;
/* Set up error structure.
                                             */
l memset(eimerr,0x00,200);
 err = (EimRC *)eimerr;
 err->memoryProvidedByCaller = 200;
/* Set up connection information
  con.type = EIM SIMPLE;
con.creds.simpleCreds.protect = EIM PROTECT NO;
con.creds.simpleCreds.bindDn = "cn=admin";
l con.creds.simpleCreds.bindPw = "secret";
l con.ssl = NULL;
١.
1
  /* Connect to master LDAP URL defined in handle with the specified connection credentials*/
  rc = eimConnectToMaster(&handle, con, err);
The following example illustrates connecting to an EIM master domain using client
                         authentication, referencing the default digital certificate in a key database file:
  #include <eim.h>
  #include <string.h>
      Int rc;
      Char eimerr [200];
      EimRC *err;
      EimHandle handle;
      EimConnectInfo con;
      EimSSLInfo sslinfo;
      char *ldapURL;
      /*Set up error structure.*/
      memset(eimerr,0x00,200);
      err =(EimRC *)eimerr;
      err->memoryProvidedByCaller =200;
      /*Create new eim handle for a secure SSL host */
      ldapURL ="ldaps://eimsystem:636/ibm-eimDomainName=myEimDomain,o=mycompany,c=us";
      rc =eimCreateHandle(&handle,ldapURL,err);
      /*Set up SSL information */
      sslinfo.keyring ="/u/eimuser/ldapclient.kdb"
      sslinfo.keyring pw ="secret";
      sslinfo.certificateLabel =NULL;
      /*Set up connection information */
```

eimConnectToMaster

```
memset(&con, 0x00, sizeof(con));
con.type =EIM_CLIENT_AUTHENTICATION;
con.ssl =&sslinfo
/* \texttt{Connect to master LDAP URL defined in handle with specified connection credentials*} / \\
rc =eimConnectToMaster(&handle,con,err);
```

eimCreateDomain

Purpose

Creates an EIM domain on the specified EIM domain controller.

Format

```
#include <eim.h>
```

```
int eimCreateDomain(char
                              * ldapURL,
                 EimConnectInfo connectInfo,
                 char * description,
                 EimRC
                              * eimrc)
```

Parameters

IdapURL

(Input) A uniform resource locator (URL) that contains the EIM host information. This parameter is required. This URL has the following format:

ldap://host:port/dn

or

ldaps://host:port/dn

host:port

Name of the host on which the EIM domain controller is running. (The port number is optional. If not specified, the default LDAP or LDAPS ports will be used.)

dn Distinguished name of the domain to create.

Examples:

ldap://systemx:389/ibm-eimDomainName=myEimDomain,o=myCompany,c=us ldaps://systemy:636/ibm-eimDomainName=thisEimDomain,o=myCompany,c=us

Note: In contrast with ldap, ldaps indicates that this host and port combination uses SSL and TLS.

connectInfo

(Input) Connect information. This parameter provides the information required to bind to LDAP. If the system is configured to connect to a secure port, EimSSLInfo is required.

For the EIM_SIMPLE connect type, the creds field should contain the EimSimpleConnectInfo structure with a binddn and password.

EimPasswordProtect determines the level of password protection on the LDAP bind.

EIM PROTECT NO (0) The clear-text password is sent on the bind.

EIM PROTECT CRAM MD5 (1)

The protected password is sent on the bind. The server side must support cram-md5 protocol to send the protected password.

EIM PROTECT CRAM MD5 OPTIONAL (2)

The protected password is sent on the bind if

the cram-md5 protocol is supported. Otherwise, the clear-text password is sent.

For EIM_KERBEROS, the default logon credentials are used. The kerberos creds field must be NULL.

For EIM_CLIENT_AUTHENTICATION, the creds field is ignored. The ss1 field must point to a valid EimSSLInfo structure. The keyring field is required in the EimSSLInfo structure. It can be the name of a System SSL key database file or a RACF keyring name. The keyring pw field is required when the keyring is the name of a System SSL key database field. The certificateLabel field is optional. If it is NULL the default certificate in the keyring is used.

The structure layouts follow:

```
enum EimPasswordProtect {
    EIM PROTECT_NO,
    EIM PROTECT CRAM MD5,
    EIM PROTECT CRAM MD5 OPTIONAL
enum EimConnectType {
    EIM SIMPLE,
    EIM KERBEROS,
    EIM CLIENT AUTHENTICATION
};
typedef struct EimSimpleConnectInfo
     enum EimPasswordProtect protect;
     char * bindDn:
     char * bindPw;
} EimSimpleConnectInfo;
typedef struct EimSSLInfo
     char * keyring;
     char * keyring pw;
     char * certificateLabel;
} EimSSLInfo;
typedef struct EimConnectInfo
     enum EimConnectType type;
     union {
         gss cred id t * kerberos;
         EimSimpleConnectInfo simpleCreds;
     } creds:
   EimSSLInfo * ssl;
} EimConnectInfo;
```

description

(Input) Textual description for the new EIM domain entry. This parameter can be NULL.

eimrc

(Input/Output) The structure in which to return error code information. If the return value is not 0, EIM sets eimrc with additional information. This parameter can be NULL. For the format of the structure, see "EimRC -- EIM return code parameter" on page 95.

Related Information

See also the following:

- "eimChangeDomain" on page 119
- "eimDeleteDomain" on page 159
- "eimListDomains" on page 207

Authorization

EIM data

LDAP administrators have the authority to create an EIM domain.

z/OS authorization

The caller of the API must be APF-authorized.

Return Values

Return Value	Meaning		
0	Request was successful.	Request was successful.	
EACCES	Access denied. Not enough permissions to access data.		
	EIMERR_ACCESS (1)	Insufficient access to EIM data.	
	EIMERR_ZOS_NO_APF_AUTH (6001)		
		Job Step TCB is not APF-authorized.	
EBADDATA	eimrc is not valid.		
ECONVERT	Data conversion error.		
	EIMERR_DATA_CONVERSION (13)		
		(z/OS does not return this value.) Error occurred when converting data between code pages.	
EEXIST	EIM domain already exists.		
	EIMERR_DOMAIN_EXISTS (14)	EIM domain already exists in EIM.	

eimCreateDomain

	Return Value	Meaning	
	EINVAL	Input parameter was not valid.	
		EIMERR_CHAR_INVAL (21)	A restricted character was used in the object name.
			The following special characters are not allowed in registry names: , = + < > #; \ *
		EIMEDD CONN INVAL (E4)	
		EIMERR_CONN_INVAL (54)	Connection type is not valid.
 		EIMERR_NOT_SECURE (32)	The system is not configured to connect to a secure port. Connection type of EIM_CLIENT_AUTHENTICATION is not valid.
		EIMERR_PARM_REQ (34)	Missing required parameter. Please check the API documentation.
		EIMERR_PROTECT_INVAL (22)	The protect parameter in EimSimpleConnectInfo is not valid.
		EIMERR_PTR_INVAL (35)	(z/OS does not return this value.) Pointer parameter is not valid.
 		EIMERR_SSL_REQ (42)	The system is configured to connect to a secure port. EimSSLInfo is required.
		EIMERR_URL_NODN (45)	URL has no DN (required).
		EIMERR_URL_NODOMAIN (46)	URL has no domain (required).
		EIMERR_URL_NOHOST (47)	URL does not have a host.
		EIMERR_URL_NOTLDAP (49)	URL does not begin with Idap.
 		EIMERR_CRED_MUST_BE_NULL	The connection info parameter of the EIM API does not have a NULL value for the creds field in the connection info structure.
	ENOMEM	Unable to allocate required space.	
		EIMERR_NOMEM (27)	No memory available. Unable to allocate required space.
	ENOTSUP	Connection type is not supported.	
		EIMERR_CONN_NOTSUPP (12)	Connection type is not supported.
	EROFS	LDAP connection is for read-only. Need to connect to master.	
		EIMERR_URL_READ_ONLY (50)	LDAP connection can be made only to a replica LDAP server. Change the connection information and try the request again.
	EUNKNOWN	Unexpected exception.	
		EIMERR_LDAP_ERR (23)	Unexpected LDAP error.
		EIMERR_UNKNOWN (44)	Unknown error or unknown system state.

Example

The following example creates an EIM domain with the name of myEIMDomain. The distinguished name for the domain after it is created will be: "ibmeimDomainName=myEIMDomain,o=mycompany,c=us".

```
#include <eim.h>
#include <stdio.h>
#include <string.h>
int main(int argc, char *argv[])
    int
                  eimerr[200];
    char
    EimRC
                * err;
    char * 1dapURL =
       "ldap://eimsystem:389/ibm-eimDomainName=myEimDomain,o=mycompany,c=us";
    EimConnectInfo con;
    /* Set up connection information
                                                  */
    con.type = EIM_SIMPLE;
    con.creds.simpleCreds.protect = EIM_PROTECT_NO;
    con.creds.simpleCreds.bindDn = "cn=admin";
con.creds.simpleCreds.bindPw = "secret";
    con.ss1 = NULL;
    /* Set up error structure.
                                                  */
    memset(eimerr,0x00,200);
    err = (EimRC *)eimerr;
    err->memoryProvidedByCaller = 200;
     /* Create a new EIM domain
                                                    */
    if (0 != (rc = eimCreateDomain(ldapURL,
                                     con,
                                     NULL,
                                     err)))
        printf("Create domain error = %d", rc);
    return 0;
```

eimCreateHandle

Purpose

Allocates an EimHandle structure, which is used to identify the EIM connection and to maintain per-connection information. The EimHandle structure is passed on subsequent calls to other EIM operations.

Format

```
#include <eim.h>
```

Parameters

eim

(Output) The pointer to an EIM handle to return. This handle is input for other EIM APIs.

IdapURL

A NULL parameter indicates the IdapURL information is retrieved from a RACF profile. eimCreateHandle uses the LDAP host name and domain distinguished name stored in the profile to create the IdapURL. The eimCreateHandle retrieves the information from one of the following profiles in this order:

- 1. The LDAPBIND class profile associated with the caller's user profile
- 2. The IRR.EIM.DEFAULTS profile in the LDAPBIND class
- The system default profile, IRR.PROXY.DEFAULTS profile in the FACILITY class

This URL has the following format:

```
ldap://host:port/dn
ldaps://host:port/dn
```

host:port

Is the name of the host on which the EIM domain controller is running. (The port number is optional.)

dn Is the distinguished name of the domain with which to work.

Examples:

```
ldap://systemx:389/ibm-eimDomainName=myEimDomain,o=myCompany,c=us
```

Note: In contrast with 1dap, 1daps indicates that this host and port combination uses SSL and TLS.

eimrc

(Input/Output) The structure in which to return error code information. If the return value is not 0, EIM sets eimrc with additional information. This parameter can be NULL. For the format of the structure, see "EimRC -- EIM return code parameter" on page 95.

Related Information

See also the following:

"eimConnect" on page 140

- "eimConnectToMaster" on page 145
- "eimDestroyHandle" on page 164
- "eimGetAttribute" on page 175
- "eimSetAttribute" on page 267

Authorization

z/OS authorization

The caller of the API must be APF-authorized.

Return Values

Return Value	Meaning		
0	Request was successful.		
EACCES	CES Access denied. Not enough permissions to access data.		
	EIMERR_ZOS_NO_APF_AUTH (6001)		
		Job Step TCB is not APF-authorized.	
EBADDATA	eimrc is not valid.		
EBUSY	Unable to allocate internal system	object.	
	EIMERR_NOLOCK (26)	(z/OS does not return this value.) Unable to allocate internal system object.	
ECONVERT	Data conversion error.		
	EIMERR_DATA_CONVERSION (•	
		(z/OS does not return this value.) Error occurred when converting data between code pages.	
EINVAL	Input parameter was not valid.		
	EIMERR_PARM_REQ (34)	Missing required parameter. Please check the API documentation.	
	EIMERR_PTR_INVAL (35)	Pointer parameter is not valid.	
	EIMERR_URL_NODN (45)	URL has no DN (required).	
	EIMERR_URL_NODOMAIN (46)	URL has no domain (required).	
	EIMERR_URL_NOHOST (47)	URL does not have a host.	
	EIMERR_URL_NOTLDAP (49)	URL does not begin with Idap.	
EMVSSAFEXTRERR	SAF/RACF EXTRACT error.		
	EIMERR_ZOS_USER_XTR (6002)		
		RACROUTE REQUEST=EXTRACT error retrieving EIM configuration information from the callers's USER profile.	
	EIMERR_ZOS_XTR_EIM (6003)	RACROUTE REQUEST=EXTRACT error retrieving EIM information from a RACF profile.	
	EIMERR_ZOS_XTR_PROXY (600		
		RACROUTE REQUEST=EXTRACT error retrieving PROXY information from a RACF profile.	

eimCreateHandle

Return Value	Meaning	
EMVSSAF2ERR	SAF/RACF error. EIMERR_ZOS_XTR_DOMAINDN (6004) EIM domain distinguished name is missing.	
	EIMERR_ZOS_XTR_LDAPHOST	(6006) PROXY LDAP host is missing.
	EIMERR_ZOS_XTR_BINDDN (6007) PROXY bind distinguished name is	
ENOMEM	Unable to allocate required space.	
	EIMERR_NOMEM (27)	No memory available. Unable to allocate required space.
ENOSYS	EIM is not configured	
	EIMERR_NOTCONFIG (30)	EIM environment is not configured. On z/OS, issue RACF commands to correct the configuration error. Then try the request again.
EUNKNOWN	Unexpected exception.	
	EIMERR_LDAP_ERR (23)	Unexpected LDAP error.
	EIMERR_UNKNOWN (44)	Unknown error or unknown system state.

Example

The following example illustrates creating an EIM handle with an LDAP URL and using information stored in a RACF profile.

```
#include <eim.h>
```

```
int
              rc;
              eimerr[200];
char
EimRC
            * err;
EimHandle
              handle;
EimHandle
              handle2;
char * 1dapURL =
  "ldap://eimsystem:389/ibm-eimDomainName=myEimDomain,o=mycompany,c=us";
 /* Set up error structure.
                                            */
memset(eimerr,0x00,200);
err = (EimRC *)eimerr;
err->memoryProvidedByCaller = 200;
 /* Create a new eim handle using stored LDAP host and DomainDN in RACF profile */
rc = eimCreateHandle(&handle, NULL, err);
/* Create a new eim handle using a specified URL */
rc = eimCreateHandle(&handle2, ldapURL, err);
```

eimDeleteDomain

Purpose

Deletes the EIM domain information. If there are any registries or identifiers in the domain, then it cannot be deleted.

Format

```
#include <eim.h>
```

```
int eimDeleteDomain(char
                             * ldapURL,
                 EimConnectInfo connectInfo,
                 EimRC * eimrc)
```

Parameters

I

IdapURL

(Input) A uniform resource locator (URL) that contains the EIM host information. This parameter is required. This URL has the following format:

ldap://host:port/dn

or

ldaps://host:port/dn

host:port

Name of the host on which the EIM domain controller is running. (The port number is optional. If not specified, the default LDAP or LDAPS ports will be used.)

dn Distinguished name of the domain to delete.

Examples:

ldap://systemx:389/ibm-eimDomainName=myEimDomain,o=myCompany,c=us ldaps://systemy:636/ibm-eimDomainName=thisEimDomain,o=myCompany,c=us

Note: In contrast with 1dap, 1daps indicates that this host and port combination uses SSL and TLS.

connectInfo

(Input) Connect information. This parameter provides the information required to bind to LDAP. If the system is configured to connect to a secure port, EimSSLInfo is required.

For the EIM_SIMPLE connect type, the creds field should contain the EimSimpleConnectInfo structure with a binddn and password.

EimPasswordProtect determines the level of password protection on the LDAP bind.

EIM PROTECT NO (0) The clear-text password is sent on the bind.

EIM PROTECT CRAM MD5 (1)

The protected password is sent on the bind. The server side must support cram-md5 protocol to send the protected password.

EIM PROTECT CRAM MD5 OPTIONAL (2)

The protected password is sent on the bind if the cram-md5 protocol is supported. Otherwise, the clear-text password is sent.

1

1

For EIM_KERBEROS, the default logon credentials are used. The kerberos creds field must be NULL.

For EIM_CLIENT_AUTHENTICATION, the creds field is ignored. The ss1 field must point to a valid EimSSLInfo structure. The keyring field is required in the EimSSLInfo structure. It can be the name of a System SSL key database file or a RACF keyring name. The keyring_pw field is required when the keyring is the name of a System SSL key database field. The certificateLabel field is optional. If it is NULL the default certificate in the keyring is used.

The structure layouts follow:

```
enum EimPasswordProtect {
          EIM PROTECT NO,
          EIM PROTECT CRAM MD5,
          EIM PROTECT CRAM MD5 OPTIONAL
      };
      enum EimConnectType {
         EIM SIMPLE,
          EIM KERBEROS,
          EIM CLIENT AUTHENTICATION
      };
      typedef struct EimSimpleConnectInfo
           enum EimPasswordProtect protect;
           char * bindDn;
           char * bindPw;
      } EimSimpleConnectInfo;
      typedef struct EimSSLInfo
           char * keyring;
           char * keyring pw;
           char * certificateLabel;
      } EimSSLInfo;
      typedef struct EimConnectInfo
           enum EimConnectType type;
           union {
               gss cred id t * kerberos;
               EimSimpleConnectInfo simpleCreds;
           } creds;
         EimSSLInfo * ssl;
      } EimConnectInfo;
eimrc
```

(Input/Output) The structure in which to return error code information. If the return value is not 0, EIM sets eimrc with additional information. This parameter can be NULL. For the format of the structure, see "EimRC -- EIM return code parameter" on page 95.

Related Information

See also the following:

- "eimCreateDomain" on page 151
- "eimChangeDomain" on page 119
- "eimListDomains" on page 207

Authorization

EIM data

EIM access groups control access to EIM data. LDAP administrators also have access to EIM data. The access groups whose members have authority to the EIM data for this API follow:

• EIM administrator

z/OS authorization

The caller of the API must be APF-authorized.

Return Values

The following table lists the return values from the API. Following each return value is the list of possible values for the messageCatalogMessageID field in the eimrc parameter for that value.

Return Value	Meaning	
0	Request was successful.	
EACCES	Access denied. Not enough permissions to access data.	
	EIMERR_ACCESS (1)	Insufficient access to EIM data.
	EIMERR_ZOS_NO_APF_AUT	H (6001)
		Job Step TCB is not APF-authorized.
EBADDATA	eimrc is not valid.	
EBADNAME	EIM domain not found or insufficient access to EIM data.	
	EIMERR_NODOMAIN (24)	EIM domain not found or insufficient access to EIM data.
ECONVERT	Data conversion error.	
	EIMERR_DATA_CONVERSIO	N (13)
		(z/OS does not return this value.) Error occurred when converting data between code pages.

eimDeleteDomain

Return Value	Meaning	
EINVAL	Input parameter was not valid.	
	EIMERR_CONN_INVAL (54)	Connection type is not valid.
	EIMERR_NOT_SECURE (32)	The system is not configured to connect to a secure port. Connection type of EIM_CLIENT_AUTHENTICATION is not valid.
	EIMERR_PARM_REQ (34)	Missing required parameter. Please check the API documentation.
	EIMERR_PROTECT_INVAL (22)	The protect parameter in EimSimpleConnectInfo is not valid.
	EIMERR_PTR_INVAL (35)	$(z/OS\ does\ not\ return\ this\ value.)$ Pointer parameter is not valid.
	EIMERR_SSL_REQ (42)	The system is configured to connect to a secure port. EimSSLInfo is required.
	EIMERR_URL_NODN (45)	URL has no DN (required).
	EIMERR_URL_NODOMAIN (46)	URL has no domain (required).
	EIMERR_URL_NOHOST (47)	URL does not have a host.
	EIMERR_URL_NOTLDAP (49)	URL does not begin with Idap.
	EIMERR_CRED_MUST_BE_NUL	L (58) The connection info parameter of the EIM API does not have a NULL value for the creds field in the connection info structure.
ENOMEM	Unable to allocate required space.	
	EIMERR_NOMEM (27)	No memory available. Unable to allocate required space.
ENOTSAFE	Not safe to delete domain.	
	EIMERR_DOMAIN_NOTEMPTY (15) Cannot delete a domain when it has registries or identifiers.
ENOTSUP	Connection type is not supported.	
	EIMERR_CONN_NOTSUPP (12)	Connection type is not supported.
EROFS	LDAP connection is for read-only.	Need to connect to master.
	EIMERR_URL_READ_ONLY (50)	LDAP connection can be made only to a replica LDAP server. Change the connection information and try the request again.
EUNKNOWN	Unexpected exception.	
	EIMERR_LDAP_ERR (23)	Unexpected LDAP error.
	EIMERR_UNKNOWN (44)	Unknown error or unknown system state.

Example

The following example deletes the specified EIM domain information:

#include <eim.h> #include <string.h>

int main(int argc, char *argv[])

```
int
                                             rc;
                                             eimerr[200];
                              char
                              EimRC
                                           * err;
                              char * 1dapURL =
                                "ldap://eimsystem:389/ibm-eimDomainName=myEimDomain,o=mycompany,c=us";
                              EimConnectInfo con;
                               /* Set up connection information
                              con.type = EIM_SIMPLE;
con.creds.simpleCreds.protect = EIM_PROTECT_NO;
                              con.creds.simpleCreds.bindDn = "cn=admin";
                              con.creds.simpleCreds.bindPw = "secret";
                              con.ss1 = NULL;
                               /* Set up error structure.
                                                                           */
                              memset(eimerr,0x00,200);
                              err = (EimRC *)eimerr;
                              err->memoryProvidedByCaller = 200;
                              /* Delete this domain
                                                                           */
                              if (0 != (rc = eimDeleteDomain(ldapURL,
                                                               con,
                                                               err)))
                                  printf("Delete domain error = %d", rc);
                              return 0;
```

eimDestroyHandle

Purpose

Frees resources associated with the EimHandle and closes connections to the EIM domain controllers. This closes the EIM connection for this handle.

Format

```
#include <eim.h>
```

```
int eimDestroyHandle(EimHandle
                                    * eim,
                     EimRC
                                     * eimrc)
```

Parameters

eim

(Input) The EIM handle that a previous call to eimCreateHandle returns.

eimrc

(Input/Output) The structure in which to return error code information. If the return value is not 0, EIM sets eimrc with additional information. This parameter can be NULL. For the format of the structure, see "EimRC -- EIM return code parameter" on page 95.

Related Information

See also the following:

- "eimConnect" on page 140
- "eimConnectToMaster" on page 145
- · "eimCreateHandle" on page 156
- "eimGetAttribute" on page 175
- · "eimSetAttribute" on page 267

Authorization

z/OS authorization

The caller of the API must be APF-authorized.

Return Values

The following table lists the return values from the API. Following each return value is the list of possible values for the messageCatalogMessageID field in the eimrc parameter for that value.

Return Value	Meaning		
0	Request was successful.	Request was successful.	
EACCES	Access denied. Not enough pe	Access denied. Not enough permissions to access data.	
	EIMERR_ZOS_NO_APF_AUT	FH (6001) Job Step TCB is not APF-authorized.	
EBADDATA	eimrc is not valid.		
EBUSY	Unable to allocate internal sys	Unable to allocate internal system object.	
	EIMERR_NOLOCK (26)	(z/OS does not return this value.) Unable to allocate internal system object.	

Return Value	Meaning	
EINVAL	Input parameter was not valid.	
	EIMERR_HANDLE_INVAL (17)	EimHandle is not valid.
	EIMERR_PARM_REQ (34)	Missing required parameter. Please check the API documentation.
	EIMERR_PTR_INVAL (35)	(z/OS does not return this value.) Pointer parameter is not valid.
EUNKNOWN	Unexpected exception.	
	EIMERR_UNKNOWN (44)	Unknown error or unknown system state.

Example

The following example illustrates destroying an EIM handle:

#include <eim.h>

```
int
             rc;
char
             eimerr[200];
EimRC
           * err;
EimHandle * handle;
/* Set up error structure.
                                           */
memset(eimerr,0x00,200);
err = (EimRC *)eimerr;
err->memoryProvidedByCaller = 200;
/* Destroy the handle
                                           */
rc = eimDestroyHandle(handle, err);
```

eimErr2String

Purpose

Converts the EIM return code structure that an EIM function returns into a NULL-terminated character string that describes the error.

Format

```
#include <eim.h>
char * eimErr2String(EimRC * eimrc)
```

Parameters

eimrc

(Input) The structure in which to return error code information. For the format of the structure, see "EimRC -- EIM return code parameter" on page 95.

Authorization

z/OS authorization

#include <eim.h>

None.

Return Values

The following table lists the return values from the API. Following each return value is the list of possible values for the messageCatalogMessageID field in the *eimrc* parameter for that value.

Return Value	Meaning	
address of error string	Request was successful. (The caller is expected to free the error string.)	
NULL	Request was unsuccessful. The eimErr2String sets global errno. The errno can be set by catopen, catgets, catclose, or one of the following values:	
	EBADDATA	eimrc is not valid. No eimrc structure was provided or the eimrc is not large enough to be an eimrc structure.

Example

The following example converts an EIM RC into an error message and prints it.

eimErr2String

```
/* Convert the error structure to a message
                                                                    */
if (NULL == (message = eimErr2String(err)))
    printf("eimErr2String error = %s", strerror(errno));
else
    printf("EIM API Error Message: %s",message);
    free(message);
}
  ...
```

eimGetAssociatedIdentifiers

Purpose

Returns a list of the identifiers. Given a registry name and registry user name within that user registry, this API returns the EIM identifier associated with it. It is possible that more than one person is associated with a specific user name. This occurs when users share identities (and possibly passwords) within a single instance of a user registry. While this practice is not condoned, it does happen. This creates an ambiguous result.

Format

```
int eimGetAssociatedIdentifiers(EimHandle
                                                      * eim,
                              enum EimAssociationType associationType,
                               char
                                                     * registryName,
                                                     * registryUserName,
                               char
                               unsigned int
                                                      lengthOfListData,
```

EimList

EimRC

Parameters

eim

(Input) The EIM handle that a previous call to eimCreateHandle returns. A valid connection is required.

* listData,

* eimrc)

associationTvpe

#include <eim.h>

(Input) The type of association to retrieve. Valid values are:

EIM_ALL_ASSOC (0)

Retrieve all associations.

EIM TARGET (1)

Retrieve target associations.

EIM SOURCE (2)

Retrieve source associations.

EIM_SOURCE_AND_TARGET (3)

Retrieve source and target associations.

EIM_ADMIN (4)

Retrieve administrative associations.

registryName

(Input) The registry name for the lookup. If this string has a null value, the API uses the system default local registry name from the instorage copy of the registry name. Registry names are case-independent (meaning, not case-sensitive).

The following special characters are not allowed in registry names:

```
, = + < > # ; \ *
```

registryUserName

(Input) The registry user name for the lookup.

lengthOfListData

(Input) The number of bytes that the caller provides for the *listData* parameter. The minimum required size is 20 bytes.

listData

(Output) A pointer to the data to return. The EimList structure contains information about the returned data. The data returned is a linked list of eimIdentifier structures. The firstEntry is used to get to the first EimIdentifier structure in the linked list. The number of complete Eimldentifier structures is returned in entriesReturned. The bytesReturned variable has the number of bytes the API used for the returned entries. If the number of entries returned is less than the number of entries available, the returned data contains as many complete EimIdentifier structures as will fit. It can also contain a partial EimIdentifier structure. The EimList structure follows:

```
typedef struct EimList
                                       /* Number of bytes actually returned
      unsigned int bytesReturned:
                                        by the API
      unsigned int bytesAvailable;
                                       /* Number of bytes of available data
                                        that could have been returned by
                                        the API
      unsigned int entriesReturned;
                                       /* Number of entries actually
                                        returned by the API
      unsigned int entriesAvailable;
                                       /* Number of entries available to be
                                        returned by the API
      unsigned int firstEntry;
                                       /* Displacement to the first linked
                                        list entry. This byte offset is
                                        relative to the start of the
                                        EimList structure.
  } EimList;
The EimIdentifier structure follows:
```

```
typedef struct EimIdentifier
    unsigned int nextEntry;
                                    /* Displacement to next entry. This
                                    byte offset is relative to the
                                    start of this structure
   EimListData uniquename;
                                    /* Unique name
                                                                      */
   EimListData description;
                                    /* Description
                                                                      */
   EimListData entryUUID;
                                    /* UUID
                                   /* EimIdentifierName sublist
   EimSubList names;
   EimSubList additionalInfo;
                                   /* EimAddlInfo sublist
} EimIdentifier;
```

Identifiers might have defined several name attributes as well as several additional information attributes. In the EimIdentity structure, the name EimSubList gives addressability to a linked list of EimIdentifierName structures:

```
typedef struct EimIdentifierName
   unsigned int nextEntry;
                                    /* Displacement to next entry. This
                                     byte offset is relative to the
                                     start of this structure
   EimListData name;
                                    /* Name
                                                                       */
} EimIdentifierName;
```

The additionalInfo EimSubList gives addressability to a linked list of EimAddIInfo structures. The EimAddInfo structure follows:

```
typedef struct EimAddlInfo
                                    /* Displacement to next entry. This
   unsigned int nextEntry;
                                     byte offset is relative to the
                                     start of this structure
    EimListData addlInfo;
                                    /* Additional info
                                                                       */
} EimAddlInfo;
```

The EimSubList structure follows:

eimGetAssociatedIdentifiers

```
typedef struct EimSubList
      unsigned int listNum;
                                       /* Number of entries in the list */
                                       /* Displacement to sublist. This
      unsigned int disp;
                                        byte offset is relative to the
                                        start of the parent structure, i.e.
                                        the structure containing this
                                        structure.
  } EimSubList;
The EimListData structure follows:
   typedef struct EimListData
      unsigned int length;
                                       /* Length of data
                                       /* Displacement to data. This byte
      unsigned int disp;
                                        offset is relative to the start of
                                        the parent structure, i.e. the
                                        structure containing this
                                        structure.
                                                                         */
  } EimListData
```

eimrc

(Input/output) The structure in which to return error code information. If the return value is not 0, EIM sets eimrc with additional information. This parameter can be NULL. For the format of the structure, see "EimRC -- EIM return code parameter" on page 95.

Related Information

See also the following:

- "eimAddIdentifier" on page 111
- "eimChangeldentifier" on page 124
- · "eimListIdentifiers" on page 214
- "eimRemoveldentifier" on page 259

Authorization

EIM data

EIM access groups control access to EIM data. LDAP administrators also have access to EIM data. The access groups whose members have authority to the EIM data for this API follow:

- · EIM administrator
- EIM registries administrator
- EIM identifiers administrator
- EIM mapping-lookup authority
- EIM registry X administrator

The returned list contains only the information that the user has authority to access.

z/OS authorization

The caller of the API must be APF-authorized.

Return Values

The following table lists the return values from the API. Following each return value is the list of possible values for the messageCatalogMessageID field in the eimrc parameter for that value.

eimGetAssociatedIdentifiers

Return Value	Meaning	
0	Request was successful.	
EACCES	Access denied. Not enough perm	nissions to access data.
	EIMERR_ZOS_NO_APF_AUTH	
		Job Step TCB is not APF-authorized.
EBADDATA	eimrc is not valid.	
EBADNAME	Registry not found or insufficient	access to EIM data.
	EIMERR_NOREG (28)	EIM registry not found or insufficient access to EIM data.
EBUSY	Unable to allocate internal system	n object.
	EIMERR_NOLOCK (26)	(z/OS does not return this value.) Unable to allocate internal system object.
ECONVERT	Data conversion error.	
	EIMERR_DATA_CONVERSION	(13) (z/OS does not return this value.) Error occurred when converting data between code pages.
EINVAL	Input parameter was not valid.	
	EIMERR_ASSOC_TYPE_INVAL	·
		Association type is not valid.
	EIMERR_EIMLIST_SIZE (16)	Length of EimList is not valid. EimList must be at least 20 bytes in length.
	EIMERR_HANDLE_INVAL (17)	EimHandle is not valid.
	EIMERR_PARM_REQ (34)	Missing required parameter. Please check the API documentation.
	EIMERR_PTR_INVAL (35)	(z/OS does not return this value.) Pointer parameter is not valid.
	EIMERR_SPACE (41)	Unexpected error accessing parameter.
ENOMEM	Unable to allocate required space	9.
	EIMERR_NOMEM (27)	No memory available. Unable to allocate required space.
ENOTCONN	LDAP connection has not been made.	
	EIMERR_NOT_CONN (31)	Not connected to LDAP. Use the eimConnect API and try the request again.
ENOSYS	EIM is not configured	
	EIMERR_NOTCONFIG (30)	(Only z/OS returns this value.) EIM environment is not configured. On z/OS, issue RACF commands to correct the configuration error instead of using eimSetConfiguration. Then try the request again.
EUNKNOWN	Unexpected exception.	
	EIMERR_LDAP_ERR (23)	Unexpected LDAP error.
	EIMERR_UNEXP_OBJ_VIOLAT	ION (56) Unexpected object violation.
	EIMERR_UNKNOWN (44)	Unknown error or unknown system state.
	LIMETIT ON CONTACTOR	Officiowit effor of ultrilowit system state.

Example

The following example lists all of the identiifers associated with the registry, MyRegistry, and a user of carolb.

```
#include <eim.h>
#include <stddef.h>
#include <stdio.h>
#include <stdlib.h>
void printListResults(EimList * list);
void printSubListData(char * fieldName, void * entry, int offset);
void printListData(char * fieldName, void * entry, int offset);
int main(int argc, char *argv[])
    int
                   rc;
    char
                   eimerr[200];
    EimRC
                * err;
    EimHandle
                  handle;
    EimConnectInfo con;
    char
                * 1dapHost =
      "ldap://eimsystem:389/ibm-eimDomainName=myEimDomain,o=mycompany,c=us";
                 listData[1000];
                * list = (EimList * ) listData;
    EimList
   /* Set up error structure.
   memset(eimerr,0x00,200);
    err = (EimRC *)eimerr;
    err->memoryProvidedByCaller = 200;
   con.type = EIM SIMPLE;
    con.creds.simpleCreds.protect = EIM PROTECT NO;
    con.creds.simpleCreds.bindDn = "cn=admin";
    con.creds.simpleCreds.bindPw = "secret";
    con.ss1 = NULL;
    /* Create handle with specified LDAP URL
    if (0 != (rc = eimCreateHandle(&handle,
                                   ldapHost,
                                   err))) {
        printf("Create handle error = %d\n", rc);
        return -1;
    }
    /* Connect with specified credentials
   if (0 != (rc = eimConnect(&handle,
                              err))) {
        printf("Connect error = %d\n", rc);
        eimDestroyHandle(&handle, err);
        return -1;
    }
    /* Get associated identifiers
    if (0 != (rc = eimGetAssociatedIdentifiers(&handle,
                                                EIM_ALL_ASSOC,
                                                "MyRegistry",
                                                "carolb",
                                                1000,
                                               list,
                                               err)))
        printf("Get Associated Identifers error = %d\n", rc);
        eimDestroyHandle(&handle, err);
        return -1;
```

```
/* Print the results
    printListResults(list);
    /* Destroy the handle
                                                  */
    rc = eimDestroyHandle(&handle, err);
    return 0;
}
void printListResults(EimList * list)
    int i;
    EimIdentifier * entry;
    printf("
                        \n");
    printf("
               bytesReturned
                                 = %d\n", list->bytesReturned);
    printf("
               bytesAvailable = %d\n", list->bytesAvailable);
    printf(" entriesReturned = %d\n", list->entriesReturned);
printf(" entriesAvailable = %d\n", list->entriesAvailable);
    printf("\n");
    entry = (EimIdentifier *)((char *)list + list->firstEntry);
    for (i = 0; i < list->entriesReturned; i++)
        printf("\n");
        printf("=======\n");
        printf("Entry %d.\n", i);
        /* Print out results */
        printListData("Unique name",
                       entry,
                       offsetof(EimIdentifier, uniquename));
        printListData("description",
                       entry,
                       offsetof(EimIdentifier, description));
        printListData("entryUUID",
                       entry,
                       offsetof(EimIdentifier, entryUUID));
        printSubListData("Names",
                          entry,
                          offsetof(EimIdentifier, names));
        printSubListData("Additional Info",
                          entry,
                          offsetof(EimIdentifier, additionalInfo));
        /* advance to next entry */
        entry = (EimIdentifier *)((char *)entry + entry->nextEntry);
    printf("\n");
void printSubListData(char * fieldName, void * entry, int offset)
    int i;
    EimSubList * subList;
    EimAddlInfo * subentry;
    /* Address the EimSubList object */
    subList = (EimSubList *)((char *)entry + offset);
    if (subList->listNum > 0)
        subentry = (EimAddlInfo *)((char *)entry + subList->disp);
        for (i = 0; i < subList->listNum; i++)
            /* Print out results */
            printListData(fieldName,
```

```
subentry,
                           offsetof(EimAddlInfo, addlInfo));
            /* advance to next entry */
            subentry = (EimAddlInfo *)((char *)subentry +
                                         subentry->nextEntry);
        }
    }
void printListData(char * fieldName, void * entry, int offset)
    EimListData * listData;
    char * data;
    int dataLength;
    printf("
               %s = ",fieldName);
    /* Address the EimListData object */
    listData = (EimListData *)((char *)entry + offset);
    /* Print out results */
    data = (char *)entry + listData->disp;
dataLength = listData->length;
    if (dataLength > 0)
        printf("%.*s\n",dataLength, data);
    else
        printf("Not found.\n");
```

eimGetAttribute

Purpose

Gets attributes for this EIM handle. If the host system for the EIM domain is a replica LDAP server, the handle master attributes contain the host system information for the master LDAP server. If the host system for the EIM domain is a master (meaning it is writable) LDAP server, the HOST, PORT and SECPORT handle attributes and master handle attributes have the same values.

Format

#include <eim.h>

```
int eimGetAttribute(EimHandle
                                     * eim,
                   enum EimHandleAttr attrName,
                   unsigned int
                                     lengthOfEimAttribute,
                   EimAttribute
                                     * attribute,
                   EimRC
                                     * eimrc)
```

Parameters

I

eim

(Input) The EIM handle that a previous call to eimCreateHandle returns.

attrName

(Input) The name of the attribute to retrieve. The following values are valid:

EIM_HANDLE_CCSID (0) (z/OS does not support this value.) This is the coded character set identifier (CCSID) of character data that the caller of EIM APIs

> passes with the specified EimHandle. The returned field is a 4-byte integer.

EIM_HANDLE_DOMAIN (1) The EIM domain name.

EIM HANDLE HOST (2) The host system for the EIM domain.

EIM HANDLE PORT (3) The port for the EIM connection. The returned

field is a 4-byte integer.

Security type for this connection. The returned **EIM_HANDLE_SECPORT (4)** field is a 4-byte integer. Possible values are:

> 0 Non-SSL

1 Port uses SSL

EIM_HANDLE_MASTER_HOST (5)

If the EIM_HANDLE_HOST is a replica LDAP server, this value indicates the master LDAP server.

EIM_HANDLE_MASTER_PORT (6)

If the EIM_HANDLE_HOST is a replica LDAP server, this value indicates the port for the master LDAP server. The returned field is a 4-byte integer.

EIM_HANDLE_MASTER_SECPORT (7)

If the EIM_HANDLE_HOST is a replica LDAP server, this value indicates the security type for I

the master LDAP server. The returned field is a 4-byte integer. Possible values are:

Non-SSL

Port uses SSL

lengthOfEimAttribute

(Input) The number of bytes the caller provides for the attribute information. The minimum size required is 16 bytes.

attribute

(Output) A pointer to the data to return. The EimAttribute structure contains information about the returned data. The API returns as much data as space has been provided. The EimAttribute structure follows:

```
typedef struct EimAttribute
    unsigned int bytesReturned; /* Number of bytes actually returned
                                 by the API
    unsigned int bytesAvailable;/* Number of bytes of available data
                                 that could have been returned by
                                 the API
    EimListData attribute;
                                /* handle attribute
} EimAttribute;
```

The EimListData structure follows:

```
typedef struct EimListData
    unsigned int length;
                                /* Length of data
    unsigned int disp;
                                /* Displacement to data. This byte
                                 offset is relative to the start of
                                 the parent structure, i.e. the
                                 structure containing this
                                                                  */
                                 structure.
} EimListData;
```

eimrc

(Input/Output) The structure in which to return error code information. If the return value is not 0, EIM sets eimrc with additional information. This parameter can be NULL. For the format of the structure, see "EimRC -- EIM return code parameter" on page 95.

Related Information

See also the following:

- "eimConnect" on page 140
- "eimConnectToMaster" on page 145
- "eimCreateHandle" on page 156
- "eimDestroyHandle" on page 164
- "eimSetAttribute" on page 267

Authorization

z/OS authorization

The caller of the API must be APF-authorized.

Return Values

The following table lists the return values from the API. Following each return value is the list of possible values for the messageCatalogMessageID field in the eimrc parameter for that value.

Return Value	Meaning		
0	Request was successful.		
EACCES	Access denied. Not enough perm	Access denied. Not enough permissions to access data.	
	EIMERR_ACCESS (1)	Insufficient access to EIM data.	
	EIMERR_ZOS_NO_APF_AUTH	•	
		Job Step TCB is not APF-authorized.	
EBADDATA	eimrc is not valid.	eimrc is not valid.	
EBUSY	Unable to allocate internal system	n object.	
	EIMERR_NOLOCK (26)	(z/OS does not return this value.) Unable to allocate internal system object.	
ECONVERT	Data conversion error.		
	EIMERR_DATA_CONVERSION (
		(z/OS does not return this value.) Error occurred when converting data between code pages.	
EINVAL	Input parameter was not valid.		
	EIMERR_ATTR_INVAL (5)	Attribute name is not valid.	
	EIMERR_ATTRIB_SIZE (53)	Length of EimAttribute is not valid.	
	EIMERR_HANDLE_INVAL (17)	EimHandle is not valid.	
	EIMERR_PARM_REQ (34)	Missing required parameter. Please check the API documentation.	
	EIMERR_PTR_INVAL (35)	(z/OS does not return this value.) Pointer parameter is not valid.	
	EIMERR_SPACE (41)	Unexpected error accessing parameter.	
ENOMEM	Unable to allocate required space	9.	
	EIMERR_NOMEM (27)	No memory available. Unable to allocate required space.	
ENOTCONN	LDAP connection has not been m	nade.	
	EIMERR_NOT_CONN (31)	Not connected to LDAP. Use the eimConnect API and try the request again.	
ENOTSUP	Attribute is not supported.		
	EIMERR_ATTR_NOTSUPP (6)	Attribute not supported.	
EUNKNOWN	Unexpected exception.		
	EIMERR_LDAP_ERR (23)	Unexpected LDAP error.	
	EIMERR_UNKNOWN (44)	Unknown error or unknown system state.	

Example

The following example gets the distiguished name (DN) of the domain for the given EIM handle:

```
#include <eim.h>
#include <string.h>
#include <stdio.h>
   int
                 rc;
   char
                eimerr[200];
   EimRC
               * err;
```

```
EimHandle
             handle;
char
            * data;
        * listData[1000];
char
EimAttribute * list = (EimAttribute *) listData;
/* Set up error structure.
                                            */
memset(eimerr, 0x00, 200);
err = (EimRC *)eimerr;
err->memoryProvidedByCaller = 200;
/* Get EIM domain name
if (0 != (rc = eimGetAttribute(&handle,
                               EIM_HANDLE_DOMAIN,
                               1000,
                               list,
                               err))) {
    char * errorString;
    if (NULL != (errorString = eimErr2String(Err))) {
       printf("Get Attribute error = %d - %s\n", rc, errorString);
       free(errorString);
       printf("Get Attribute error = %d - %s\n", rc, strerror(rc));
} else {
    data = (char * )list + list->attribute.disp;
    printf("Domain name = %s.\n", data);
```

eimGetRegistryNameFromAlias

Purpose

Returns a list of registry names that match the search criteria that aliasType and aliasValue specify.

Format

```
#include <eim.h>
int eimGetRegistryNameFromAlias(EimHandle
                                            * eim,
                                            * aliasType,
                              char
                                            * aliasValue,
                              unsigned int lengthOfListData,
                              EimList
                                            * listData,
                              EimRC
                                            * eimrc)
```

Parameters

eim

(Input) The EIM handle that a previous call to eimCreateHandle returns. A valid connection is required.

aliasType

(Input) The type of alias for which to search. For a list of predefined alias types, see page 84.

aliasValue

(Input) The value of the alias to use for this search.

IengthOfListData

(Input) The number of bytes the caller provides for the listData parameter. The minimum size required is 20 bytes.

listData

(Output) A pointer to the data to return. The EimList structure contains information about the returned data. The data returned is a linked list of EimRegistryName structures. The firstEntry is used to get to the first EimRegistryName structure in the linked list. The number of completed EimRegistryName structures is returned in entriesReturned. The bytesReturned variable has the number of bytes the API used for the returned entries. If the number of entries returned is less than the number of entries available, the returned data contains as many complete EimRegistryName structures as will fit. It can also contain a partial EimRegistryName structure. The EimList structure follows:

```
typedef struct EimList
   unsigned int bytesReturned;
                                    /* Number of bytes actually returned
                                    by the API
   unsigned int bytesAvailable;
                                    /* Number of bytes of available data
                                     that could have been returned by
                                     the API
                                    /* Number of entries actually
   unsigned int entriesReturned;
                                    returned by the API
   unsigned int entriesAvailable; /* Number of entries available to be
                                    returned by the API
   unsigned int firstEntry;
                                   /* Displacement to the first linked
```

```
list entry. This byte offset is
                                       relative to the start of the
                                       EimList structure.
                                                                         */
  } EimList;
The EimRegistryName structure follows:
   typedef struct EimRegistryName
       unsigned int nextEntry;
                                      /* Displacement to next entry. This
                                      byte offset is relative to the
                                       start of this structure
      EimListData name;
                                      /* Name
  } EimRegistryName;
The EimListData structure follows:
   typedef struct EimListData
                                      /* Length of data
      unsigned int length;
                                      /* Displacement to data. This byte
      unsigned int disp;
                                       offset is relative to the start of
                                       the parent structure, i.e. the
                                       structure containing this
                                       structure.
                                                                         */
  } EimListData;
```

eimrc

(Input/Output) The structure in which to return error code information. If the return value is not 0, EIM sets eimrc with additional information. This parameter can be NULL. For the format of the structure, see "EimRC -- EIM return code parameter" on page 95.

Related Information

See also the following:

- "eimChangeRegistryAlias" on page 132
- · "eimListRegistryAliases" on page 228

Authorization

EIM data

EIM access groups control access to EIM data. LDAP administrators also have access to EIM data. The access groups whose members have authority to the EIM data for this API follow:

- EIM administrator
- EIM registries administrator
- EIM identifiers administrator
- EIM registry X administrator
- EIM mapping lookup

The returned list contains only the information that the user has authority to access, meaning it could be empty.

z/OS authorization

The caller of the API must be APF-authorized.

Return Values

The following table lists the return values from the API. Following each return value is the list of possible values for the messageCatalogMessageID field in the eimrc parameter for that value.

Return Value	Meaning	
0	Request was successful.	
EACCES	Access denied. Not enough permissions to access data.	
	EIMERR_ZOS_NO_APF_AUTH (Job Step TCB is not APF-authorized.
EBADDATA	eimrc is not valid.	
EBUSY	Unable to allocate internal system	object.
	EIMERR_NOLOCK (26)	(z/OS does not return this value.) Unable to allocate internal system object.
ECONVERT	Data conversion error.	
	EIMERR_DATA_CONVERSION (
		(z/OS does not return this value.) Error occurred when converting data between code pages.
EINVAL	Input parameter was not valid.	
	EIMERR_EIMLIST_SIZE (16)	Length of EimList is not valid. EimList must be at least 20 bytes in length.
	EIMERR_HANDLE_INVAL (17)	EimHandle is not valid.
	EIMERR_PARM_REQ (34)	Missing required parameter. Please check the API documentation.
	EIMERR_PTR_INVAL (35)	(z/OS does not return this value.) Pointer parameter is not valid.
	EIMERR_SPACE (41)	Unexpected error accessing parameter.
ENOMEM	Unable to allocate required space	
	EIMERR_NOMEM (27)	No memory available. Unable to allocate required space.
ENOTCONN	LDAP connection has not been m	ade.
	EIMERR_NOT_CONN (31)	Not connected to LDAP. Use either the eimConnect or eimConnectToMaster API and try the request again.
EUNKNOWN	Unexpected exception.	
	EIMERR_LDAP_ERR (23)	Unexpected LDAP error.
	EIMERR_UNKNOWN (44)	Unknown error or unknown system state.

Example

The following example gets the registry name from the specified alias:

```
#include <eim.h>
#include <stddef.h>
#include <stdio.h>
#include <stdlib.h>
void printListResults(EimList * list);
void printListData(char * fieldName, void * entry, int offset);
int main(int argc, char *argv[])
   int
                  rc;
   char eimer
EimRC * err;
                eimerr[200];
   EimHandle
                handle;
```

eimGetRegistryNameFromAlias

```
EimConnectInfo con;
                 * 1dapHost =
      "ldap://eimsystem:389/ibm-eimDomainName=myEimDomain,o=mycompany,c=us";
                 listData[1000];
    char
    EimList
                 * list = (EimList * ) listData;
                                                  */
    /* Set up error structure.
    memset(eimerr,0x00,200);
    err = (EimRC *)eimerr;
    err->memoryProvidedByCaller = 200;
    con.type = EIM SIMPLE;
    con.creds.simpleCreds.protect = EIM PROTECT NO;
    con.creds.simpleCreds.bindDn = "cn=admin";
    con.creds.simpleCreds.bindPw = "secret";
    con.ss1 = NULL;
    /* Create handle with specified LDAP URL
    if (0 != (rc = eimCreateHandle(&handle,
                                    1dapHost,
                                    err))) {
         printf("Create handle error = %d\n", rc);
         return -1;
    }
    /* Connect with specified credentials
                                                  */
    if (0 != (rc = eimConnect(&handle,
                               con,
                               err))) {
         printf("Connect error = %d\n", rc);
         eimDestroyHandle(&handle, err);
         return -1;
    }
    /* Get all aliases for the registry
                                                  */
    if (0 != (rc = eimGetRegistryNameFromAlias(&handle,
                                                 EIM ALIASTYPE DNS,
                                                 "Clueless",
                                                 1000,
                                                 list,
                                                 err)))
    {
        printf("List registry aliases error = %d\n", rc);
        eimDestroyHandle(&handle, err);
        return -1;
    /* Print the results
                                                  */
    printListResults(list);
    rc = eimDestroyHandle(&handle, err);
    return 0;
void printListResults(EimList * list)
    int i;
    EimRegistryName * entry;
    printf("
                       \n");
    printf("
               bytesReturned
                               = %d\n", list->bytesReturned);
    printf("
               bytesAvailable = %d\n", list->bytesAvailable);
               entriesReturned = %d\n", list->entriesReturned);
entriesAvailable = %d\n", list->entriesAvailable);
    printf("
    printf("
    printf("\n");
```

}

eimGetRegistryNameFromAlias

```
entry = (EimRegistryName *)((char *)list + list->firstEntry);
    for (i = 0; i < list->entriesReturned; i++)
        /* Print out results */
       printListData("Registry Name",
                      offsetof(EimRegistryName, name));
        /* advance to next entry */
        entry = (EimRegistryName *)((char *)entry + entry->nextEntry);
   printf("\n");
void printListData(char * fieldName, void * entry, int offset)
    EimListData * listData;
    char * data;
   int dataLength;
   printf("
                %s = ",fieldName);
    /* Address the EimListData object */
   listData = (EimListData *)((char *)entry + offset);
    /* Print out results */
    data = (char *)entry + listData->disp;
    dataLength = listData->length;
    if (dataLength > 0)
       printf("%.*s\n",dataLength, data);
       printf("Not found.\n");
}
```

eimGetTargetFromIdentifier

Purpose

Gets the target identity or identities for the specified registry that are associated with the specified EIM identifier.

Format

Parameters

eim

(Input) The EIM handle that a previous call to eimCreateHandle returns. A valid connection is required.

idName

(Input) A structure that contains the name of the identifier for this lookup operation. The layout of the EimIdentifierInfo structure follows:

```
enum EimIdType {
   EIM UNIQUE NAME,
   EIM ENTRY UUID,
   EIM NAME
};
typedef struct EimIdentifierInfo
   union {
               * uniqueName:
       char
                * entryUUID;
       char
       char
                * name;
   } id;
    enum EimIdType
                         idtype;
} EimIdentifierInfo;
```

idtype

The idtype in the EimIdentifierInfo structure indicates which identifier name has been provided. EIM_UNIQUE_NAME and EIM_ENTRY_UUID find at most one matching identifier. EIM_NAME results in an error if your EIM domain has more than one identifier containing the same name.

targetRegistryName

(Input) The target registry for this lookup operation. A null value for the string causes the sevice to use the system default local registry name from the instorage copy of the registry name.

additionalInfo

(Input) Additional information that is selection criteria for this operation. This can be a NULL string (for example, ""). This filter data can contain the wildcard character, an asterisk (*). This field can be repeated and can contain more than one value.

eimGetTargetFromIdentifier

IengthOfListData

(Input) The number of bytes the caller provides for the *listData* parameter. The minimum size required is 20 bytes.

listData

(Output) A pointer to the data to return. The EimList structure contains information about the returned data. The data returned is a linked list of EimTargetIdentity structures. The firstEntry is used to get to the first EimTargetIdentity structure in the linked list. The number of completed EimTargetIdentity structures is returned in entriesReturned. The bytesReturned variable has the number of bytes the API used for the returned entries. If the number of entries returned is less than the number of entries available, the returned data contains as many complete EimTargetIdentity structures as will fit. It can also contain a partial EimTargetIdentity structure. The EimList structure follows:

```
typedef struct EimList
       unsigned int bytesReturned;
                                       /* Number of bytes actually returned
                                        by the API.
       unsigned int bytesAvailable;
                                       /* Number of bytes of available data
                                        that could have been returned by
                                        the API.
       unsigned int entriesReturned;
                                       /* Number of entries actually
                                        returned by the API.
       unsigned int entriesAvailable; /* Number of entries available to be
                                        returned by the API.
       unsigned int firstEntry;
                                       /* Displacement to the first linked
                                        list entry. This byte offset is
                                        relative to the start of the
                                        EimList structure.
   } EimList;
The EimTargetIdentity structure follows:
   typedef struct EimTargetIdentity
                                       /* Displacement to next entry. This
       unsigned int nextEntry;
                                        byte offset is relative to the
                                        start of this structure.
       EimListData userName;
                                       /* User name
                                                                          */
   } EimTargetIdentity;
The EimListData structure follows:
   typedef struct EimListData
                                       /* Length of data
       unsigned int length;
       unsigned int disp;
                                       /* Displacement to data. This byte
                                        offset is relative to the start of
                                        the parent structure, i.e. the
                                        structure containing this
                                                                         */
                                        structure.
   } EimListData;
```

(Input/Output) The structure in which to return error code information. If the return value is not 0, EIM sets eimrc with additional information. This parameter can be NULL. For the format of the structure, see "EimRC -- EIM return code

Related Information

See also the following:

parameter" on page 95.

"eimGetTargetFromSource" on page 190

Authorization

EIM data

EIM access groups control access to EIM data. LDAP administrators also have access to EIM data. The access groups whose members have authority to the EIM data for this API follow:

- · EIM administrator
- · EIM registries administrator
- · EIM identifiers administrator
- EIM registry X administrator
- EIM mapping-lookup

The list returned contains only the information that the user has authority to access.

z/OS authorization

The caller of the API must be APF-authorized.

Return Values

The following table lists the return values from the API. Following each return value is the list of possible values for the messageCatalogMessageID field in the eimrc parameter for that value.

Return Value	Meaning	
0	Request was successful.	
EACCES	Access denied. Not enough permissions to access data.	
	EIMERR_ZOS_NO_APF_AUTH (5001) Job Step TCB is not APF-authorized.
EBADDATA	eimrc is not valid.	oob step 10b is not At 1 -authorized.
EBADNAME	Registry or identifier not found or insufficient access to EIM data.	
	EIMERR_IDNAME_AMBIGUOUS (20) More than one EIM identifier was found that matches the requested Identifier name.	
	EIMERR_NOIDENTIFIER (25)	EIM identifier not found or insufficient access to EIM data.
	EIMERR_NOREG (28)	EIM registry not found or insufficient access to EIM data.
EBUSY	Unable to allocate internal system	object.
	EIMERR_NOLOCK (26)	(z/OS does not return this value.) Unable to allocate internal system object.
ECONVERT	Data conversion error.	
	EIMERR_DATA_CONVERSION (1	(z/OS does not return this value.) Error occurred when converting data between code pages.

Return Value	Meaning		
EINVAL	Input parameter was not valid.		
	EIMERR_EIMLIST_SIZE (16)	Length of EimList is not valid. EimList must be at least 20 bytes in length.	
	EIMERR_HANDLE_INVAL (17)	EimHandle is not valid.	
	EIMERR_IDNAME_TYPE_INVAI	L (52) The EimIdType value is not valid.	
	EIMERR_PARM_REQ (34)	Missing required parameter. Please check the API documentation.	
	EIMERR_PTR_INVAL (35)	(z/OS does not return this value.) Pointer parameter is not valid.	
	EIMERR_SPACE (41)	Unexpected error accessing parameter.	
EMVSERR	An MVS environment or internal error has occurred.		
	EIMERR_ZOS_DATA_CONVER	SION (6011) Error occurred when converting data between code pages.	
ENOMEM	Unable to allocate required space	e.	
	EIMERR_NOMEM (27)	No memory available. Unable to allocate required space.	
ENOSYS	EIM is not configured		
	EIMERR_NOTCONFIG (30)	(Only z/OS returns this value.) EIM could not locate the registry name.	
ENOTCONN	LDAP connection has not been made.		
	EIMERR_NOT_CONN (31)	Not connected to LDAP. Use the eimConnect API and try the request again.	
EUNKNOWN	Unexpected exception.		
	EIMERR_LDAP_ERR (23)	Unexpected LDAP error.	
	EIMERR_UNEXP_OBJ_VIOLAT	ION (56) Unexpected object violation.	
	EIMERR_UNKNOWN (44)	Unknown error or unknown system state.	

Example

The following example gets the list of users in the target registry, MyRegistry, that is associated with the specified identifier:

```
#include <eim.h>
#include <stddef.h>
#include <stdio.h>
#include <stdlib.h>
void printListResults(EimList * list);
void printListData(char * fieldName, void * entry, int offset);
int main(int argc, char *argv[])
   int
                   rc;
   char
                   eimerr[200];
   EimRC
                * err;
   EimHandle
                   handle;
   EimConnectInfo con;
```

eimGetTargetFromIdentifier

```
* ldapHost =
    char
      "ldap://eimsystem:389/ibm-eimDomainName=myEimDomain,o=mycompany,c=us";
    char
                     listData[4000];
                    * list = (EimList * ) listData;
    EimList
    EimIdentifierInfo x;
                                                */
    /* Set up error structure.
   Memset(eimerr, 0x00, 200);
    err = (EimRC *)eimerr;
    err->memoryProvidedByCaller = 200;
    con.type = EIM SIMPLE;
   con.creds.simpleCreds.protect = EIM PROTECT NO;
    con.creds.simpleCreds.bindDn = "cn=admin";
   con.creds.simpleCreds.bindPw = "secret";
   con.ss1 = NULL;
    /* Create handle with specified LDAP URL
   if (0 != (rc = eimCreateHandle(&handle,
                                   1dapHost,
                                   err))) {
       printf("Create handle error = %d\n", rc);
       return -1;
    }
    /* Connect with specified credentials
    if (0 != (rc = eimConnect(&handle,
                              con,
                              err))) {
        printf("Connect error = %d\n", rc);
       eimDestroyHandle(&handle, err);
       return -1;
    }
    /* Set up identifier information
                                                */
    x.idtype = EIM_UNIQUE_NAME;
   x.id.uniqueName = "mjones";
    if (0 != (rc = eimGetTargetFromIdentifier(&handle,
                                              "MyRegistry",
                                              NULL,
                                              4000,
                                              list,
                                              err)))
       printf("Get Target from identifier error = %d\n", rc);
       eimDestroyHandle(&handle, err);
       return -1;
   printListResults(list);
    /* Destroy the handle
                                                */
   rc = eimDestroyHandle(&handle, err);
   return 0;
void printListResults(EimList * list)
    int i;
   EimTargetIdentity * entry;
    printf("
                      \n");
   printf("
              bytesReturned
                                = %d\n", list->bytesReturned);
    printf("
              bytesAvailable = %d\n", list->bytesAvailable);
```

}

eimGetTargetFromIdentifier

```
printf(" entriesReturned = %d\n", list->entriesReturned);
printf(" entriesAvailable = %d\n", list->entriesAvailable);
    printf("\n");
    entry = (EimTargetIdentity *)((char *)list + list->firstEntry);
    for (i = 0; i < list->entriesReturned; i++)
        printf("\n");
printf("======\n");
        printf("Entry %d.\n", i);
        /* Print out results */
        printListData("target user",
                       entry,
                       offsetof(EimTargetIdentity, userName));
        /* advance to next entry */
        entry = (EimTargetIdentity *)((char *)entry + entry->nextEntry);
    printf("\n");
}
void printListData(char * fieldName, void * entry, int offset)
    EimListData * listData;
    char * data;
    int dataLength;
    printf("
                 %s = ",fieldName);
    /* Address the EimListData object */
    listData = (EimListData *)((char *)entry + offset);
    /* Print out results */
    data = (char *)entry + listData->disp;
    dataLength = listData->length;
    if (dataLength > 0)
        printf("%.*s\n",dataLength, data);
    else
        printf("Not found.\n");
}
```

eimGetTargetFromSource

Purpose

Gets the target identity or identities associated with the source identity (as defined by source registry name and source registry user). This is known as a mapping lookup operation -- from the known source information this API returns the user for this target registry.

Format

```
#include <eim.h>
```

Parameters

eim

(Input) The EIM handle that a previous call to eimCreateHandle returns. A valid connection is required.

sourceRegistryName

(Input) The source registry for this lookup operation. A null value for the string causes the sevice to use the system default local registry name from the instorage copy of the registry name.

sourceRegistryUserName

(Input) The source user name for this lookup operation. The registry user name should begin with a non-blank character.

targetRegistrvName

(Input) The target registry for this lookup operation. A null value for the string causes the sevice to use the system default local registry name from the instorage copy of the registry name.

additionalInfo

(Input) Additional information to use as selection criteria for this operation. This can be NULL. This filter data can contain the wild card character, an asterisk (*).

lengthOfListData

(Input) The number of bytes the caller provides for the listData parameter. The minimum size required is 20 bytes.

listData

(Output) A pointer to the data to return. The EimList structure contains information about the returned data. Entries are returned when the user is a member of the required EIM access group and the source and target registries exist. When the user is not a member of the required EIM access group or the target registry does not exist, the return value is zero and no entries are returned. The EimList structure follows:

eimGetTargetFromSource

```
typedef struct EimList
       unsigned int bytesReturned;
                                       /* Number of bytes actually returned
                                        by the API
       unsigned int bytesAvailable;
                                       /* Number of bytes of available data
                                        that could have been returned by
                                        the API
       unsigned int entriesReturned;
                                       /* Number of entries actually
                                        returned by the API
       unsigned int entriesAvailable; /* Number of entries available to be
                                        returned by the API
       unsigned int firstEntry;
                                       /* Displacement to the first linked
                                        list entry. This byte offset is
                                        relative to the start of the
                                        EimList structure.
   } EimList;
The EimTargetIdentity structure follows:
   typedef struct EimTargetIdentity
       unsigned int nextEntry;
                                       /* Displacement to next entry. This
                                        byte offset is relative to the
                                        start of this structure
       EimListData userName;
                                       /* User name
                                                                          */
   } EimTargetIdentity;
The EimListData structure follows:
   typedef struct EimListData
       unsigned int length;
                                       /* Length of data
       unsigned int disp;
                                       /* Displacement to data. This byte
                                        offset is relative to the start of
                                        the parent structure, i.e. the
                                        structure containing this
                                        structure.
                                                                          */
   } EimListData;
```

eimrc

(Input/Output) The structure in which to return error code information. If the return value is not 0, EIM sets eimrc with additional information. This parameter can be NULL. For the format of the structure, see "EimRC -- EIM return code parameter" on page 95.

Related Information

See also the following:

"eimGetTargetFromIdentifier" on page 184

Authorization

EIM data

EIM access groups control access to EIM data. LDAP administrators also have access to EIM data. The access groups whose members have authority to the EIM data for this API follow:

- EIM administrator
- EIM registries administrator
- EIM identifiers administrator
- · EIM mapping-lookup administrator
- EIM registry X administrator (for the source and target registries)

The list returned contains only the information that the user has authority to access.

z/OS authorization

The caller of the API must be APF-authorized.

Return Values

The following table lists the return values from the API. Following each return value is the list of possible values for the ${\tt messageCatalogMessageID}$ field in the ${\it eimrc}$ parameter for that value.

Return Value	Meaning	
0	Request was successful. If a target user ID is not returned in the listData and associations are defined between the source registry user ID and the target registry, ensure the user specified on the eimConnect or eimConnectToMaster is a member of the required EIM access group.	
EACCES	Access denied. Not enough permissions to access data.	
	EIMERR_ZOS_NO_APF_AUTH(I Job Step TCB is not API	
EBADDATA	eimrc is not valid.	
EBADNAME	Source registry not found or insuf	fficient access to EIM data.
	EIMERR_NOREG (28)	EIM registry not found or the bind user specified on the EIM connect API is only a member of the target registry's EIM registry X administrator access group. If a target user ID is not returned in the listData and associations are defined between the source registry user ID and the target registry, ensure the user specified on the eimConnect or eimConnectToMaster is a member of the required EIM access group.
EBUSY	Unable to allocate internal system	n object.
	EIMERR_NOLOCK (26)	(z/OS does not return this value.) Unable to allocate internal system object.
ECONVERT	Data conversion error.	
	EIMERR_DATA_CONVERSION ((13)
		(z/OS does not return this value.) Error occurred when converting data between code pages.
EINVAL	Input parameter was not valid.	
	EIMERR_EIMLIST_SIZE (16)	Length of EimList is not valid. EimList must be at least 20 bytes in length.
	EIMERR_HANDLE_INVAL (17)	EimHandle is not valid.
	EIMERR_PARM_REQ (34)	Missing required parameter. Please check the API documentation.
	EIMERR_PTR_INVAL (35)	(z/OS does not return this value.) Pointer parameter is not valid.
	EIMERR_SPACE (41)	Unexpected error accessing parameter.
EMVSERR	An MVS environment or internal e	error has occurred.
	EIMERR_ZOS_DATA_CONVERS	EION (6011) Error occurred when converting data between code pages.

Return Value	Meaning	
ENOMEM	Unable to allocate required spa	ce.
	EIMERR_NOMEM (27)	No memory available. Unable to allocate required space.
ENOSYS	EIM is not configured	
	EIMERR_NOTCONFIG (30)	(Only z/OS returns this value.) EIM could not locate the registry name.
ENOTCONN	LDAP connection has not been made.	
	EIMERR_NOT_CONN (31)	Not connected to LDAP. Use the eimConnect API and try the request again.
EUNKNOWN	Unexpected exception.	
	EIMERR_LDAP_ERR (23)	Unexpected LDAP error.
	EIMERR_UNEXP_OBJ_VIOLA	TION (56) Unexpected object violation.
	EIMERR_UNKNOWN (44)	Unknown error or unknown system state.

Example

The following example gets the target identity that is associated with the source information:

```
#include <eim.h>
#include <stddef.h>
#include <stdio.h>
#include <stdlib.h>
void printListResults(EimList * list);
void printListData(char * fieldName, void * entry, int offset);
int main(int argc, char *argv[])
    int
                  rc;
    char
                 eimerr[200];
    EimRC
                * err;
    EimHandle handle;
   EimConnectInfo
                    con;
                    * 1dapHost =
      "ldap://eimsystem:389/ibm-eimDomainName=myEimDomain,o=mycompany,c=us";
                     listData[4000];
    EimList
                   * list = (EimList * ) listData;
    /* Set up error structure.
                                                */
   Memset(eimerr, 0x00, 200);
    err = (EimRC *)eimerr;
    err->memoryProvidedByCaller = 200;
    con.type = EIM SIMPLE;
    con.creds.simpleCreds.protect = EIM PROTECT NO;
    con.creds.simpleCreds.bindDn = "cn=admin";
    con.creds.simpleCreds.bindPw = "secret";
    con.ss1 = NULL;
    /* Create handle with specified LDAP URL
    if (0 != (rc = eimCreateHandle(&handle,
                                   ldapHost,
                                   err))) {
        printf("Create handle error = %d\n", rc);
        return -1;
```

```
}
    /* Connect with specified credentials
                                               */
    if (0 != (rc = eimConnect(&handle,
                              con,
                              err))) {
       printf("Connect error = %d\n", rc);
       eimDestroyHandle(&handle, err);
       return -1;
                                                */
    /* Get target identity
   if (0 != (rc = eimGetTargetFromSource(&handle,
                                          "kerberosRegistry",
                                          "mjjones",
                                          "MyRegistry",
                                          NULL,
                                          4000.
                                          list,
                                          err)))
       printf("Get Target from source error = %d\n", rc);
       eimDestroyHandle(&handle, err);
       return -1;
    /* Print the results
    printListResults(list);
    /* Destroy the handle
   rc = eimDestroyHandle(&handle, err);
    return 0;
void printListResults(EimList * list)
    int i;
    EimTargetIdentity * entry;
   printf("
                      \n");
   printf("
              bytesReturned
                               = %d\n", list->bytesReturned);
   printf("
              bytesAvailable = %d\n", list->bytesAvailable);
   printf("
              entriesReturned = %d\n", list->entriesReturned);
    printf(" entriesAvailable = %d\n", list->entriesAvailable);
    printf("\n");
    entry = (EimTargetIdentity *)((char *)list + list->firstEntry);
    for (i = 0; i < list->entriesReturned; i++)
       printf("\n");
       printf("=======\n");
       printf("Entry %d.\n", i);
        /* Print out results */
        printListData("target user",
                     offsetof(EimTargetIdentity, userName));
       /* advance to next entry */
       entry = (EimTargetIdentity *)((char *)entry + entry->nextEntry);
   printf("\n");
```

eimGetTargetFromSource

```
void printListData(char * fieldName, void * entry, int offset)
    EimListData * listData;
    char * data;
    int dataLength;
    printf("
                %s = ",fieldName);
    /* Address the EimListData object */
    listData = (EimListData *)((char *)entry + offset);
    /* Print out results */
   data = (char *)entry + listData->disp;
dataLength = listData->length;
    if (dataLength > 0)
        printf("%.*s\n",dataLength, data);
    else
        printf("Not found.\n");
```

eimListAccess

Purpose

Lists the users that have the specified EIM access type.

Format

```
#include <eim.h>
```

Parameters

eim

(Input) The EIM handle that a previous call to eimCreateHandle returns. A valid connection is required.

accessType

(Input) The type of access to list. Valid values are:

EIM_ACCESS_ADMIN (0) Administrative authority to the entire EIM domain.

EIM_ACCESS_REG_ADMIN (1)

Administrative authority to all registries in the EIM domain.

EIM_ACCESS_REGISTRY (2) Administrative authority to the registry specified in the *registryName* parameter.

EIM_ACCESS_IDENTIFIER_ADMIN (3)

Administrative authority to all of the identifiers in the EIM domain.

EIM ACCESS MAPPING LOOKUP (4)

Authority to perform mapping lookup operations.

registryName

(Input) The name of the EIM registry for which to list access. Registry names are case-independent (meaning, not case-sensitive). If eimAccessType is anything other than EIM ACCESS REGISTRY, this paramater must be null.

The following special characters are not allowed in registry names:

```
, = + < > # ; \ *
```

lengthOfListData

(Input) The number of bytes the caller provides for the *listData* parameter. The minimum size required is 20 bytes.

listData

(Output) A pointer to the data to return.

The EimList structure contains information about the returned data. The data returned is a linked list of EimAccess structures. The firstEntry is used to get to the first EimAccess structures in the linked list. The number of completed

EimAccess structures is returned in entriesReturned. The bytesReturned variable has the number of bytes the API used for the returned entries. If the number of entries returned is less than the number of entries available, the returned data contains as many complete EimAccess structures as will fit. It can also contain a partial EimAccess structures. The EimList structure follows:

```
typedef struct EimList
          unsigned int bytesReturned;
                                           /* Number of bytes actually returned
                                            by the API
          unsigned int bytesAvailable;
                                           /* Number of bytes of available data
                                            that could have been returned by
                                            the API
          unsigned int entriesReturned;
                                           /* Number of entries actually
                                            returned by the API
          unsigned int entriesAvailable;
                                          /* Number of entries available to be
                                            returned by the API
          unsigned int firstEntry;
                                           /* Displacement to the first linked
                                            list entry. This byte offset is
                                            relative to the start of the
                                            EimList structure.
      } EimList;
   The EimAccess structure follows:
       typedef struct EimAccess
          unsigned int nextEntry;
                                           /* Displacement to next entry. This
                                            byte offset is relative to the
                                            start of this structure
          EimListData user;
                                           /* User with access. This data will
                                              be in the format of the DN for
                                              for access id.
      } EimAccess;
   The EimListData structure follows:
       typedef struct EimListData
          unsigned int length;
                                           /* Length of data
          unsigned int disp;
                                           /* Displacement to data. This byte
                                            offset is relative to the start of
                                            the parent structure, i.e. the
                                            structure containing this
                                            structure.
                                                                             */
      } EimListData;
eimrc
```

(Input/Output) The structure in which to return error code information. If the return value is not 0, EIM sets eimrc with additional information. This parameter can be NULL. For the format of the structure, see "EimRC -- EIM return code

parameter" on page 95.

Related Information

See also the following:

- "eimAddAccess" on page 98
- "eimListUserAccess" on page 239
- "eimQueryAccess" on page 246
- "eimRemoveAccess" on page 250

Authorization

EIM data

EIM access groups control access to EIM data. LDAP administrators also have access to EIM data. The access groups whose members have authority to the EIM data for this API follow:

· EIM administrator

The list returned contains only the information that the user has authority to access.

z/OS authorization

The caller of the API must be APF-authorized.

Return Values

The following table lists the return values from the API. Following each return value is the list of possible values for the messageCatalogMessageID field in the eimrc parameter for that value.

Return Value	Meaning	
0	Request was successful.	
EACCES	Access denied. Not enough permissions to access data.	
	EIMERR_ZOS_NO_APF_AUTH	(6001) Job Step TCB is not APF-authorized.
EBADDATA	eimrc is not valid.	
EBUSY	Unable to allocate internal system	n object.
	EIMERR_NOLOCK (26)	(z/OS does not return this value.) Unable to allocate internal system object.
ECONVERT	Data conversion error.	
	EIMERR_DATA_CONVERSION	(13) (z/OS does not return this value.) Error occurred when converting data between code pages.
EINVAL	Input parameter was not valid.	
	EIMERR_EIMLIST_SIZE (16)	Length of EimList is not valid. EimList must be at least 20 bytes in length.
	EIMERR_HANDLE_INVAL (17)	EimHandle is not valid.
	EIMERR_PARM_REQ (34)	Missing required parameter. Please check the API documentation.
	EIMERR_PTR_INVAL (35)	(z/OS does not return this value.) Pointer parameter is not valid.
	EIMERR_REG_MUST_BE_NULI	Registry name must be NULL when access type is not EIM_ACCESS_REGISTRY.
	EIMERR_SPACE (41)	Unexpected error accessing parameter.
ENOMEM	Unable to allocate required space	9.
	EIMERR_NOMEM (27)	No memory available. Unable to allocate required space.
ENOTCONN	LDAP connection has not been n	nade.
	EIMERR_NOT_CONN (31)	Not connected to LDAP. Use the eimConnect API and try the request again.

Return Value	Meaning	
EUNKNOWN	Unexpected exception.	
	EIMERR_LDAP_ERR (23)	Unexpected LDAP error.
	EIMERR_UNKNOWN (44)	Unknown error or unknown system state.

Example

The following example lists all users with access to the EIM Adminstrator access group:

```
#include <eim.h>
#include <stddef.h>
#include <stdio.h>
#include <stdlib.h>
void printListResults(EimList * list);
void printListData(char * fieldName, void * entry, int offset);
int main(int argc, char *argv[])
{
                  rc;
    char
                  eimerr[200];
    EimRC
                * err;
    EimHandle
                  handle;
    EimConnectInfo con;
                 * 1dapHost =
       \verb|"Idap://eimsystem:389/ibm-eimDomainName=myEimDomain,o=mycompany,c=us";\\
                listData[1000];
    char
                * list = (EimList * ) listData;
    EimList
    /* Set up error structure.
   memset(eimerr,0x00,200);
    err = (EimRC *)eimerr;
    err->memoryProvidedByCaller = 200;
    con.type = EIM_SIMPLE;
    con.creds.simpleCreds.protect = EIM_PROTECT_NO;
    con.creds.simpleCreds.bindDn = "cn=admin";
    con.creds.simpleCreds.bindPw = "secret";
    con.ssl = NULL;
    /* Create handle with specified LDAP URL
                                                 */
    if (0 != (rc = eimCreateHandle(&handle,
                                   ldapHost,
                                    err))) {
         printf("Create handle error = %d\n", rc);
         return -1;
                                                 */
    /* Connect with specified credentials
    if (0 != (rc = eimConnect(&handle,
                              err))) {
         printf("Connect error = %d\n", rc);
         eimDestroyHandle(&handle, err);
         return -1;
                                                 */
    /* List all users with this access
    if (0 != (rc = eimListAccess(&handle,
                                 EIM ACCESS ADMIN,
                                 NULL,
```

1000,

```
list.
                                 err)))
       printf("List access error = %d\n", rc);
       return -1;
   /* Print the results
                                                */
    printListResults(list);
    /* Destroy the handle
                                                */
    rc = eimDestroyHandle(&handle, err);
    return 0;
void printListResults(EimList * list)
    int i;
    EimAccess * entry;
   printf("
                      \n");
   printf("
              bytesReturned
                              = %d\n", list->bytesReturned);
   printf("
              bytesAvailable = %d\n", list->bytesAvailable);
   printf("
              entriesReturned = %d\n", list->entriesReturned);
    printf(" entriesAvailable = %d\n", list->entriesAvailable);
    printf("\n");
    entry = (EimAccess *)((char *)list + list->firstEntry);
    for (i = 0; i < list->entriesReturned; i++)
       printf("\n");
       printf("=======\n");
       printf("Entry %d.\n", i);
        /* Print out results */
       printListData("Access user",
                     offsetof(EimAccess, user));
       /* advance to next entry */
       entry = (EimAccess *)((char *)entry + entry->nextEntry);
   printf("\n");
void printListData(char * fieldName, void * entry, int offset)
   EimListData * listData;
   char * data;
    int dataLength;
   printf("
               %s = ",fieldName);
    /* Address the EimListData object */
    listData = (EimListData *)((char *)entry + offset);
    /* Print out results */
    data = (char *)entry + listData->disp;
   dataLength = listData->length;
    if (dataLength > 0)
       printf("%.*s\n",dataLength, data);
    else
       printf("Not found.\n");
```

eimListAssociations

Purpose

Returns a list of associations for a given EIM identifier. You can use this to find all of the associated identities for an individual in the enterprise.

Format

```
#include <eim.h>
int eimListAssociations(EimHandle
                                              * eim,
                      enum EimAssociationType associationType,
                      EimIdentifierInfo
                                              * idName,
                                               lengthOfListData,
                      unsigned int
                      EimList
                                              * listData,
                      EimRC
                                              * eimrc)
```

Parameters

eim

(Input) The EIM handle that a previous call to eimCreateHandle returns. A valid connection is required.

associationType

(Input) The type of association to list. Valid values are:

```
EIM_ALL_ASSOC (0)
                              List all associations.
```

EIM_TARGET (1) List target associations. EIM_SOURCE (2) List source associations.

EIM_SOURCE_AND_TARGET (3)

List both source and target associations.

EIM_ADMIN (4) List administrative associations.

idName

(Input) A structure that contains the identifier name indicating the associations to list. The layout of the EimIdentifierInfo structure follows:

```
enum EimIdType {
    EIM UNIQUE NAME,
    EIM ENTRY UUID,
    EIM NAME
};
typedef struct EimIdentifierInfo
    union {
        char
                   * uniqueName;
        char
                   * entryUUID;
        char
                   * name;
    } id;
    enum EimIdType
                           idtype;
} EimIdentifierInfo;
```

idtype

The idtype in the EimIdentifierInfo structure indicates which identifier name has been provided. EIM_UNIQUE_NAME finds at most one matching identifier. EIM_NAME results in an error if your EIM domain has more than one identifier containing the same name.

lengthOfListData

(Input) The number of bytes the caller provides for the *listData* parameter. Minimum size required is 20 bytes.

listData

(Output) A pointer to the EimList structure.

The EimList structure contains information about the returned data. The data returned is a linked list of EimAssociation structures. The firstEntry field in the EimList structure is used to get to the first EimAssociation structure in the linked list. The number of completed EimAssociation structures is returned in entriesReturned. The bytesReturned variable has the number of bytes the API used for the returned entries. If the number of entries returned is less than the number of entries available, the returned data contains as many complete EimAssociation structures as will fit. It can also contain a partial EimAssociation structure. The EimList structure follows:

```
typedef struct EimList
    unsigned int bytesReturned;
                                    /* Number of bytes actually returned
                                     by the API
                                                                       */
                                    /* Number of bytes of available data
    unsigned int bytesAvailable;
                                     that could have been returned by
                                     the API
    unsigned int entriesReturned;
                                    /* Number of entries actually
                                     returned by the API
    unsigned int entriesAvailable; /* Number of entries available to be
                                     returned by the API
    unsigned int firstEntry;
                                    /* Displacement to the first linked
                                     list entry. This byte offset is
                                     relative to the start of the
                                     EimList structure.
} EimList;
```

The EimAssociation structure follows:

```
typedef struct EimAssociation
  {
      unsigned int nextEntry;
                                      /* Displacement to next entry. This
                                       byte offset is relative to the
                                       start of this structure
      enum EimAssociationType associationType; /* Type of association
      EimListData registryType;
                                    /* Registry type
      EimListData registryName;
                                     /* Registry name
      EimListData registryUserName; /* Registry user name
  } EimAssociation;
```

The EimListData structure follows:

```
typedef struct EimListData
    unsigned int length;
                                    /* Length of data
                                    /* Displacement to data. This byte
    unsigned int disp;
                                     offset is relative to the start of
                                     the parent structure, i.e. the
                                     structure containing this
                                                                      */
                                     structure.
} EimListData;
```

eimrc

(Input/Output) The structure in which to return error code information. If the return value is not 0, EIM sets eimrc with additional information. This parameter can be NULL. For the format of the structure, see "EimRC -- EIM return code parameter" on page 95.

Related Information

See also the following:

- · "eimAddAssociation" on page 106
- "eimGetAssociatedIdentifiers" on page 168
- · "eimRemoveAssociation" on page 254

Authorization

EIM data

EIM access groups control access to EIM data. LDAP administrators also have access to EIM data. The access groups whose members have authority to the EIM data for this API follow:

- EIM administrator
- · EIM registries administrator
- · EIM identifiers administrator
- EIM registry *X* administrator
- EIM mapping lookup

The list returned contains only the information that the user has authority to access.

z/OS authorization

The caller of the API must be APF-authorized.

Return Values

The following table lists the return values from the API. Following each return value is the list of possible values for the messageCatalogMessageID field in the eimrc parameter for that value.

Return Value	Meaning	Meaning	
0	Request was successful.		
EACCES	Access denied. Not enough pern	Access denied. Not enough permissions to access data.	
	EIMERR_ZOS_NO_APF_AUTH	EIMERR_ZOS_NO_APF_AUTH (6001) Job Step TCB is not APF-authorized.	
EBADDATA	eimrc is not valid.	eimrc is not valid.	
EBADNAME	Identifier name is not valid.		
	EIMERR_IDNAME_AMBIGUOU	S (20) More than one EIM identifier was found that matches the requested Identifier name.	
	EIMERR_NOIDENTIFIER (25)	EIM identifier not found or insufficient access to EIM data.	
EBUSY	Unable to allocate internal system	Unable to allocate internal system object.	
	EIMERR_NOLOCK (26)	(z/OS does not return this value.) Unable to allocate internal system object.	
ECONVERT	Data conversion error.		
	EIMERR_DATA_CONVERSION	(13) (z/OS does not return this value.) Error occurred when converting data between code pages.	

Return Value	Meaning	
EINVAL	Input parameter was not valid. EIMERR_ASSOC_TYPE_INVAL (4)	
		Association type is not valid.
	EIMERR_EIMLIST_SIZE (16)	Length of EimList is not valid. EimList must be at least 20 bytes in length.
	EIMERR_HANDLE_INVAL (17)	EimHandle is not valid.
	EIMERR_IDNAME_TYPE_INVAL	(52)
		The EimldType value is not valid.
EIMERR_PARM_REQ (34) Missing required par documentation.		Missing required parameter. Please check the API documentation.
	EIMERR_PTR_INVAL (35)	(z/OS does not return this value.) Pointer parameter is not valid.
	EIMERR_SPACE (41)	Unexpected error accessing parameter.
ENOMEM	Unable to allocate required space.	
	EIMERR_NOMEM (27)	No memory available. Unable to allocate required space.
ENOTCONN	LDAP connection has not been ma	ade.
	EIMERR_NOT_CONN (31)	Not connected to LDAP. Use the eimConnect API and try the request again.
EUNKNOWN	Unexpected exception.	
	EIMERR_LDAP_ERR (23)	Unexpected LDAP error.
	EIMERR_UNEXP_OBJ_VIOLATION (56)	
		Unexpected object violation.
	EIMERR_UNKNOWN (44)	Unknown error or unknown system state.

Example

The following example lists the associations for an identifier:

```
#include <eim.h>
#include <stddef.h>
#include <stdio.h>
#include <stdlib.h>
void printListResults(EimList * list);
void printAssociationType(int type);
void printListData(char * fieldName, void * entry, int offset);
int main(int argc, char *argv[])
    int
                       rc;
    char
                       eimerr[200];
    EimRC
                   * err;
    EimHandle
                      handle;
    EimConnectInfo con;
                     * ldapHost =
    char
      "ldap://eimsystem:389/ibm-eimDomainName=myEimDomain,o=mycompany,c=us";
                     listData[4000];
    char
    EimList
                     * list = (EimList * ) listData;
    EimIdentifierInfo x;
    /* Set up error structure.
                                                   */
```

```
Memset(eimerr, 0x00, 200);
    err = (EimRC *)eimerr;
    err->memoryProvidedByCaller = 200;
   con.type = EIM SIMPLE;
    con.creds.simpleCreds.protect = EIM PROTECT NO;
    con.creds.simpleCreds.bindDn = "cn=admin";
    con.creds.simpleCreds.bindPw = "secret";
   con.ss1 = NULL;
    /* Create handle with specified LDAP URL
   if (0 != (rc = eimCreateHandle(&handle,
                                   ldapHost,
                                   err))) {
       printf("Create handle error = %d\n", rc);
        return -1;
    }
    /* Connect with specified credentials
                                                */
    if (0 != (rc = eimConnect(&handle,
                              err))) {
       printf("Connect error = %d\n", rc);
       eimDestroyHandle(&handle, err);
        return -1;
    }
    /* Set up identifier information
                                                */
   x.idtype = EIM UNIQUE NAME;
   x.id.uniqueName = "mjones";
    /* Get associations for this identifier
    if (0 != (rc = eimListAssociations(&handle,
                                       EIM ALL ASSOC,
                                       &Χ,
                                       4000,
                                       list,
                                       err)))
       printf("List Association error = %d\n", rc);
       eimDestroyHandle(&handle, err);
        return -1;
    }
    /* Print the results
                                                */
   printListResults(list);
    /* Destroy the handle
   rc = eimDestroyHandle(&handle, err);
    return 0;
void printListResults(EimList * list)
    int i;
   EimAssociation * entry;
   printf("
   printf("
               bytesReturned
                                = %d\n", list->bytesReturned);
   printf("
               bytesAvailable = %d\n", list->bytesAvailable);
   printf("
               entriesReturned = %d\n", list->entriesReturned);
   printf("
              entriesAvailable = %d\n", list->entriesAvailable);
   printf("\n");
    entry = (EimAssociation *)((char *)list + list->firstEntry);
    for (i = 0; i < list->entriesReturned; i++)
```

}

```
printf("\n");
        printf("=======\n");
        printf("Entry %d.\n", i);
        /* Association type */
        printAssociationType(entry->associationType);
        /* Print out results */
        printListData("Registry Type",
                      entry,
                      offsetof(EimAssociation, registryType));
        printListData("Registry Name",
                      entry,
                      offsetof(EimAssociation, registryName));
        printListData("Registry User Name",
                      entry,
                      offsetof(EimAssociation, registryUserName));
        /* advance to next entry */
        entry = (EimAssociation *)((char *)entry + entry->nextEntry);
    printf("\n");
void printAssociationType(int type)
    switch(type)
        case EIM TARGET:
            printf("
                        Target Association.\n");
            break;
        case EIM SOURCE:
                        Source Association.\n");
            printf("
            break;
        case EIM ADMIN:
            printf("
                       Admin Association.\n");
            break;
        default:
            printf("ERROR - unknown association type.\n");
    }
}
void printListData(char * fieldName, void * entry, int offset)
    EimListData * listData;
    char * data;
    int dataLength;
    printf("
                 %s = ",fieldName);
    /* Address the EimListData object */
    listData = (EimListData *)((char *)entry + offset);
    /* Print out results */
    data = (char *)entry + listData->disp;
    dataLength = listData->length;
    if (dataLength > 0)
        printf("%.*s\n",dataLength, data);
    else
        printf("Not found.\n");
```

eimListDomains

Purpose

Lists information for a single EIM domain or for all EIM domains that are stored on an LDAP server. To list a single domain, the IdapURL parameter must contain the distinguished name of the EIM domain.

To list all domains stored on an LDAP server, omit the distinguished name of the EIM domain from the *IdapURL* parameter.

Format

```
#include <eim.h>
```

```
int eimListDomains(char
                                 * ldapURL,
                   EimConnectInfo connectInfo,
                   unsigned int
                                  lengthOfListData,
                   EimList
                                 * listData,
                   EimRC
                                 * eimrc)
```

Parameters

I

IdapURL

(Input) A uniform resource locator (URL) that contains the EIM host information. This parameter is required. This URL has the following format:

ldap://host:port/dn

ldaps://host:port/dn

host:port

Name of the host on which the EIM domain controller is running. (The port number is optional. If not specified, the default LDAP or LDAPS ports will be used.)

dn Distinguished name of the domain to list. If you do not specify DN, then eimListDomains returns all domains stored on an LDAP server.

Examples:

ldap://systemx:389/ibm-eimDomainName=myEimDomain,o=myCompany,c=us ldaps://systemy:636/ibm-eimDomainName=thisEimDomain,o=myCompany,c=us

Note: In contrast with 1dap, 1daps indicates that this host and port combination uses SSL and TLS.

connectInfo

(Input) Connect information. This parameter provides the information required to bind to LDAP. If the system is configured to connect to a secure port, EimSSLInfo is required.

For the EIM_SIMPLE connect type, the creds field should contain the EimSimpleConnectInfo structure with a binddn and password.

EimPasswordProtect determines the level of password protection on the LDAP bind.

EIM_PROTECT_NO (0) The clear-text password is sent on the bind.

EIM_PROTECT_CRAM_MD5 (1)

The protected password is sent on the bind.

|

| | |

The server side must support cram-md5 protocol to send the protected password.

EIM_PROTECT_CRAM_MD5_OPTIONAL (2)

The protected password is sent on the bind if the cram-md5 protocol is supported. Otherwise, the clear-text password is sent.

For EIM_KERBEROS, the default logon credentials are used. The kerberos creds field must be NULL.

For EIM_CLIENT_AUTHENTICATION, the creds field is ignored. The ss1 field must point to a valid EimSSLInfo structure. The keyring field is required in the EimSSLInfo structure. It can be the name of a System SSL key database file or a RACF keyring name. The keyring_pw field is required when the keyring is the name of a System SSL key database field. The certificateLabel field is optional. If it is NULL the default certificate in the keyring is used.

The structure layouts follow:

```
enum EimPasswordProtect {
    EIM PROTECT NO,
    EIM_PROTECT_CRAM_MD5,
    EIM PROTECT CRAM MD5 OPTIONAL
};
enum EimConnectType {
    EIM SIMPLE,
    EIM KERBEROS,
    EIM_CLIENT_AUTHENTICATION
};
typedef struct EimSimpleConnectInfo
     enum EimPasswordProtect protect;
     char * bindDn;
     char * bindPw;
} EimSimpleConnectInfo;
typedef struct EimSSLInfo
     char * keyring;
     char * keyring pw;
     char * certificateLabel;
} EimSSLInfo;
typedef struct EimConnectInfo
     enum EimConnectType type;
     union {
         gss cred id t * kerberos;
         EimSimpleConnectInfo simpleCreds;
     } creds;
   EimSSLInfo * ssl;
} EimConnectInfo;
```

lengthOfListData

(Input) The number of bytes the caller provides for the list of domains. Minimum size required is 20 bytes. The API returns the number of bytes available for the entire list and as much data as space has been provided.

listData

(Output) A pointer to the data to return. The EimList structure contains information about the returned data. The data returned is a linked list of EimDomain structures. The firstEntry field in the EimList Structure is used to get to the first EimDomain structure in the linked list. The number of completed EimDomain structures is returned in entriesReturned. The bytesReturned variable has the number of bytes the API used for the returned entries. If the number of entries returned is less than the number of entries available, the returned data contains as many complete EimDomain structures as will fit. It can also contain a partial EimDomain structure. The EimList structure follows:

```
typedef struct EimList
      unsigned int bytesReturned;
                                       /* Number of bytes actually returned
                                        by the API
      unsigned int bytesAvailable;
                                       /* Number of bytes of available data
                                        that could have been returned by
                                        the API
      unsigned int entriesReturned;
                                       /* Number of entries actually
                                        returned by the API
      unsigned int entriesAvailable;
                                       /* Number of entries available to be
                                        returned by the API
      unsigned int firstEntry;
                                       /* Displacement to the first linked
                                        list entry. This byte offset is
                                        relative to the start of the
                                        EimList structure.
  } EimList;
The EimDomain structure follows:
   typedef struct EimDomain
      unsigned int nextEntry;
                                       /* Displacement to next entry.
                                        byte offset is relative to the
                                        start of this structure
      EimListData name;
                                       /* Domain name
                                                                          */
      EimListData DN;
                                       /* Distinguished name for the domain
                 */
      EimListData description;
                                       /* Description
   } EimDomain;
The EimListData structure follows:
   typedef struct EimListData
       unsigned int length;
                                       /* Length of data
                                       /* Displacement to data. This byte
      unsigned int disp;
                                        offset is relative to the start of
                                        the parent structure, i.e. the
                                        structure containing this
                                                                           */
                                        structure.
  } EimListData;
```

eimrc

(Input/Output) The structure in which to return error code information. If the return value is not 0, EIM sets eimrc with additional information. This parameter can be NULL. For the format of the structure, see "EimRC -- EIM return code parameter" on page 95.

Related Information

See also the following:

- "eimChangeDomain" on page 119
- "eimCreateDomain" on page 151

• "eimDeleteDomain" on page 159

Authorization

EIM data

EIM access groups control access to EIM data. LDAP administrators also have access to EIM data. The access groups whose members have authority to the EIM data for this API follow:

· EIM administrator

The list returned contains only the information that the user has authority to access.

z/OS authorization

The caller of the API must be APF-authorized.

Return Values

The following table lists the return values from the API. Following each return value is the list of possible values for the messageCatalogMessageID field in the eimrcparameter for that value.

Return Value	Meaning		
0	Request was successful.		
EACCES	Access denied. Not enough pe	Access denied. Not enough permissions to access data.	
	EIMERR_ZOS_NO_APF_AUT	H (6001)	
		Job Step TCB is not APF-authorized.	
EBADDATA	eimrc is not valid.	eimrc is not valid.	
EBADNAME	EIM domain not found or insuff	icient access to EIM data.	
	EIMERR_NODOMAIN (24)	EIM domain not found or insufficient access to EIM data.	
ECONVERT	Data conversion error.	Data conversion error.	
	EIMERR_DATA_CONVERSION (13) (z/OS does not return this value.) Error occ converting data between code pages.		

	Return Value	Meaning	
	EINVAL	Input parameter was not valid.	
		EIMERR_CONN_INVAL (54)	Connection type is not valid.
		EIMERR_EIMLIST_SIZE (16)	Length of EimList is not valid. EimList must be at least 20 bytes in length.
 		EIMERR_NOT_SECURE (32)	The system is not configured to connect to a secure port. Connection type of EIM_CLIENT_AUTHENTICATION is not valid.
		EIMERR_PARM_REQ (34)	Missing required parameter. Please check the API documentation.
		EIMERR_PROTECT_INVAL (22)	The protect parameter in EimSimpleConnectInfo is not valid.
		EIMERR_PTR_INVAL (35)	(z/OS does not return this value.) Pointer parameter is not valid.
		EIMERR_SPACE (41)	Unexpected error accessing parameter.
 		EIMERR_SSL_REQ (42)	The system is configured to connect to a secure port. EimSSLInfo is required.
		EIMERR_URL_NODOMAIN (46)	URL has no domain.
		EIMERR_URL_NOHOST (47)	URL does not have a host.
		EIMERR_URL_NOTLDAP (49)	URL does not begin with Idap.
 		EIMERR_CREDS_MUST_BE_NUI	LL (58) The connection info parameter of the EIM API does not have a NULL value for the creds field in the connection info structure.
	ENOMEM	Unable to allocate required space.	
		EIMERR_NOMEM (27)	No memory available. Unable to allocate required space.
	ENOTSUP	Connection type is not supported.	
		EIMERR_CONN_NOTSUPP (12)	Connection type is not supported.
	EUNKNOWN	Unexpected exception.	
		EIMERR_LDAP_ERR (23)	Unexpected LDAP error.
		EIMERR_UNKNOWN (44)	Unknown error or unknown system state.

Example

The following example lists the information for the specified EIM domain:

```
#include <eim.h>
#include <stddef.h>
#include <stdio.h>
#include <stdlib.h>
#include <string.h>
void printListResults(EimList * list);
void printListData(char * fieldName, void * entry, int offset);
int main(int argc, char *argv[])
    int
                 rc;
                 eimerr[200];
   char
```

```
EimRC
               * err;
    char
                 listData[1000];
    EimList
                 * list = (EimList * ) listData;
    char * 1dapURL =
        "ldap://eimsystem:389/ibm-eimDomainName=myEimDomain,o=mycompany,c=us";
    EimConnectInfo con;
    /* Set up connection information
    con.type = EIM SIMPLE;
    con.creds.simpleCreds.protect = EIM PROTECT NO;
    con.creds.simpleCreds.bindDn = "cn=admin";
    con.creds.simpleCreds.bindPw = "secret";
    con.ss1 = NULL;
    /* Set up error structure.
                                                      */
    memset(eimerr, 0x00, 200);
    err = (EimRC *)eimerr;
    err->memoryProvidedByCaller = 200;
    /* Get info for specified domain
                                                      */
    if (0 != (rc = eimListDomains(ldapURL,
                                      con.
                                      1000,
                                      list,
                                      err)))
  printf("List domain error = %d\n", rc);
  return -1;
    }
    /* Print the results
    printListResults(list);
    return 0;
void printListResults(EimList * list)
    int i;
    EimDomain * entry;
    EimListData * listData;
    char * data;
    int dataLength;
    printf("
                         \n");
    printf("
    printf(" bytesReturned = %d\n", list->bytesReturned);
printf(" bytesAvailable = %d\n", list->bytesAvailable);
printf(" entriesReturned = %d\n", list->entriesReturned);
printf(" entriesAvailable = %d\n", list->entriesAvailable);
    printf("\n");
    entry = (EimDomain *)((char *)list + list->firstEntry);
    for (i = 0; i < list->entriesReturned; i++)
        printf("\n");
        printf("=======\n");
        printf("Entry %d.\n", i);
         /* Print out results */
         printListData("Domain Name",
                         offsetof(EimDomain, name));
        printListData("Domain DN",
                         entry,
                         offsetof(EimDomain, dn));
         printListData("description",
```

```
entry,
                      offsetof(EimDomain, description));
        /* advance to next entry */
       entry = (EimDomain *)((char *)entry + entry->nextEntry);
   printf("\n");
}
void printListData(char * fieldName, void * entry, int offset)
    EimListData * listData;
   char * data;
   int dataLength;
   printf("
               %s = ",fieldName);
    /* Address the EimListData object */
   listData = (EimListData *)((char *)entry + offset);
   /* Print out results */
   data = (char *)entry + listData->disp;
   dataLength = listData->length;
    if (dataLength > 0)
       printf("%.*s\n",dataLength, data);
       printf("Not found.\n");
}
```

eimListIdentifiers

Purpose

Returns a list of identifiers in the EIM domain. idName can be used to filter the results returned.

Format

```
#include <eim.h>
int eimListIdentifiers(EimHandle
                                    * eim,
                     EimIdentifierInfo * idName,
                    unsigned int lengthOfListData,
                     EimList
                                    * listData,
                     EimRC
                                     * eimrc)
```

Parameters

eim

(Input) The EIM handle that a previous call to eimCreateHandle returns. A valid connection is required.

idName

(Input) A structure that contains the name for this identifier. This parameter can be NULL; in this case the API returns all identifiers in the domain. The layout of the EimIdentifierInfo structure follows:

```
enum EimIdType {
    EIM UNIQUE NAME,
    EIM ENTRY UUID,
    EIM NAME
};
typedef struct EimIdentifierInfo
    union {
        char
                   * uniqueName:
                   * entryUUID;
        char
        char
                   * name;
    } id;
    enum EimIdType
                          idtype;
} EimIdentifierInfo;
```

idtype

The idtype in the EimIdentifierInfo structure indicates which identifier name has been provided. There is no guarantee that name will find a unique identifier. Therefore, using name can result the return of multiple identifiers. The id values uniqueName, entryUUID and name can contain the wild card character, an asterisk (*).

lengthOfListData

(Input) The number of bytes the caller provides for the listData parameter. The minimum size required is 20 bytes.

(Output) A pointer to the EimList structure. The EimList structure contains information about the returned data. The data returned is a linked list of EimIdentifier structures. The firstEntry field in the EimList structure is used to get to the first EimIdentifier structure in the linked list. The number of completed EimIdentifier structures is returned in entriesReturned. The bytesReturned

variable has the number of bytes the API used for the returned entries. If the number of entries returned is less than the number of entries available, the returned data contains as many complete EimIdentifier structures as will fit. It can also contain a partial EimIdentifier structure. The EimList structure follows:

```
typedef struct EimList
       unsigned int bytesReturned;
                                       /* Number of bytes actually returned
                                        by the API
                                       /* Number of bytes of available data
       unsigned int bytesAvailable;
                                        that could have been returned by
                                        the API
       unsigned int entriesReturned;
                                       /* Number of entries actually
                                        returned by the API
       unsigned int entriesAvailable; /* Number of entries available to be
                                        returned by the API
       unsigned int firstEntry;
                                       /* Displacement to the first linked
                                        list entry. This byte offset is
                                        relative to the start of the
                                        EimList structure.
   } EimList;
The EimIdentifier structure follows:
   typedef struct EimIdentifier
       unsigned int nextEntry;
                                       /* Displacement to next entry. This
                                        byte offset is relative to the
                                        start of this structure
       EimListData uniquename;
                                       /* Unique name
                                                                          */
       EimListData description;
                                       /* Description
                                                                          */
       EimListData entryUUID;
                                       /* UUID
                                       /* EimIdentifierName sublist
       EimSubList names;
                                                                          */
       EimSubList additionalInfo;
                                       /* EimAddlInfo sublist
 } EimIdentifier;
```

Identifiers might have defined several name attributes as well as several additional information attributes. In the EimIdentifier structure, the names EimSubList gives addressability to a linked list of EimIdentifierName structures. The EimIdentifierName follows:

```
typedef struct EimIdentifierName
{
    unsigned int nextEntry;
                                    /* Displacement to next entry. This
                                     byte offset is relative to the
                                     start of this structure
   EimListData name:
                                    /* Name
                                                                       */
} EimIdentifierName;
```

The additionalInfo EimSubList gives addressability to a linked list of EimAddIInfo structures. The EimAddIInfo structure follows:

```
typedef struct EimAddlInfo
      unsigned int nextEntry;
                                       /* Displacement to next entry. This
                                        byte offset is relative to the
                                        start of this structure
      EimListData addlInfo;
                                       /* Additional info
  } EimAddlInfo;
The EimSubList structure follows:
  typedef struct EimSubList
      unsigned int listNum;
                                       /* Number of entries in the list */
      unsigned int disp;
                                       /* Displacement to sublist. This
                                        byte offset is relative to the
```

```
start of the parent structure, i.e.
                                        the structure containing this
                                        structure.
  } EimSubList;
The EimListData structure follows:
   typedef struct EimListData
      unsigned int length;
                                      /* Length of data
                                      /* Displacement to data. This byte
      unsigned int disp;
                                       offset is relative to the start of
                                        the parent structure, i.e. the
                                        structure containing this
                                                                         */
                                        structure.
  } EimListData;
```

eimrc

(Input/Output) The structure in which to return error code information. If the return value is not 0, EIM sets eimrc with additional information. This parameter can be NULL. For the format of the structure, see "EimRC -- EIM return code parameter" on page 95.

Related Information

See also the following:

- · "eimAddIdentifier" on page 111
- "eimChangeldentifier" on page 124
- · "eimGetAssociatedIdentifiers" on page 168
- "eimRemoveldentifier" on page 259

Authorization

EIM data

EIM access groups control access to EIM data. LDAP administrators also have access to EIM data. The access groups whose members have authority to the EIM data for this API follow:

- EIM administrator
- EIM registries administrator
- · EIM identifiers administrator
- EIM registry X administrator
- EIM mapping lookup

The list returned contains only the information that the user has authority to access.

z/OS authorization

The caller of the API must be APF-authorized.

Return Values

The following table lists the return values from the API. Following each return value is the list of possible values for the messageCatalogMessageID field in the eimrc parameter for that value.

Return Value	Meaning
0	Request was successful.

Return Value	Meaning	
EACCES	ACCES Access denied. Not enough permissions to access data.	
	EIMERR_ZOS_NO_APF_AUTH	(6001) Job Step TCB is not APF-authorized.
EBADDATA	eimrc is not valid.	
EBADNAME Identifier name is not valid.		
	EIMERR_NOIDENTIFIER (25)	EIM identifier not found.
EBUSY	Unable to allocate internal system	n object.
	EIMERR_NOLOCK (26)	(z/OS does not return this value.) Unable to allocate internal system object.
ECONVERT	Data conversion error.	
	EIMERR_DATA_CONVERSION	
		(z/OS does not return this value.) Error occurred when converting data between code pages.
EINVAL	Input parameter was not valid.	
	EIMERR_EIMLIST_SIZE (16)	Length of EimList is not valid. EimList must be at least 20 bytes in length.
	EIMERR_HANDLE_INVAL (17)	EimHandle is not valid.
	EIMERR_IDNAME_TYPE_INVAL	(52) The EimIdType value is not valid.
	EIMERR_PARM_REQ (34)	Missing required parameter. Please check the API documentation.
	EIMERR_PTR_INVAL (35)	(z/OS does not return this value.) Pointer parameter is not valid.
	EIMERR_SPACE (41)	Unexpected error accessing parameter.
ENOMEM	Unable to allocate required space	э.
	EIMERR_NOMEM (27)	No memory available. Unable to allocate required space.
ENOTCONN	LDAP connection has not been made.	
	EIMERR_NOT_CONN (31)	Not connected to LDAP. Use the eimConnect API and try the request again.
EUNKNOWN	Unexpected exception.	
	EIMERR_LDAP_ERR (23)	Unexpected LDAP error.
	EIMERR_UNKNOWN (44)	Unknown error or unknown system state.

Example

The following example illustrates listing all EIM identifiers:

```
#include <eim.h>
#include <stddef.h>
#include <stdio.h>
#include <stdlib.h>
void printListResults(EimList * list);
void printSubListData(char * fieldName, void * entry, int offset);
void printListData(char * fieldName, void * entry, int offset);
int main(int argc, char *argv[])
```

```
int
                  rc;
    char
                  eimerr[200];
    EimRC
                 * err;
    EimHandle
                  handle;
    EimConnectInfo con;
                * ldapHost =
    "ldap://eimsystem:389/ibm-eimDomainName=myEimDomain,o=mycompany,c=us";
                 listData[4000];
    char
    EimList
                * list = (EimList * ) listData;
   /* Set up error structure.
   memset(eimerr,0x00,200);
   err = (EimRC *)eimerr;
    err->memoryProvidedByCaller = 200;
    con.type = EIM SIMPLE;
   con.creds.simpleCreds.protect = EIM PROTECT NO;
   con.creds.simpleCreds.bindDn = "cn=admin";
    con.creds.simpleCreds.bindPw = "secret";
    con.ssl = NULL;
   /* Create handle with specified LDAP URL
                                                */
    if (0 != (rc = eimCreateHandle(&handle,
                                   err))) {
        printf("Create handle error = %d\n", rc);
        return -1;
    /* Connect with specified credentials
                                                */
   if (0 != (rc = eimConnect(&handle,
                             err))) {
        printf("Connect error = %d\n", rc);
       eimDestroyHandle(&handle, err);
       return -1;
    /* Get all identifiers
    if (0 != (rc = eimListIdentifiers(&handle,
                                      4000,
                                      list,
                                      err)))
       printf("List identifiers error = %d\n", rc);
       eimDestroyHandle(&handle, err);
       return -1;
    /* Print the results
    printListResults(list);
    /* Destroy the handle
                                                */
    rc = eimDestroyHandle(&handle, err);
    return 0;
void printListResults(EimList * list)
    int i;
   EimIdentifier * entry;
   printf("
                       \n");
    printf(" bytesReturned
                                = %d\n", list->bytesReturned);
```

```
printf(" bytesAvailable = %d\n", list->bytesAvailable);
printf(" entriesReturned = %d\n", list->entriesReturned);
printf(" entriesAvailable = %d\n", list->entriesAvailable);
    printf("\n");
    entry = (EimIdentifier *)((char *)list + list->firstEntry);
    for (i = 0; i < list->entriesReturned; i++)
        printf("\n");
        printf("=======\n");
        printf("Entry %d.\n", i);
        /* Print out results */
        printListData("Unique name",
                        entry,
                        offsetof(EimIdentifier, uniquename));
        printListData("description",
                        entry,
                        offsetof(EimIdentifier, description));
        printListData("entryUUID",
                        entry,
                        offsetof(EimIdentifier, entryUUID));
        printSubListData("Names",
                           entry,
                           offsetof(EimIdentifier, names));
        printSubListData("Additional Info",
                           entry,
                           offsetof(EimIdentifier, additionalInfo));
        /* advance to next entry */
        entry = (EimIdentifier *)((char *)entry + entry->nextEntry);
    printf("\n");
}
void printSubListData(char * fieldName, void * entry, int offset)
    int i;
    EimSubList * subList;
    EimAddlInfo * subentry;
    /* Address the EimSubList object */
    subList = (EimSubList *)((char *)entry + offset);
    if (subList->listNum > 0)
        subentry = (EimAddlInfo *)((char *)entry + subList->disp);
        for (i = 0; i < subList->listNum; i++)
             /* Print out results */
             printListData(fieldName, subentry,
                            offsetof(EimAddlInfo, addlInfo));
             /* advance to next entry */
             subentry = (EimAddlInfo *)((char *)subentry +
                                          subentry->nextEntry);
    }
}
void printListData(char * fieldName, void * entry, int offset)
    EimListData * listData;
    char * data;
    int dataLength;
```

eimListIdentifiers

```
printf(" %s = ",fieldName);
/* Address the EimListData object */
    listData = (EimListData *)((char *)entry + offset);
    /* Print out results */
    data = (char *)entry + listData->disp;
    dataLength = listData->length;
    if (dataLength > 0)
        printf("%.*s\n",dataLength, data);
        printf("Not found.\n");
}
```

eimListRegistries

Purpose

Lists the user registries participating in the EIM domain. You can use the registryType, registryName and registryKind parameters to filter the results returned.

Format

```
#include <eim.h>
int eimListRegistries(EimHandle
                                     * eim,
                   char
                                     * registryName,
                   char
                                      * registryType,
                   enum EimRegistryKind registryKind,
                   unsigned int lengthOfListData,
                   EimList
                                      * listData,
                                     * eimrc)
```

EimRC

Parameters

eim

(Input) The EIM handle that a previous call to eimCreateHandle returns. A valid connection is required.

registryName

(Input) The name of the EIM registry to list. The name can contain the wild card character, an asterisk (*). This is used as a filter to determine which registries to return. This parameter can be NULL; in this case, no filtering is done by name. Registry names are case-independent (meaning, not case-sensitive).

The following special characters are not allowed in registry names:

```
, = + < > # ; \ *
```

registryType

(Input) A string form of an OID that represents the registry type and a user name normalization method. The normalization method is necessary because some registries are case-independent and others are case-dependent. EIM uses this information to make sure the appropriate search occurs for registry user names.

The predefined registry types that EIM provides include the following:

- EIM REGTYPE RACF
- EIM REGTYPE 0S400
- EIM REGTYPE KERBEROS EX
- EIM REGTYPE KERBEROS IG
- EIM REGTYPE AIX
- EIM REGTYPE NDS
- EIM REGTYPE_LDAP
- EIM REGTYPE_POLICY_DIRECTOR
- EIM REGTYPE WIN2K

You can also create your own registry type. This parameter can also be NULL; in this case, the API returns all associations.

registryKind

(Input) The kind of registry to list. Valid values are:

EIM_ALL_REGISTRIES (0) EIM returns both system and application registries.

EIM_SYSTEM_REGISTRY (1) EIM returns only system registries.

EIM APPLICATION REGISTRY (2)

EIM returns only application registries.

lengthOfListData

(Input) The number of bytes the caller provids for the *listData* parameter. The minimum size required is 20 bytes.

listData

(Output) A pointer to the data to return. The EimList structure contains information about the returned data. The data returned is a linked list of EimRegistry structures. The firstEntry field in the EimList structure is used to get to the first EimRegistry structure in the linked list. The number of completed EimRegistry structures is returned in entriesReturned. The bytesReturned variable has the number of bytes the API used for the returned entries. If the number of entries returned is less than the number of entries available, the returned data contains as many complete EimRegistry structures as will fit. It can also contain a partial EimRegistry structure. The EimList structure follows:

```
typedef struct EimList
                                    /* Number of bytes actually returned
    unsigned int bytesReturned;
                                    by the API
    unsigned int bytesAvailable;
                                    /* Number of bytes of available data
                                    that could have been returned by
                                    the API
    unsigned int entriesReturned;
                                  /* Number of entries actually
                                    returned by the API
    unsigned int entriesAvailable; /* Number of entries available to be
                                    returned by the API
    unsigned int firstEntry;
                                   /* Displacement to the first linked
                                    list entry. This byte offset is
                                    relative to the start of the
                                     EimList structure.
} EimList;
```

The EimRegistry structure follows:

```
typedef struct EimRegistry
                                  /* Displacement to next entry. This
   unsigned int nextEntry;
                                  byte offset is relative to the
                                  start of this structure
   enum EimRegistryKind kind;
                                 /* Kind of registry
                                 /* Registry name
   EimListData name;
                                 /* Registry type
   EimListData type;
   EimListData description;
                                 /* Description
   EimListData entryUUID;
                                 /* Entry UUID
   EimListData URI;
                                 /* URI
   EimListData systemRegistryName; /* System registry name
   EimSubList registryAlias; /* EimRegistryAlias sublist
} EimRegistry;
```

Registries can have a number of defined aliases. In the EimRegistry structure, the registryAlias EimSubList gives addressability to the first EimRegistryAlias structure. The EimRegistryAlias structure follows:

```
typedef struct EimRegistryAlias
   unsigned int nextEntry;
                                   /* Displacement to next entry. This
                                    byte offset is relative to the
```

```
start of this structure
                                                                         */
       EimListData type;
                                      /* Alias type
       EimListData value;
                                      /* Alias value
   } EimRegistryAlias;
The EimSubList structure follows:
   typedef struct EimSubList
       unsigned int listNum;
                                      /* Number of entries in the list */
                                      /* Displacement to sublist. This
       unsigned int disp;
                                       byte offset is relative to the
                                        start of the parent structure i.e.
                                       the structure containing this
                                        structure
   } EimSubList;
The EimListData structure follows:
   typedef struct EimListData
       unsigned int length;
                                       /* Length of data
       unsigned int disp;
                                       /* Displacement to data. This byte
                                       offset is relative to the start of
                                       the parent structure, i.e. the
                                       structure containing this
                                        structure.
   } EimListData;
```

eimrc

(Input/Output) The structure in which to return error code information. If the return value is not 0, EIM sets eimrc with additional information. This parameter can be NULL. For the format of the structure, see "EimRC -- EIM return code parameter" on page 95.

Related Information

See also the following:

- "eimAddApplicationRegistry" on page 102
- "eimAddSystemRegistry" on page 115
- "eimChangeRegistry" on page 128
- "eimRemoveRegistry" on page 262

Authorization

EIM data

EIM access groups control access to EIM data. LDAP administrators also have access to EIM data. The access groups whose members have authority to the EIM data for this API follow:

- · EIM administrator
- · EIM registries administrator
- · EIM identifiers administrator
- EIM registry X administrator
- EIM mapping lookup

The list returned (which can be empty) contains only the information that the user has authority to access.

z/OS authorization

The caller of the API must be APF-authorized.

Return Values

The following table lists the return values from the API. Following each return value is the list of possible values for the messageCatalogMessageID field in the eimrcparameter for that value.

Return Value	Meaning			
0	Request was successful.			
EACCES	Access denied. Not enough permissions to access data.			
	EIMERR_ZOS_NO_APF_AUTH (6001)			
		Job Step TCB is not APF-authorized.		
EBADDATA	eimrc is not valid.			
EBUSY	Unable to allocate internal system	object.		
	EIMERR_NOLOCK (26)	(z/OS does not return this value.) Unable to allocate internal system object.		
ECONVERT	Data conversion error.			
	EIMERR_DATA_CONVERSION (13)		
		(z/OS does not return this value.) Error occurred when converting data between code pages.		
EINVAL	Input parameter was not valid.			
	EIMERR_EIMLIST_SIZE (16)	Length of EimList is not valid. EimList must be at least 20 bytes in length.		
	EIMERR_HANDLE_INVAL (17)	EimHandle is not valid.		
	EIMERR_PARM_REQ (34)	Missing required parameter. Please check the API documentation.		
	EIMERR_PTR_INVAL (35)	(z/OS does not return this value.) Pointer parameter is not valid.		
	EIMERR_REGKIND_INVAL (38)	Requested registry kind is not valid.		
	EIMERR_SPACE (41)	Unexpected error accessing parameter.		
ENOMEM	Unable to allocate required space			
	EIMERR_NOMEM (27)	No memory available. Unable to allocate required space.		
ENOTCONN	LDAP connection has not been made.			
	EIMERR_NOT_CONN (31)	Not connected to LDAP. Use either the eimConnect or eimConnectToMaster API and try the request again.		
EUNKNOWN	Unexpected exception.			
	EIMERR_LDAP_ERR (23)	Unexpected LDAP error.		
	EIMERR_UNKNOWN (44)	Unknown error or unknown system state.		
		*		

Example

The following example lists all registries found:

#include <eim.h> #include <stddef.h> #include <stdio.h> #include <stdlib.h> #include <string.h>

void printRegistryKind(int kind);

```
void printListResults(EimList * list);
void printListData(char * fieldName, void * entry, int offset);
void printAliasSubList(void * entry, int offset);
int main (int argc, char *argv[])
    int
                   eimerr[200];
    char
    EimRC
                 * err;
    EimHandle
                   handle;
    EimConnectInfo con;
    char
                 * ldapHost =
       "ldap://eimsystem:389/ibm-eimDomainName=myEimDomain,o=mycompany,c=us";
                   listData[10000];
    EimList
                 * list = (EimList * ) listData;
    /* Set up error structure.
   memset(eimerr,0x00,200);
    err = (EimRC *)eimerr;
    err->memoryProvidedByCaller = 200;
    con.type = EIM SIMPLE;
    con.creds.simpleCreds.protect = EIM PROTECT NO;
    con.creds.simpleCreds.bindDn = "cn=admin";
    con.creds.simpleCreds.bindPw = "secret";
    con.ss1 = NULL;
    /* Create handle with specified LDAP URL
    if (0 != (rc = eimCreateHandle(&handle, ldapHost, err))) {
         printf("Create handle error = %d\n", rc);
         return -1;
    }
    /* Connect with specified credentials
    if (0 != (rc = eimConnect(&handle, con, err))) {
         printf("Connect error = %d\n", rc);
         eimDestroyHandle(&handle, err);
         return -1;
    }
    /* Get all registries
                                                 */
    if (0 != (rc = eimListRegistries(&handle,
                                     NULL,
                                     NULL,
                                      EIM_ALL_REGISTRIES,
                                     10000,
                                     list,
                                     err))) {
        printf("List registries error = %d\n", rc);
        eimDestroyHandle(&handle, err);
        return -1;
    }
    /* Print the results
                                                 */
   printListResults(list);
    /* Destroy the handle
                                                 */
   rc = eimDestroyHandle(&handle, err);
    return 0;
void printListResults(EimList * list)
    int i;
```

```
EimRegistry * entry;
    printf("
                       \n");
   printf("
                               = %d\n", list->bytesReturned);
               bytesReturned
   printf("
              bytesAvailable = %d\n", list->bytesAvailable);
   printf("
               entriesReturned = %d\n", list->entriesReturned);
   printf("
             entriesAvailable = %d\n", list->entriesAvailable);
    printf("\n");
    entry = (EimRegistry *)((char *)list + list->firstEntry);
    for (i = 0; i < list->entriesReturned; i++)
        printf("\n");
       printf("=======\n");
       printf("Entry %d.\n", i);
        /* Registry kind */
       printRegistryKind(entry->kind);
        /* Print out results */
        printListData("Registry Name",
                      entry,
                      offsetof(EimRegistry, name));
       printListData("Registry Type",
                      entry,
                      offsetof(EimRegistry, type));
       printListData("description",
                      entry,
                      offsetof(EimRegistry, description));
        printListData("entryUUID",
                      entry,
                      offsetof(EimRegistry, entryUUID));
       printListData("URI",
                     entry,
                      offsetof(EimRegistry, URI));
        printListData("system registry name",
                      entry,
                      offsetof(EimRegistry, systemRegistryName));
        printAliasSubList(entry,
                          offsetof(EimRegistry, registryAlias));
        /* advance to next entry */
        entry = (EimRegistry *)((char *)entry + entry->nextEntry);
    printf("\n");
void printRegistryKind(int kind)
    switch(kind)
        case EIM_SYSTEM_REGISTRY:
           printf("
                      System Registry.\n");
           break;
        case EIM APPLICATION REGISTRY:
           printf("Application Registry.\n");
           break;
        default:
           printf("ERROR - unknown registry kind.\n");
void printListData(char * fieldName, void * entry, int offset)
```

}

```
EimListData * listData;
    char * data;
    int dataLength;
   printf("
               %s = ",fieldName);
    /* Address the EimListData object */
   listData = (EimListData *)((char *)entry + offset);
    /* Print out results */
    data = (char *)entry + listData->disp;
    dataLength = listData->length;
    if (dataLength > 0)
       printf("%.*s\n",dataLength, data);
       printf("Not found.\n");
}
void printAliasSubList(void * entry, int offset)
    int i;
    EimSubList * subList;
   EimRegistryAlias * subentry;
    /* Address the EimSubList object */
    subList = (EimSubList *)((char *)entry + offset);
    if (subList->listNum > 0)
        subentry = (EimRegistryAlias *)((char *)entry + subList->disp);
        for (i = 0; i < subList->listNum; i++)
            /* Print out results */
            printListData("Registry alias type",
                          subentry,
                          offsetof(EimRegistryAlias, type));
            printListData("Registry alias value",
                          subentry,
                          offsetof(EimRegistryAlias, value));
            /* advance to next entry */
            subentry = (EimRegistryAlias *)((char *)subentry +
       }
    }
```

eimListRegistryAliases

Purpose

Returns a list of all the aliases defined for a particular registry.

Format

Parameters

eim

(Input) The EIM handle that a previous call to eimCreateHandle returns. A valid connection is required.

registryName

(Input) The name of the registry for which to list aliases. Registry names are case-independent (meaning, not case-sensitive).

The following special characters are not allowed in registry names:

```
, = + < > # ; \ *
```

lengthOfListData

(Input) The number of bytes the caller provides for the *listData* parameter. The minimum size required is 20 bytes.

listData

(Output) A pointer to the data to return.

The EimList structure contains information about the returned data. The data returned is a linked list of EimRegistryAlias structures. The firstEntry field in the EimList structure is used to get to the first EimRegistryAlias structure in the linked list. The number of completed EimRegistryAlias structures is returned in entriesReturned. The bytesReturned variable has the number of bytes the API used for the returned entries. If the number of entries returned is less than the number of entries available, the returned data contains as many complete EimRegistryAlias structures as will fit. It can also contain a partial EimRegistryAlias structure. The EimList structure follows:

```
typedef struct EimList
   unsigned int bytesReturned;
                                    /* Number of bytes actually returned
                                     by the API
   unsigned int bytesAvailable;
                                    /* Number of bytes of available data
                                     that could have been returned by
                                     the API
                                                                      */
   unsigned int entriesReturned;
                                    /* Number of entries actually
                                     returned by the API
   unsigned int entriesAvailable; /* Number of entries available to be
                                     returned by the API
   unsigned int firstEntry;
                                    /* Displacement to the first linked
                                     list entry. This byte offset is
                                     relative to the start of the
                                     EimList structure.
                                                                      */
} EimList;
```

*/

The EimRegistryAlias structure follows:

```
typedef struct EimRegistryAlias
                                           /* Displacement to next entry. This
           unsigned int nextEntry;
                                            byte offset is relative to the
                                           start of this structure
           EimListData type;
                                           /* Alias type
                                                                             */
                                          /* Alias value
           EimListData value;
                                                                             */
       } EimRegistryAlias;
The EimListData follows:
       typedef struct EimListData
```

unsigned int disp;

unsigned int length: /* Length of data /* Displacement to data. This byte offset is relative to the start of the parent structure, i.e. the structure containing this

structure.

} EimListData;

eimrc

(Input/Output) The structure in which to return error code information. If the return value is not 0, EIM sets eimrc with additional information. This parameter can be NULL. For the format of the structure, see "EimRC -- EIM return code parameter" on page 95.

Related Information

See also the following:

- "eimChangeRegistryAlias" on page 132
- "eimGetRegistryNameFromAlias" on page 179

Authorization

EIM data

EIM access groups control access to EIM data. LDAP administrators also have access to EIM data. The access groups whose members have authority to the EIM data for this API follow:

- · EIM administrator
- EIM registries administrator
- · EIM identifiers administrator
- EIM registry X administrator
- EIM mapping lookup

The returned list contains only the information that the user has authority to access, meaning it could be empty.

z/OS authorization

The caller of the API must be APF-authorized.

Return Values

The following table lists the return values from the API. Following each return value is the list of possible values for the messageCatalogMessageID field in the eimrc parameter for that value.

Return Value	Meaning
0	Request was successful.

eimListRegistryAliases

Return Value	Meaning	
EACCES	Access denied. Not enough permissions to access data.	
	EIMERR_ZOS_NO_APF_AUTH (6001) Job Step TCB is not APF-authorized.
EBADDATA	eimrc is not valid.	
EBADNAME	Registry not found or insufficient a	access to EIM data.
	EIMERR_NOREG (28)	EIM registry not found or insufficient access to EIM data.
EBUSY	Unable to allocate internal system	object.
	EIMERR_NOLOCK (26)	(z/OS does not return this value.) Unable to allocate internal system object.
ECONVERT	Data conversion error.	
	EIMERR_DATA_CONVERSION ((z/OS does not return this value.) Error occurred when converting data between code pages.
EINVAL	Input parameter was not valid.	
	EIMERR_EIMLIST_SIZE (16)	Length of EimList is not valid. EimList must be at least 20 bytes in length.
	EIMERR_HANDLE_INVAL (17)	EimHandle is not valid.
	EIMERR_PARM_REQ (34)	Missing required parameter. Please check the API documentation.
	EIMERR_PTR_INVAL (35)	(z/OS does not return this value.) Pointer parameter is not valid.
	EIMERR_SPACE (41)	Unexpected error accessing parameter.
ENOMEM	Unable to allocate required space	
	EIMERR_NOMEM (27)	No memory available. Unable to allocate required space.
ENOTCONN	LDAP connection has not been m	ade.
	EIMERR_NOT_CONN (31)	Not connected to LDAP. Use either the eimConnect or eimConnectToMaster API and try the request again.
EUNKNOWN	Unexpected exception.	
	EIMERR_LDAP_ERR (23)	Unexpected LDAP error.
	EIMERR_UNKNOWN (44)	Unknown error or unknown system state.

Example

The following example lists all aliases for the specified registry:

```
#include <eim.h>
#include <stddef.h>
#include <stdio.h>
#include <stdlib.h>
void printListResults(EimList * list);
void printListData(char * fieldName, void * entry, int offset);
int main(int argc, char *argv[])
    int
                  rc;
                  eimerr[200];
    char
```

```
EimRC
                  * err;
    EimHandle
                  handle;
    EimConnectInfo con;
                  * ldapHost =
      "ldap://eimsystem:389/ibm-eimDomainName=myEimDomain,o=mycompany,c=us";
                   listData[1000];
                  * list = (EimList * ) listData;
    EimList
    /* Set up error structure.
    memset(eimerr,0x00,200);
    err = (EimRC *)eimerr;
    err->memoryProvidedByCaller = 200;
    con.type = EIM SIMPLE;
    con.creds.simpleCreds.protect = EIM PROTECT NO;
    con.creds.simpleCreds.bindDn = "cn=administrator";
    con.creds.simpleCreds.bindPw = "secret";
    con.ss1 = NULL;
    /* Create handle with specified LDAP URL
    if (0 != (rc = eimCreateHandle(&handle,
                                       ldapHost,
                                       err))) {
          printf("Create handle error = %d\n", rc);
          return -1;
    }
    /* Connect with specified credentials
    if (0 != (rc = eimConnect(&handle,
                                 con,
                                 err))) {
          printf("Connect error = %d\n", rc);
          eimDestroyHandle(&handle, err);
          return -1;
    }
    /* Get all aliases for the registry
    if (0 != (rc = eimListRegistryAliases(&handle,
                                               "MyRegistry",
                                               1000,
                                               list,
                                               err)))
        printf("List registry aliases error = %d\n", rc);
        eimDestroyHandle(&handle, err);
         return -1;
    }
                                                      */
    /* Print the results
    printListResults(list);
    rc = eimDestroyHandle(&handle, err);
    return 0;
void printListResults(EimList * list)
    int i;
    EimRegistryAlias * entry;
    printf("
                         _\n");
                bytesReturned = %d\n", list->bytesReturned);
bytesAvailable = %d\n", list->bytesAvailable);
entriesReturned = %d\n", list->entriesReturned);
entriesAvailable = %d\n", list->entriesAvailable);
    printf("
    printf("
    printf("
    printf("
```

eimListRegistryAliases

```
printf("\n");
    entry = (EimRegistryAlias *)((char *)list + list->firstEntry);
    for (i = 0; i < list->entriesReturned; i++)
        /* Print out results */
        printListData("Registry Alias Type",
                      entry,
                      offsetof(EimRegistryAlias, type));
        printListData("Registry Alias Value",
                      entry,
                      offsetof(EimRegistryAlias, value));
        /* advance to next entry */
        entry = (EimRegistryAlias *)((char *)entry + entry->nextEntry);
    printf("\n");
void printListData(char * fieldName,
                   void * entry,
                   int offset)
{
    EimListData * listData;
    char * data;
    int dataLength;
    printf("
                %s = ",fieldName);
    /* Address the EimListData object */
    listData = (EimListData *)((char *)entry + offset);
    /* Print out results */
    data = (char *)entry + listData->disp;
    dataLength = listData->length;
    if (dataLength > 0)
       printf("%.*s\n",dataLength, data);
    else
        printf("Not found.\n");
}
```

eimListRegistryUsers

Purpose

Lists the users in a particular registry that have target associations defined.

Format

```
#include <eim.h>
int eimListRegistryUsers(EimHandle
                                      * eim,
                                      * registryName,
                        char
                                      * registryUserName.
                        char
                        unsigned int
                                        lengthOfListData,
                        EimList
                                      * listData,
                        FimRC
                                      * eimrc)
```

Parameters

eim

(Input) The EIM handle that a previous call to eimCreateHandle returns. A valid connection is required.

registryName

(Input) The name of the registry that contains this user. Registry names are case-independent (meaning, not case-sensitive).

The following special characters are not allowed in registry names:

```
, = + < > # ; \ *
```

registryUserName

(Input) The name of the user to list in this registry. NULL indicates listing all users. The registry user name should begin with a non-blank character.

IengthOfListData

(Input) The number of bytes the caller provides for the listData parameter. The minimum size required is 20 bytes.

listData

(Output) A pointer to the EimList structure. The EimList structure contains information about the returned data. The data returned is a linked list of EimRegistryUser structures. The firstEntry field in the EimList structure is used to get to the first EimRegistryUser structure in the linked list. The number of completed EimRegistryUser structures is returned in entriesReturned. The bytesReturned variable has the number of bytes the API used for the returned entries. If the number of entries returned is less than the number of entries available, the returned data contains as many complete EimRegistryUser structures as will fit. It can also contain a partial EimRegistryUser structure.The EimList structure follows:

```
typedef struct EimList
   unsigned int bytesReturned;
                                   /* Number of bytes actually returned
                                    by the API
                                   /* Number of bytes of available data
   unsigned int bytesAvailable;
                                    that could have been returned by
                                    the API
   unsigned int entriesReturned;
                                   /* Number of entries actually
                                    returned by the API
   unsigned int entriesAvailable; /* Number of entries available to be
                                    returned by the API
   unsigned int firstEntry;
                                   /* Displacement to the first linked
```

```
list entry. This byte offset is
                                        relative to the start of the
                                        EimList structure.
                                                                         */
  } EimList;
The EimRegistryUser structure follows:
   typedef struct EimRegistryUser
                                       /* Displacement to next entry. This
       unsigned int nextEntry;
                                       byte offset is relative to the
                                       start of this structure.
      EimListData registryUserName;
                                     /* Name
                                                                         */
      EimListData description;
                                      /* Description
       EimSubList additionalInfo;
                                      /* EimAddlInfo sublist
  } EimRegistryUser;
Registry users might have defined several additional attributes. In the
EimRegistryUser structure, additionalInfo gives addressability to the first
EimAddInfo structure that contains a linked list of attributes. The EimAddInfo
structure follows:
   typedef struct EimAddlInfo
      unsigned int nextEntry;
                                       /* Displacement to next entry. This
                                       byte offset is relative to the
                                       start of this structure.
      EimListData addlInfo;
                                      /* Additional info
  } EimAddlInfo;
The EimSubList structure follows:
   typedef struct EimSubList
      unsigned int listNum;
                                       /* Number of entries in the list */
                                       /* Displacement to sublist. This
      unsigned int disp;
                                       byte offset is relative to the
                                        start of the parent structure, i.e.
                                        the structure containing this
                                        structure.
  } EimSubList;
The EimListData structure follows:
   typedef struct EimListData
      unsigned int length:
                                      /* Length of data
      unsigned int disp;
                                      /* Displacement to data. This byte
                                       offset is relative to the start of
                                       the parent structure, i.e. the
                                        structure containing this
                                        structure.
                                                                         */
   } EimListData;
```

eimrc

(Input/Output) The structure in which to return error code information. If the return value is not 0, EIM sets eimrc with additional information. This parameter can be NULL. For the format of the structure, see "EimRC -- EIM return code parameter" on page 95.

Related Information

See also the following:

"eimChangeRegistryUser" on page 136

Authorization

EIM data

EIM access groups control access to EIM data. LDAP administrators also have access to EIM data. The access groups whose members have authority to the EIM data for this API follow:

- EIM administrator
- · EIM registries administrator
- · EIM identifiers administrator
- EIM registry X administrator
- EIM mapping lookup

The list returned contains only the information that the user has authority to access.

z/OS authorization

The caller of the API must be APF-authorized.

Return Values

Return Value	Meaning		
0	Request was successful. Check the entriesReturned member of the listData to determine if any entries were returned.		
EACCES	Access denied. Not enough permissions to access data. EIMERR_ZOS_NO_APF_AUTH (6001) Job Step TCB is not APF-authorized.		
EBADDATA	eimrc is not valid.		
EBADNAME	Registry not found or insufficient	access to EIM data.	
	EIMERR_NOREG (28)	EIM registry not found or insufficient access to EIM data.	
EBUSY	Unable to allocate internal system object.		
	EIMERR_NOLOCK (26)	(z/OS does not return this value.) Unable to allocate internal system object.	
ECONVERT	Data conversion error.		
	EIMERR_DATA_CONVERSION (13)		
		(z/OS does not return this value.) Error occurred when converting data between code pages.	
EINVAL	Input parameter was not valid.		
	EIMERR_EIMLIST_SIZE (16)	Length of EimList is not valid. EimList must be at least 20 bytes in length.	
	EIMERR_HANDLE_INVAL (17)	EimHandle is not valid.	
	EIMERR_PARM_REQ (34)	Missing required parameter. Please check the API documentation.	
	EIMERR_PTR_INVAL (35)	(z/OS does not return this value.) Pointer parameter is not valid.	
	EIMERR_SPACE (41)	Unexpected error accessing parameter.	

eimListRegistryUsers

Return Value	Meaning	
ENOMEM	Unable to allocate required space.	
	EIMERR_NOMEM (27)	No memory available. Unable to allocate required space.
ENOTCONN	LDAP connection has not been made.	
	EIMERR_NOT_CONN (31)	Not connected to LDAP. Use the eimConnect API and try the request again.
EUNKNOWN	Unexpected exception.	
	EIMERR_LDAP_ERR (23)	Unexpected LDAP error.
	EIMERR_UNEXP_OBJ_VIOLATIO	DN (56) Unexpected object violation.
	EIMERR_UNKNOWN (44)	Unknown error or unknown system state.

Example

The following example lists all users in the specified registry:

```
#include <eim.h>
#include <stddef.h>
#include <stdio.h>
#include <stdlib.h>
void printListResults(EimList * list);
void printSubListData(char * fieldName, void * entry, int offset);
void printListData(char * fieldName, void * entry, int offset);
int main(int argc, char *argv[])
    int
                   rc;
    char
                  eimerr[200];
   EimRC
                * err;
    EimHandle
                 handle;
   EimConnectInfo con;
    char
                 * ldapHost =
      "ldap://eimsystem:389/ibm-eimDomainName=myEimDomain,o=mycompany,c=us";
    char
               listData[1000];
              * list = (EimList * ) listData;
    EimList
    /* Set up error structure.
   memset(eimerr,0x00,200);
    err = (EimRC *)eimerr;
   err->memoryProvidedByCaller = 200;
    con.type = EIM SIMPLE;
    con.creds.simpleCreds.protect = EIM_PROTECT_NO;
   con.creds.simpleCreds.bindDn = "cn=admin";
    con.creds.simpleCreds.bindPw = "secret";
    con.ss1 = NULL;
    /* Create handle with specified LDAP URL
    if (0 != (rc = eimCreateHandle(&handle,
                                   1dapHost,
                                   err))) {
        printf("Create handle error = %d\n", rc);
        return -1;
    }
    /* Connect with specified credentials
                                                */
   if (0 != (rc = eimConnect(&handle,
```

```
con,
                                 err))) {
          printf("Connect error = %d\n", rc);
          eimDestroyHandle(&handle, err);
          return -1;
    }
                                                     */
    /* Get registry user
    if (0 != (rc = eimListRegistryUsers(&handle,
                                            "MyRegistry",
                                            NULL,
                                            1000,
                                            list,
                                            err)))
    {
        printf("List registry users error = %d\n", rc);
        return -1;
    }
    /* Print the results
    printListResults(list);
    /* Destroy the handle
                                                     */
    rc = eimDestroyHandle(&handle, err);
    return 0;
}
void printListResults(EimList * list)
    int i;
    EimRegistryUser * entry;
    printf("
                         \n");
    printf("
                bytesReturned
                                   = %d\n", list->bytesReturned);
    printf(" bytesAvailable = %d\n", list->bytesAvailable);
printf(" entriesReturned = %d\n", list->entriesReturned);
printf(" entriesAvailable = %d\n", list->entriesAvailable);
    printf("\n");
    entry = (EimRegistryUser *)((char *)list + list->firstEntry);
    for (i = 0; i < list->entriesReturned; i++)
        printf("\n");
        printf("=======\n");
        printf("Entry %d.\n", i);
         /* Print out results */
        printListData("Registry user name",
                        entry,
                        offsetof(EimRegistryUser, registryUserName));
        printListData("description",
                        entry,
                        offsetof(EimRegistryUser, description));
        printSubListData("Additional information",
                        offsetof(EimRegistryUser, additionalInfo));
         /* advance to next entry */
         entry = (EimRegistryUser *)((char *)entry + entry->nextEntry);
    printf("\n");
void printSubListData(char * fieldName, void * entry, int offset)
```

eimListRegistryUsers

```
{
   int i;
    EimSubList * subList;
   EimAddlInfo * subentry;
    /* Address the EimSubList object */
    subList = (EimSubList *)((char *)entry + offset);
    if (subList->listNum > 0)
       subentry = (EimAddlInfo *)((char *)entry + subList->disp);
       for (i = 0; i < subList->listNum; i++)
           /* Print out results */
           printListData(fieldName,
                          subentry,
                          offsetof(EimAddlInfo, addlInfo));
            /* advance to next entry */
           subentry = (EimAddlInfo *)((char *)subentry +
                                       subentry->nextEntry);
       }
    }
void printListData(char * fieldName, void * entry, int offset)
    EimListData * listData;
   char * data;
   int dataLength;
   printf("
                %s = ",fieldName);
    /* Address the EimListData object */
   listData = (EimListData *)((char *)entry + offset);
    /* Print out results */
    data = (char *)entry + listData->disp;
    dataLength = listData->length;
   if (dataLength > 0)
       printf("%.*s\n",dataLength, data);
   else
       printf("Not found.\n");
```

eimListUserAccess

Purpose

Lists the access groups of which this user is a member.

Format

```
#include <eim.h>
int eimListUserAccess(EimHandle
                                   * eim,
                    EimAccessUser * accessUser,
                    unsigned int lengthOfListData,
                     EimList
                                  * listData,
                    EimRC
                                   * eimrc)
```

Parameters

eim

(Input) The EIM handle that a previous call to eimCreateHandle returns. A valid connection is required.

accessUser

(Input) A structure that contains the user information for which to retrieve access.

EIM ACCESS DN

Indicates a distinguished name defined in an LDAP directory that can be used to bind to the EIM domain.

EIM_ACCESS_LOCAL_USER

(z/OS does not support this; for RACF user IDs,

use EIM_ACCESS_DN instead.)

EIM_ACCESS_LOCAL_USER indicates a local user name on the system where the API runs. EIM converts the local user name to the appropriate access ID for this system.

EIM_ACCESS_KERBEROS

Indicates a Kerberos principal. EIM converts the Kerberos principal to the appropriate access ID, for example, converting petejones@therealm to ibm-kn=petejones@threalm. (To connect to an EIM domain using Kerberos information, you need to do so from a non-z/OS platform.)

The EimAccessUser structure layout follows:

```
enum EimAccessUserType {
    EIM ACCESS DN,
    EIM ACCESS KERBEROS,
    EIM ACCESS LOCAL USER
};
typedef struct EimAccessUser
    union {
        char * DN;
        char * kerberosPrincipal;
```

```
char * localUser;
    } user:
    enum EimAccessUserType userType;
} EimAccessUser;
```

lengthOfListData

(Input) The number of bytes the caller provides for the listData parameter. The minimum size required is 20 bytes.

listData

(Output) A pointer to the EimList structure. The EimList structure contains information about the returned data. The data returned is a linked list of EimUserAccess structures. The firstEntry field in the EimList structure is used to aet to the first eimUserAccess structure in the linked list. The number of completed EimUserAccess structures is returned in entriesReturned. The bytesReturned variable has the number of bytes the API used for the returned entries. If the number of entries returned is less than the number of entries available, the returned data contains as many complete EimUserAccess structures as will fit. It can also contain a partial EimUserAccess structure, but not a partial entry. The EimList structure follows:

```
typedef struct EimList
    unsigned int bytesReturned;
                                    /* Number of bytes actually returned
                                     by the API.
    unsigned int bytesAvailable;
                                    /* Number of bytes of available data
                                     that could have been returned by
                                     the API.
    unsigned int entriesReturned;
                                  /* Number of entries actually
                                     returned by the API.
    unsigned int entriesAvailable; /* Number of entries available to be
                                     returned by the API.
    unsigned int firstEntry;
                                    /* Displacement to the first linked
                                    list entry. This byte offset is
                                     relative to the start of the
                                     EimList structure.
} EimList;
```

The EimUserAccess structure follows:

```
typedef struct EimUserAccess
                                   /* Displacement to next entry. This
   unsigned int nextEntry;
                                    byte offset is relative to the
                             start of this structure.
   enum EimAccessIndicator eimAdmin;
    enum EimAccessIndicator eimRegAdmin;
    enum EimAccessIndicator eimIdenAdmin;
    enum EimAccessIndicator eimMappingLookup;
    EimSubList registries;
                                   /* EimRegistryName sublist
} EimUserAccess;
```

The registries EimSubList gives addressability to a linked list of EimRegistryName structures. The EimRegistryName structure follows:

```
typedef struct EimRegistryName
   unsigned int nextEntry;
                                    /* Displacement to next entry. This
                                     byte offset is relative to the
                                    start of this structure.
                                    /* Name
                                                                      */
   EimListData name;
} EimRegistryName;
```

The EimSubList structure follows:

```
typedef struct EimSubList
      unsigned int listNum;
                                       /* Number of entries in the list */
      unsigned int disp;
                                       /* Displacement to sublist. This
                                        byte offset is relative to the
                                        start of the parent structure, i.e.
                                        the structure containing this
                                        structure.
  } EimSubList;
The EimListData structure follows:
   typedef struct EimListData
      unsigned int length;
                                       /* Length of data
      unsigned int disp;
                                       /* Displacement to data. This byte
                                        offset is relative to the start of
                                        the parent structure, i.e. the
                                        structure containing this
                                                                         */
                                        structure.
  } EimListData;
```

eimrc

(Input) The structure in which to return error code information. If the return value is not 0, EIM sets eimrc with additional information. This parameter can be NULL. For the format of the structure, see "EimRC -- EIM return code parameter" on page 95.

Related Information

See also the following:

- "eimAddAccess" on page 98
- "eimListAccess" on page 196
- · "eimRemoveAccess" on page 250
- "eimQueryAccess" on page 246

Authorization

EIM data

EIM access groups control access to EIM data. LDAP administrators also have access to EIM data. The access groups whose members have authority to the EIM data for this API follow:

· EIM administrator

The list returned contains only the information that the user has authority to access.

z/OS authorization

The caller of the API must be APF-authorized.

Return Values

Return Value	Meaning
0	Request was successful.

Return Value	Meaning	
EACCES	Access denied. Not enough permissions to access data. EIMERR_ZOS_NO_APF_AUTH (6001)	
		Job Step TCB is not APF-authorized.
EBADDATA	eimrc is not valid.	
EBUSY	Unable to allocate internal syster	n object.
	EIMERR_NOLOCK (26)	(z/OS does not return this value.) Unable to allocate internal system object.
ECONVERT	Data conversion error.	
	EIMERR_DATA_CONVERSION	(13)
		(z/OS does not return this value.) Error occurred when converting data between code pages.
EINVAL	Input parameter was not valid.	
	EIMERR_ACCESS_USERTYPE	INVAL (3) Access user type is not valid.
	EIMERR_EIMLIST_SIZE (16)	Length of EimList is not valid. EimList must be at least 20 bytes in length.
	EIMERR_HANDLE_INVAL (17)	EimHandle is not valid.
	EIMERR_PARM_REQ (34)	Missing required parameter. Please check the API documentation.
	EIMERR_PTR_INVAL (35)	(z/OS does not return this value.) Pointer parameter is not valid.
	EIMERR_SPACE (41)	Unexpected error accessing parameter.
ENOMEM	Unable to allocate required space	9.
	EIMERR_NOMEM (27)	No memory available. Unable to allocate required space.
ENOTCONN	LDAP connection has not been n	nade.
	EIMERR_NOT_CONN (31)	Not connected to LDAP. Use the eimConnect API and try the request again.
EUNKNOWN	Unexpected exception.	
	EIMERR_LDAP_ERR (23)	Unexpected LDAP error.
	EIMERR_UNKNOWN (44)	Unknown error or unknown system state.
L		·

Example

The following example will list the access for the user with distinguished name "cn=pete,o=ibm,c=us".

```
#include <eim.h>
#include <stddef.h>
#include <stdio.h>
#include <stdlib.h>
void printListResults(EimList * list);
void printSubListData(char * fieldName, void * entry, int offset);
void printListData(char * fieldName, void * entry, int offset);
int main(int argc, char *argv[])
    int
                   rc;
```

```
eimerr[200];
    char
    EimRC
                 * err;
    EimHandle
                   handle;
    EimAccessUser user;
    EimConnectInfo con;
    char
                  listData[1000];
                 * list = (EimList * ) listData;
    EimList
                 * 1dapHost =
    char
      "ldap://eimsystem:389/ibm-eimDomainName=myEimDomain,o=mycompany,c=us";
    /* Set up error structure.
   memset(eimerr,0x00,200);
    err = (EimRC *)eimerr;
    err->memoryProvidedByCaller = 200;
    con.type = EIM SIMPLE;
    con.creds.simpleCreds.protect = EIM_PROTECT NO;
    con.creds.simpleCreds.bindDn = "cn=admin";
    con.creds.simpleCreds.bindPw = "secret";
    con.ss1 = NULL;
    /* Create handle with specified LDAP URL
    if (0 != (rc = eimCreateHandle(&handle,
                                   ldapHost,
                                   err))) {
        printf("Create handle error = %d\n", rc);
        return -1;
    }
    /* Connect with specified credentials
    if (0 != (rc = eimConnect(&handle,
                              con.
                              err))) {
        printf("Connect error = %d\n", rc);
        eimDestroyHandle(&handle, err);
        return -1;
    }
    /* Set up access user information
                                                 */
    user.userType = EIM_ACCESS_DN;
    user.user.dn = "cn=pete,o=ibm,c=us";
    /* Get user accesses
    if (0 != (rc = eimListUserAccess(&handle,
                                     &user,
                                     1000,
                                     list,
                                     err)))
        printf("List user access error = %d\n", rc);
        eimDestroyHandle(&handle, err);
        return -1;
    }
    /* Print the results
                                                 */
    printListResults(list);
    /* Destroy the handle
                                                 */
   rc = eimDestroyHandle(&handle, err);
    return 0;
void printListResults(EimList * list)
    int i;
    EimUserAccess * entry;
```

}

```
EimListData * listData:
    EimRegistryName * registry;
    printf("
   printf("
              bytesReturned
                              = %d\n", list->bytesReturned);
   printf("
              bytesAvailable = %d\n", list->bytesAvailable);
   printf("
              entriesReturned = %d\n", list->entriesReturned);
   printf(" entriesAvailable = %d\n", list->entriesAvailable);
    printf("\n");
    if (list->entriesReturned > 1)
        printf("Unexpected number of entries returned.\n");
    entry = (EimUserAccess *)((char *)list + list->firstEntry);
    if (EIM_ACCESS_YES == entry->eimAdmin)
       printf("
                  EIM Admin.\n");
   if (EIM_ACCESS_YES == entry->eimRegAdmin)
    printf(" EIM Reg Admin.\n");
   if (EIM ACCESS YES == entry->eimMappingLookup)
       printf(" EIM Mapping Lookup.\n");
    printf("
                Registries:\n");
   printSubListData("Registry names",
                     entry,
                     offsetof(EimUserAccess, registries));
    printf("\n");
void printSubListData(char * fieldName, void * entry, int offset)
   EimSubList * subList;
    EimRegistryName * subentry;
    /* Address the EimSubList object */
    subList = (EimSubList *)((char *)entry + offset);
    if (subList->listNum > 0)
        subentry = (EimRegistryName *)((char *)entry + subList->disp);
        for (i = 0; i < subList->listNum; i++)
            /* Print out results */
           printListData(fieldName,
                         subentry,
                         offsetof(EimRegistryName, name));
           /* advance to next entry */
           subentry = (EimRegistryName *)((char *)subentry +
                                      subentry->nextEntry);
       }
    }
void printListData(char * fieldName, void * entry, int offset)
    EimListData * listData;
    char * data;
   int dataLength;
    printf("
                %s = ",fieldName);
    /* Address the EimListData object */
    listData = (EimListData *)((char *)entry + offset);
```

eimListUserAccess

```
/* Print out results */
data = (char *)entry + listData->disp;
dataLength = listData->length;
     if (dataLength > 0)
           printf("%.*s\n",dataLength, data);
     else
           printf("Not found.\n");
}
```

eimQueryAccess

Purpose

Queries to check if the user has the specified access.

Format

Parameters

eim

(Input) The EIM handle that a previous call to eimCreateHandle returns. A valid connection is required.

accessUser

(Input) A structure that contains the user information for which to query access.

EIM ACCESS DN

Indicates a distinguished name defined in an LDAP directory that you can use to bind to the EIM domain.

EIM ACCESS LOCAL USER

(z/OS does not support this. Use

EIM_ACCESS_DN instead.) It indicates a local user name on the system where the API runs. The local user name is converted to the appropriate access ID for this system.

EIM ACCESS KERBEROS

Indicates a Kerberos identity. The Kerberos identity is converted to the appropriate access

ID. For example, EIM converts petejones@therealm to ibm-

kn=petejones@threalm. (To connect to an EIM domain using Kerberos information, you need

to do so from a non-z/OS platform.)

The EimAccessUser structure layout follows:

```
enum EimAccessUserType {
    EIM_ACCESS_DN,
    EIM_ACCESS_KERBEROS,
    EIM_ACCESS_LOCAL_USER
};

typedef struct EimAccessUser
{
    union {
        char * DN;
        char * kerberosPrincipal;
        char * localUser;
    } user;
    enum EimAccessUserType userType;
} EimAccessUser;
```

accessType

(Input) The type of access to check. Valid values are:

EIM_ACCESS_ADMIN (0) Administrative authority to the entire EIM

domain.

EIM ACCESS REG ADMIN (1)

Administrative authority to all registries in the

EIM domain.

EIM_ACCESS_REGISTRY (2)

Administrative authority to the registry specified in the registryName parameter.

EIM_ACCESS_IDENTIFIER_ADMIN (3)

Administrative authority to all of the identifiers in the EIM domain.

EIM ACCESS MAPPING LOOKUP (4)

Authority to perform mapping lookup operations.

registryName

(Input) The name of the EIM registry for which to check the access. Registry names are case-independent (not case-sensitive). This parameter is used only if accessType is EIM ACCESS REGISTRY. If accessType is anything other than EIM_ACCESS_REGISTRY, this parameter must be NULL.

The following special characters are not allowed in registry names:

, = + < > # ; \ *

accessIndicator

(Output) Indicates whether access is found.

EIM ACCESS NO (0) Access not found.

EIM_ACCESS_YES (1) Access found.

eimrc

(Input/Output) The structure in which to return error code information. If the return value is not 0, EIM sets eimrc with additional information. This parameter can be NULL. For the format of the structure, see "EimRC -- EIM return code parameter" on page 95.

Related Information

See also the following:

- "eimAddAccess" on page 98
- "eimListAccess" on page 196
- "eimListUserAccess" on page 239
- "eimRemoveAccess" on page 250

Authorization

EIM data

EIM access groups control access to EIM data. LDAP administrators also have access to EIM data. The access groups whose members have authority to the EIM data for this API follow:

EIM administrator

z/OS authorization

The caller of the API must be APF-authorized.

Return Values

The following table lists the return values from the API. Following each return value is the list of possible values for the messageCatalogMessageID field in the eimrc parameter for that value.

Return Value	Meaning		
0	Request was successful.		
EACCES	Access denied. Not enough perm	Access denied. Not enough permissions to access data.	
	EIMERR_ZOS_NO_APF_AUTH		
		Job Step TCB is not APF-authorized.	
EBADDATA	eimrc is not valid.		
EBUSY	Unable to allocate internal systen	n object.	
	EIMERR_NOLOCK (26)	(z/OS does not return this value.) Unable to allocate internal system object.	
ECONVERT	Data conversion error.		
	EIMERR_DATA_CONVERSION ((13)	
		(z/OS does not return this value.) Error occurred when converting data between code pages.	
EINVAL	Input parameter was not valid.		
	EIMERR_ACCESS_TYPE_INVAI	L (2) Access type is not valid.	
	EIMERR_ACCESS_USERTYPE_INVAL (3)		
		Access user type is not valid.	
	EIMERR_HANDLE_INVAL (17)	EimHandle is not valid.	
	EIMERR_PARM_REQ (34)	Missing required parameter. Please check the API documentation.	
	EIMERR_PTR_INVAL (35)	(z/OS does not return this value.) Pointer parameter is not valid.	
	EIMERR_REG_MUST_BE_NULL (55)		
		Registry name must be NULL when access type is not EIM_ACCESS_REGISTRY.	
ENOMEM	Unable to allocate required space) .	
	EIMERR_NOMEM (27)	No memory available. Unable to allocate required space.	
ENOTCONN	LDAP connection has not been made.		
	EIMERR_NOT_CONN (31)	Not connected to LDAP. Use the eimConnect API and try the request again.	
EUNKNOWN	Unexpected exception.		
	EIMERR_LDAP_ERR (23)	Unexpected LDAP error.	
	EIMERR_UNKNOWN (44)	Unknown error or unknown system state.	

Example

The following illustrates a query to see if the distinguished name "cn=pete,o=ibm,c=us" is a member of the "EIM Administrator" access group.

#include <eim.h>

```
int rc;
char eimerr[2
EimRC * err;
EimHandle handle;
             eimerr[200];
EimAccessUser user;
unsigned int indicator;
/* Set up error structure.
memset(eimerr,0x00,200);
err = (EimRC *)eimerr;
err->memoryProvidedByCaller = 200;
/* Set up access user info
                                                */
user.userType = EIM_ACCESS_DN;
user.user.DN="cn=pete,o=ibm,c=us";
/* Query access for this user.
                                                */
rc = eimQueryAccess(&handle,
                      &user,
EIM_ACCESS_ADMIN,
                      NULL,
                      &indicator,
                      Err);
```

eimRemoveAccess

Purpose

Removes the user from an EIM access group.

Format

Parameters

eim

(Input) The EIM handle that a previous call to eimCreateHandle returns. A valid connection is required.

accessUser

(Input) A structure that contains the user information from which to remove access.

EIM_ACCESS_DN

Indicates a distinguished name defined in an LDAP directory that you can use to bind to the EIM domain.

EIM ACCESS LOCAL USER

(z/OS does not support this. Use

EIM_ACCESS_DN instead.) It indicates a local user name on the system where the API runs. The local user name is converted to the appropriate access ID for this system.

EIM ACCESS KERBEROS

Indicates a Kerberos identity. The Kerberos identity is converted to the appropriate access

ID. For example, EIM converts petejones@therealm to ibm-

kn=petejones@threalm. (To connect to an EIM domain using Kerberos information, you need

to do so from a non-z/OS platform.)

The EimAccessUser structure layout follows:

```
enum EimAccessUserType {
   EIM_ACCESS_DN,
   EIM_ACCESS_KERBEROS,
   EIM_ACCESS_LOCAL_USER
};

typedef struct EimAccessUser
{
   union {
      char * DN;
      char * kerberosPrincipal;
```

```
char * localUser;
    enum EimAccessUserType userType;
} EimAccessUser;
```

accessType

(Input) The type of access to remove. Valid values are:

EIM_ACCESS_ADMIN (0)

Administrative authority to the entire EIM domain.

EIM_ACCESS_REG_ADMIN (1)

Administrative authority to all registries in the EIM domain.

EIM ACCESS REGISTRY (2)

Administrative authority to the registry specified in the registryName parameter.

EIM ACCESS IDENTIFIER ADMIN (3)

Administrative authority to all of the identifiers in the EIM domain.

EIM_ACCESS_MAPPING_LOOKUP (4)

Authority to perform mapping lookup operations.

registryName

(Input) The name of the registry from which to remove access. Registry names are case-independent (meaning, not case-sensitive). This parameter is used only if accessType is EIM_ACCESS_REGISTRY. If accessType is anything other than EIM_ACCESS_REGISTRY, this parameter must be NULL.

The following special characters are not allowed in registry names:

```
, = + < > # ; \ *
```

eimrc

(Input/Output) The structure in which to return error code information. If the return value is not 0, EIM sets eimrc with additional information. This parameter can be NULL. For the format of the structure, see "EimRC -- EIM return code parameter" on page 95.

Related Information

See also the following:

- "eimAddAccess" on page 98
- · "eimListAccess" on page 196
- "eimListUserAccess" on page 239
- "eimQueryAccess" on page 246

Authorization

EIM data

EIM access groups control access to EIM data. LDAP administrators also have access to EIM data. The access groups whose members have authority to the EIM data for this API follow:

· EIM administrator

z/OS authorization

The caller of the API must be APF-authorized.

Return Values

Return Value	Meaning		
0	Request was successful.		
EACCES	Access denied. Not enough permissions to access data.		
	EIMERR_ACCESS (1)	Insufficient access to EIM data.	
	EIMERR_ZOS_NO_APF_AUTH	(6001) Job Step TCB is not APF-authorized.	
EBADDATA	eimrc is not valid.		
EBUSY	Unable to allocate internal system	n object.	
	EIMERR_NOLOCK (26)	(z/OS does not return this value.) Unable to allocate internal system object.	
ECONVERT	Data conversion error.		
	EIMERR_DATA_CONVERSION		
		(z/OS does not return this value.) Error occurred when converting data between code pages.	
EINVAL	Input parameter was not valid.		
	EIMERR_ACCESS_TYPE_INVAI	- (2) Access type is not valid.	
	EIMERR_ACCESS_USERTYPE_INVAL (3) Access user type is not valid.		
	EIMERR_HANDLE_INVAL (17)	EimHandle is not valid.	
	EIMERR_PARM_REQ (34)	Missing required parameter. Please check the API documentation.	
	EIMERR_PTR_INVAL (35)	(z/OS does not return this value.) Pointer parameter is not valid.	
	EIMERR_REG_MUST_BE_NULI	- (55) Registry name must be NULL when access type is not	
		EIM_ACCESS_REGISTRY.	
ENOMEM	Unable to allocate required space).	
	EIMERR_NOMEM (27)	No memory available. Unable to allocate required space.	
ENOTCONN	LDAP connection has not been made.		
	EIMERR_NOT_CONN (31)	Not connected to LDAP. Use the eimConnect API and try the request again.	
EROFS	LDAP connection is for read-only	Need to connect to master.	
	EIMERR_READ_ONLY (36)	LDAP connection is for read-only. Use eimConnectToMaster to get a write connection.	
EUNKNOWN	Unexpected exception.		
	EIMERR_LDAP_ERR (23)	Unexpected LDAP error.	
	EIMERR_UNKNOWN (44)	Unknown error or unknown system state.	

Example

The following illustrates removing the distinguished name(DN) of a user from the EIM Administror access group:

#include <eim.h>

```
int
              rc;
char
              eimerr[200];
EimRC * err;
EimHandle handle;
EimAccessUser user;
/* Set up error structure.
memset(eimerr,0x00,200);
err = (EimRC *)eimerr;
err->memoryProvidedByCaller = 200;
/* Set user information
                                               */
user.userType = EIM_ACCESS_DN;
user.user.DN="cn=pete,o=ibm,c=us";
/* Remove access for this user.
                                               */
rc = eimRemoveAccess(&handle,
                      &user,
EIM_ACCESS_ADMIN,
                      NULL,
                      Err);
```

eimRemoveAssociation

Purpose

Removes an association for a user in a specified user registry with an EIM identifier.

Format

Parameters

eim

(Input) The EIM handle that a previous call to eimCreateHandle returns. A valid connection is required.

associationType

(Input) The type of association to remove. Valid values are:

```
EIM_ALL_ASSOC (0) Remove all associations.
```

EIM_TARGET (1) Remove a target association.

EIM_SOURCE (2) Remove a source association.

EIM_SOURCE_AND_TARGET (3)

Remove both a source association and a target

association.

EIM_ADMIN (4) Remove an administrative association.

idName

(Input) A structure that contains the identifier name from which to remove this association. The layout of the EimIdentifierInfo structure follows:

```
enum EimIdType {
    EIM UNIQUE NAME,
    EIM ENTRY UUID,
    EIM NAME
};
typedef struct EimIdentifierInfo
    union {
        char
                   * uniqueName;
        char
                   * entryUUID;
        char
                   * name;
    } id;
    enum EimIdType
                           idtype;
} EimIdentifierInfo;
```

The idtype in the EimIdentifierInfo structure indicates which identifier name has been provided. EIM_UNIQUE_NAME finds at most one matching

identifier. EIM_NAME results in an error if your EIM domain has more than one identifier containing the same name.

registryName

(Input) The registry name. Registry names are case-independent (meaning, not case-sensitive).

The following special characters are not allowed in registry names:

```
, = + < > # ; \ *
```

registryUserName

(Input) The registry user name. This can be normalized according to the normalization method for defined registry. The registry user name should begin with a non-blank character.

eimrc

(Input/Output) The structure in which to return error code information. If the return value is not 0, EIM sets eimrc with additional information. This parameter can be NULL. For the format of the structure, see "EimRC -- EIM return code parameter" on page 95.

Related Information

See also the following:

- "eimAddAssociation" on page 106
- · "eimGetAssociatedIdentifiers" on page 168
- "eimListAssociations" on page 201

Authorization

EIM data

EIM access groups control access to EIM data, LDAP administrators also have access to EIM data. The authority that the access group has to the EIM data depends on the type of association being removed.

For administrative and source associations, the access groups whose members have authority to the EIM data for this API follow:

- EIM Administrator
- · EIM identifiers administrator

For target associations, the access groups whose members have authority to the EIM data for this API follow:

- EIM Administrator
- · EIM registries administrator
- EIM registry *X* administrator

z/OS authorization

The caller of the API must be APF-authorized.

Return Values

Return Value	Meaning
0	Request was successful.

eimRemoveAssociation

Meaning		
Access denied. Not enough permissions to access data.		
EIMERR_ACCESS (1)	Insufficient access to EIM data.	
EIMERR_ZOS_NO_APF_AUTH		
	Job Step TCB is not APF-authorized.	
EIMERR_IDNAME_AMBIGUOUS	More than one EIM identifier was found that matches the requested identifier name.	
EIMERR_NOIDENTIFIER (25)	EIM identifier not found or insufficient access to EIM data.	
EIMERR_NOREG (28)	EIM registry not found or insufficient access to EIM data.	
Unable to allocate internal syster	n object.	
EIMERR_NOLOCK (26)	(z/OS does not return this value.) Unable to allocate internal system object.	
Data conversion error.		
EIMERR_DATA_CONVERSION	(13) (z/OS does not return this value.) Error occurred when converting data between code pages.	
Input parameter was not valid.		
EIMERR_ASSOC_TYPE_INVAL	(4) Association type is not valid.	
EIMERR_HANDLE_INVAL (17)	EimHandle is not valid.	
EIMERR_IDNAME_TYPE_INVAL	- (52) The EimldType value is not valid.	
EIMERR_PARM_REQ (34)	Missing required parameter. Please check the API documentation.	
EIMERR_PTR_INVAL (35)	(z/OS does not return this value.) Pointer parameter is not valid.	
An MVS environment or internal error has occurred.		
EIMERR_ZOS_DATA_CONVERS	SION (6011) Error occurred when converting data between code pages.	
Unable to allocate required space	e.	
EIMERR_NOMEM (27)	No memory available. Unable to allocate required space.	
LDAP connection has not been n	nade.	
EIMERR_NOT_CONN (31)	Not connected to LDAP. Use the eimConnect API and try the request again.	
LDAP connection is for read-only	. Need to connect to master.	
EIMERR_READ_ONLY (36)	LDAP connection is for read-only. Use eimConnectToMaster to get a write connection.	
	Access denied. Not enough perm EIMERR_ACCESS (1) EIMERR_ZOS_NO_APF_AUTH eimrc is not valid. Registry or identifier name is not EIMERR_IDNAME_AMBIGUOUS EIMERR_NOIDENTIFIER (25) EIMERR_NOREG (28) Unable to allocate internal system EIMERR_NOLOCK (26) Data conversion error. EIMERR_DATA_CONVERSION Input parameter was not valid. EIMERR_ASSOC_TYPE_INVAL EIMERR_HANDLE_INVAL (17) EIMERR_IDNAME_TYPE_INVAL EIMERR_PARM_REQ (34) EIMERR_PTR_INVAL (35) An MVS environment or internal EIMERR_ZOS_DATA_CONVERSION Unable to allocate required space EIMERR_NOMEM (27) LDAP connection has not been remained to the content of the content	

Return Value	Meaning		
EUNKNOWN	Unexpected exception.		
	EIMERR_LDAP_ERR (23)	Unexpected LDAP error.	
	EIMERR_UNEXP_OBJ_VIOLATION (56)		
		Unexpected object violation.	
	EIMERR_UNKNOWN (44)	Unknown error or unknown system state.	

Example

#include <eim.h>

The following illustrates remoing an administrative, source, and target association for a specified identifier:

```
#include <stdio.h>
    int
                      rc;
                      eimerr[200];
   char
    EimRC
                    * err;
   EimHandle
                      handle;
    EimIdentifierInfo x;
    /* Set up error structure.
   memset(eimerr,0x00,200);
    err = (EimRC *)eimerr;
    err->memoryProvidedByCaller = 200;
    /* Set up identifier information.
                                                 */
    x.idtype = EIM_UNIQUE_NAME;
    x.id.uniqueName = "mjones";
    /* Remove an Admin association
                                          */
    rc = eimRemoveAssociation(&handle,
                              EIM ADMIN,
                              &Χ,
                              "MyRegistry",
                              "maryjones",
                              err);
    /* Remove a source association
                                          */
    rc = eimRemoveAssociation(&handle,
                              EIM SOURCE,
                              &Χ,
                              "kerberosRegistry",
                              "mjjones",
                              err);
    /* Remove a target association
                                          */
    rc = eimRemoveAssociation(&handle,
                              EIM TARGET,
                              "MyRegistry",
                              "maryjo",
```

eimRemoveAssociation

err);

eimRemoveldentifier

Purpose

Removes an EIM identifier and all of its associated mappings from the EIM domain.

Format

```
#include <eim.h>
int eimRemoveIdentifier(EimHandle
                        EimIdentifierInfo * idName,
                                          * eimrc)
```

Parameters

eim

(Input) The EIM handle that a previous call to eimCreateHandle returns. A valid connection is required.

idName

(Input) A structure that contains the name for this identifier. EIM_NAME returns either one matching identifier or an error if your EIM domain has more than one identifier with the same non-unique name. The layout of the EimldentifierInfo structure follows:

```
enum EimIdType {
    EIM UNIQUE NAME,
    EIM ENTRY UUID,
    EIM NAME
};
typedef struct EimIdentifierInfo
    union {
        char
                   * uniqueName;
        char
                   * entryUUID;
        char
                   * name:
    } id;
    enum EimIdType
                          idtype;
} EimIdentifierInfo;
```

idtype

The idtype in the EimldentifierInfo structure indicates which identifier name has been provided. EIM UNIQUE NAME finds at most one matching identifier. EIM_NAME results in an error if your EIM domain has more than one identifier containing the same name.

eimrc

(Input/Output) The structure in which to return error code information. If the return value is not 0, EIM sets eimrc with additional information. This parameter can be NULL. For the format of the structure, see "EimRC -- EIM return code parameter" on page 95.

Related Information

See also the following:

- · "eimAddIdentifier" on page 111
- "eimChangeldentifier" on page 124
- "eimGetAssociatedIdentifiers" on page 168

• "eimListIdentifiers" on page 214

Authorization

EIM data

EIM access groups control access to EIM data. LDAP administrators also have access to EIM data. The access groups whose members have authority to the EIM data for this API follow:

• EIM administrator

z/OS authorization

The caller of the API must be APF-authorized.

Return Values

Return Value	Meaning		
0	Request was successful.		
EACCES	Access denied. Not enough permissions to access data.		
	EIMERR_ACCESS (1)	Insufficient access to EIM data.	
	EIMERR_ZOS_NO_APF_AUTH	(6001) Job Step TCB is not APF-authorized.	
EBADDATA	eimrc is not valid.		
EBADNAME	Identifier not found or insufficient	access to EIM data.	
	EIMERR_IDNAME_AMBIGUOUS	S (20) More than one EIM identifier was found that matches the requested identifier name.	
	EIMERR_NOIDENTIFIER (25)	EIM identifier not found or insufficient access to EIM data.	
EBUSY	Unable to allocate internal system object.		
	EIMERR_NOLOCK (26)	(z/OS does not return this value.) Unable to allocate internal system object.	
ECONVERT	Data conversion error.		
	EIMERR_DATA_CONVERSION (13)		
		(z/OS does not return this value.)Error occurred when converting data between code pages.	
EINVAL	Input parameter was not valid.		
	EIMERR_HANDLE_INVAL (17)	EimHandle is not valid.	
	EIMERR_IDNAME_TYPE_INVAI	_ (52) The EimIdType value is not valid.	
	EIMERR_PARM_REQ (34)	Missing required parameter. Please check the API documentation.	
	EIMERR_PTR_INVAL (35)	(z/OS does not return this value.) Pointer parameter is not valid.	
ENOMEM	Unable to allocate required space	е.	
	EIMERR_NOMEM (27)	No memory available. Unable to allocate required space.	

Return Value	Meaning	Meaning	
ENOTCONN	LDAP connection has not been	LDAP connection has not been made.	
	EIMERR_NOT_CONN (31)	Not connected to LDAP. Use the eimConnect API and try the request again.	
EROFS	LDAP connection is for read-on	LDAP connection is for read-only. Need to connect to master.	
	EIMERR_READ_ONLY (36)	LDAP connection is for read-only. Use eimConnectToMaster to get a write connection.	
EUNKNOWN	Unexpected exception.		
	EIMERR_LDAP_ERR (23)	Unexpected LDAP error.	
	EIMERR_UNEXP_OBJ_VIOLA	TION (56) Unexpected object violation.	
	EIMERR_UNKNOWN (44)	Unknown error or unknown system state.	

Example

The following example illustrates removing an EIM identifier:

```
#include <eim.h>
```

```
int
                 eimerr[200];
    char
   EimRC
                * err;
   EimHandle
                 handle;
   EimIdentifierInfo idInfo;
                                               */
   /* Set up error structure.
   memset(eimerr,0x00,200);
   err = (EimRC *)eimerr;
   err->memoryProvidedByCaller = 200;
   /* Set identifier information.
                                               */
    idInfo.idtype = EIM UNIQUE NAME;
   idInfo.id.uniqueName = "Mary Smith";
    /* Remove this identifier.
   rc = eimRemoveIdentifier(&handle,
                             &idInfo,
                             Err);
```

eimRemoveRegistry

Purpose

Removes a currently participating registry from the EIM domain.

Note: You cannot remove a system registry if there are any application registries that are a subset of the system registry.

Format

```
#include <eim.h>
                                    * eim,
int eimRemoveRegistry(EimHandle
                                   * registryName,
                     EimRC
                                    * eimrc)
```

Parameters

eim

(Input) The EIM handle that a previous call to eimCreateHandle returns. A valid connection is required.

registryName

(Input) The name of the registry to remove. Registry names are case-independent (meaning, not case-sensitive).

The following special characters are not allowed in registry names:

```
, = + < > # ; \ *
```

eimrc

(Input/Output) The structure in which to return error code information. If the return value is not 0, EIM sets eimrc with additional information. This parameter can be NULL. For the format of the structure, see "EimRC -- EIM return code parameter" on page 95.

Related Information

See also the following:

- "eimAddApplicationRegistry" on page 102
- · "eimAddSystemRegistry" on page 115
- "eimChangeRegistry" on page 128
- "eimListRegistries" on page 221

Authorization

EIM data

EIM access groups control access to EIM data. LDAP administrators also have access to EIM data. The access groups whose members have authority to the EIM data for this API follow:

· EIM administrator

z/OS authorization

The caller of the API must be APF-authorized.

Return Values

Return Value	Meaning	
0	Request was successful.	
EACCES	Access denied. Not enough permissions to access data.	
	EIMERR_ACCESS (1)	Insufficient access to EIM data.
	EIMERR_ZOS_NO_APF_AUTH (6001) Job Step TCB is not APF-authorized.
EBADDATA	eimrc is not valid.	
EBADNAME	Registry not found or insufficient a	ccess to EIM data.
	EIMERR_NOREG (28)	EIM registry not found or insufficient access to EIM data.
EBUSY	Unable to allocate internal system	object.
	EIMERR_NOLOCK (26)	(z/OS does not return this value.) Unable to allocate internal system object.
ECONVERT	Data conversion error.	
	EIMERR_DATA_CONVERSION (13)	
		(z/OS does not return this value.) Error occurred when converting data between code pages.
EINVAL	Input parameter was not valid.	
	EIMERR_HANDLE_INVAL (17)	EimHandle is not valid.
	EIMERR_PARM_REQ (34)	Missing required parameter. Please check the API documentation.
	EIMERR_PTR_INVAL (35)	(z/OS does not return this value.) Pointer parameter is not valid.
ENOMEM	Unable to allocate required space.	
	EIMERR_NOMEM (27)	No memory available. Unable to allocate required space.
ENOTCONN	LDAP connection has not been made.	
	EIMERR_NOT_CONN (31)	Not connected to LDAP. Use either the eimConnect or eimConnectToMaster API and try the request again.
ENOTSAFE	Cannot delete a system registry w defined.	hen an application registry has this system registry
	EIMERR_REG_NOTEMPTY (40)	Cannot delete a system registry when an application registry has this system registry defined.
EROFS	LDAP connection is for read-only.	Need to connect to master.
	EIMERR_READ_ONLY (36)	This LDAP connection has "read-only" access. A connection to the master LDAP server with read/write is required to complete this operation. Use eimConnectToMaster to get a write connection.

eimRemoveRegistry

Return Value	Meaning	
EUNKNOWN	Unexpected exception.	
	EIMERR_LDAP_ERR (23)	Unexpected LDAP error.
	EIMERR_UNEXP_OBJ_VIOLATION (56)	
		Unexpected object violation.
	EIMERR_UNKNOWN (44)	Unknown error or unknown system state.

Example

The following example illustrates removing an EIM registry:

#include <eim.h>

```
int
              rc;
char
             eimerr[200];
EimRC
           * err;
EimHandle handle;
/* Set up error structure.
                                             */
memset(eimerr,0x00,200);
err = (EimRC *)eimerr;
err->memoryProvidedByCaller = 200;
/* Remove the registry
rc = eimRemoveRegistry(&handle, "MyRegistry", err);
```

eimRetrieveConfiguration

Purpose

This API reads the configuration information for the system to use. On z/OS use RACF services instead to retrieve configuration information.

This API retrieves the EIM configuration information for this system.

Format

```
#include <eim.h>
int eimRetrieveConfiguration(unsigned int
                                            lengthOfEimConfig.
                            EimConfig
                                           * configData,
                            int
                                            ccsid,
                            EimRC
                                           * eimrc)
```

Parameters

IengthOfEimConfig

(Input) The number of bytes the caller provides for the configuration information. The minimal size required is 36 bytes.

configData

(Output) A pointer to the data to return. The EimConfig structure contains information about the returned data. The API returns as much data as space has been provided. The EimConfig structure follows:

```
typedef struct EimConfig
   unsigned int bytesReturned;
                                    /* Number of bytes actually returned
                                    by the API.
   unsigned int bytesAvailable;
                                    /* Number of bytes of available data
                                    that could have been returned by
                                    the API.
   int
                enable:
                                   /* Flag to indicate if enabled to
                                      participate in EIM domain
                                      0 = not enabled
                                      1 = enabled
   EimListData ldapURL;
                                   /* ldap URL for domain controller */
   EimListData localRegistry; /* Local system registry
                                                                     */
   EimListData kerberosRegistry; /* Kerberos registry
} EimConfig;
```

The EimListData structure follows:

```
typedef struct EimListData
    unsigned int length;
                                    /* Length of data
    unsigned int disp;
                                    /* Displacement to data. This byte
                                    offset is relative to the start of
                                     the parent structure, i.e. the
                                     structure containing this
                                     structure.
} EimListData;
```

ccsid

(Input) The coded character set identifier (CCSID) for the output data. If the ccsid is 0 or 65535, EIM uses the default job CCSID.

eimrc

(Input/Output) The structure in which to return error code information. If the

eimRetrieveConfiguration

return value is not 0, EIM sets eimrc with additional information. This parameter can be NULL. For the format of the structure, see "EimRC -- EIM return code parameter" on page 95.

Related Information

See also the following:

• "eimSetConfiguration" on page 269

Authorization

This API requires APF authorization to use.

Return Values

Return Value	Meaning	
EACCES	Access denied. Not enough permissions to access data.	
	EIMERR_ZOS_NO_APF_AUTH (6001)	
	Job Step TCB is not APF-authorized.	
ENOTSUP	Operation is not supported.	
	EIMERR_API_NOTSUPP (6012) The EIM API is not supported	

eimSetAttribute

Purpose

Sets attributes in the EIM handle structure.

Format

#include <eim.h>

```
int eimSetAttribute(EimHandle
                                 * eim,
                 enum EimHandleAttr attrName,
                 void
                        * attrValue.
                 EimRC
                                 * eimrc)
```

Parameters

eim

(Input) The EIM handle that a previous call to eimCreateHandle returns.

attrName

(Input) The name of the attribute to set. This can be:

EIM HANDLE CCSID (0)

(z/OS does not support this value.) This is the CCSID of character data that the caller of the EIM APIs passes by using the specified EIM handle. This field is a 4-byte integer. When a handle is created, this is set to the job default CCSID.

attrValue

(Input) A pointer to the attribute value.

eimrc

(Input/Output) The structure in which to return error code information. If the return value is not 0. EIM sets eimrc with additional information. This parameter can be NULL. For the format of the structure, see "EimRC -- EIM return code parameter" on page 95.

Related Information

See also the following:

- "eimConnect" on page 140
- "eimConnectToMaster" on page 145
- "eimCreateHandle" on page 156
- · "eimDestroyHandle" on page 164
- · "eimGetAttribute" on page 175

Authorization

z/OS authorization

The caller of the API must be APF-authorized.

Return Values

eimSetAttribute

Return Value	Meaning	
0	Request was successful.	
EACCES	Access denied. Not enough permissions to access data.	
	EIMERR_ACCESS (1)	Insufficient access to EIM data.
EIMERR_ZOS_NO_APF_AUTH (6001)		(6001)
		Job Step TCB is not APF-authorized.
ENOTSUP	Attribute type is not supported.	
	EIMERR_ATTR_NOTSUPP (6)	The specified attribute is not supported.

eimSetConfiguration

Purpose

This API sets the configuration information for the system to use. On z/OS, use RACF services to set the configuration information. This API has no effect on the configuration.

Format

#include <eim.h>

```
int eimSetConfiguration(int
                                         enable,
                                       * ldapURL,
                        char
                                       * localRegistry,
                        char
                                       * kerberosRegistry,
                        int
                                         ccsid,
                        EimRC
                                       * eimrc)
```

Parameters

enable

(Input) Indicates if this system is able to establish new connections in order to participate in an EIM domain. Possible values are:

Not enabled to participate in EIM domain. You cannot establish

new connections with the configured EIM domain.

non-zero Enabled to participate in EIM domain. You can establish new

connections with the EIM domain.

IdapURL

(Input) A uniform resource locator (URL) that contains the EIM configuration information for the EIM domain controller. This information is used for all EIM operations. The maximum size for this URL is 1000 bytes. Possible values are:

NULL A value of NULL indicates that the LDAP URL

that the system stores should not change.

(*NONE) This value indicates that this system is **EIM CONFIG NONE**

not configured for EIM.

A URL that contains EIM domain controller **IdapURL**

information. This URL has one of the following

formats:

ldap://host:port/dn

host:port

Is the name of the host on which the EIM domain controller is running. (The port number is optional.)

dn Is the distinguished name for the domain entry.

Examples:

ldap://systemx:389/ibm-eimDomainName=myEimDomain.o=myCompany.c=us ldaps://systemy:636/ibm-eimDomainName=thisEimDomain,o=myCompany,c=us

Note: In contrast with ldap, ldaps indicates that this host and port combination uses SSL and TLS.

eimSetConfiguration

 	localRegistry (Input) The local EIM system registry name. The maximum size for this registry name is 256 bytes. Possible values are:			
1 1 1	NULL	A value of NULL indicates that the local registry name that the system stores should not change.		
1	EIM_CONFIG_NONE	(*NONE) This value indicates that there is no local system registry.		
I	registry	The local EIM system registry name.		
1 1 1	, , ,	erberosRegistry (Input) The EIM Kerberos registry name. The maximum size for this registry name is 256 bytes. Possible values are:		
1 1 1	NULL	A value of NULL indicates that the EIM Kerberos registry that the system stores should not change.		
1	EIM_CONFIG_NONE	(*NONE) This value indicates that there is no Kerberos registry for EIM.		
1	registry	The EIM Kerberos registry name. This is the Kerberos realm name.		
1 1 1	ccsid (Input) The CCSID of the input default job CCSID.	(Input) The CCSID of the input data. If the <i>ccsid</i> is 0 or 65535, EIM uses the		
 	imrc (Input/Output) The structure in which to return error code information. If the return value is not 0, EIM sets eimrc with additional information. This parameter can be NULL. For the format of the structure, see "EimRC EIM return code parameter" on page 95.			

Related Information

None.

Authorization

This API requires APF authorization to use.

Return Values

The following table lists the return values from the API. Following each return value is the list of possible values for the messageCatalogMessageID field in the eimrcparameter for that value.

	Return Value	Meaning		
I	EACCES	Access denied. Not enough permissions to access data.		
l		EIMERR_ZOS_NO_APF_AUTH (6001)		
		Job Step TCB is not APF-authorized.		
I	ENOTSUP	Operation is not supported.		
I		EIMERR_API_NOTSUPP (6012) The EIM API not supported.		

Chapter 10. EIM header file and example

eim.h

The eim.h header file resides in the HFS in the /usr/include directory. You include eim.h in all applications using EIM APIs.

Note: For the latest version of the eim.h header file refer to the Hierarchical File System (HFS).

```
??=ifdef COMPILER VER
 ??=pragma filetag ("IBM-1047")
??=endif
/*
* Source file: eim.h 1.7.1.1
* Last Updated: 4/11/03 10:52:01
/*
/*
    Licensed Materials - Property of IBM
/*
    5694-A01
    (C) Copyright IBM Corp. 2002
/*
    Status = HIT7708
#ifndef EIM h
#define EIM h
#ifdef __cplusplus
  #pragma info(none)
  #pragma nomargins nosequence
  #pragma checkout(suspend)
/* Header File Name: eim.h
/*
/* Descriptive Name: Enterprise Identity Mapping (EIM) APIs
/* Description:
/*
        Defines prototypes, macros, variables, and
        structures to be used with the EIM APIs.
/* Header Files Included:
/*
/* Macros List:
/*
/*
/* Structure List:
/*
/*
/* Function Prototype List:
  Change Activity:
   CFD List:
/*
   FLAG REASON
              LEVEL DATE
                           PGMR
                                  CHANGE DESCRIPTION
/*
   $A0= D9860600
                 5D20 020202 ROCH
                                  New include.
                                                   */
   $A1= P9A04903
                 5D20 020330 ROCH
                                  Fix AIX registry type. */
```

© Copyright IBM Corp. 2004

```
/*** END HEADER FILE SPECIFICATIONS *************************
#if ( OS400 TGTVRM >= 510)
#pragma datamodel(P128)
#endif
#ifndef MVS
                                                      /*@P1C*/
#include "gssapi.h"
                                                       /*@P1C*/
#else
#include <skrb/gssapi.h>
#endif
                                                       /*@P1A*/
#ifdef __cplusplus
extern "C" {
#endif
#pragma enum(4)
/* On z/OS, define non-standard errno values if not defined in the */
/*----
#ifdef __MVS__
                                                     /*@P2A*/
 #include <errno.h>
                                                /*@P2A*/
 #ifndef EBADDATA
                                                     /*@P2A*/
 #define EBADDATA
                     245 /* Data invalid.
                                                       @P2A*/
 #endif
                                                      /*@P2A*/
                                                     /*@P2A*/
 #ifndef EUNKNOWN
                      246 /* Unknown system state.
 #define EUNKNOWN
                                                      @P2A*/
                                                      /*@P2A*/
 #endif
 #ifndef ENOTSUP
                                                      /*@P2A*/
 #define ENOTSUP 247 /* Operation not supported.
                                                      @P2A*/
 #endif
                                                      /*@P2A*/
 #ifndef EBADNAME
 #define EBADNAME 248 /* Invalid file name specified. @P2A*/
 #endif
                                                     /*@P2A*/
 #ifndef ENOTSAFE
                                                      /*@P2A*/
 #define ENOTSAFE 249 /* Function not allowed.
 #endif
#endif
/* Constants
/*-----*/
#define EIM_HANDLE_SIZE
                        16 /* EIM Handle size
#define EIM_LIST_MIN_SIZE 20 /* Minimal size for EimList
                             structure
#define EIM_RC_MIN_SIZE 48 /* Minimal size for EimRc
                              structure
                                                            */
#define EIM_CONFIG_MIN_SIZE 36 /* Minimal size for EimConfig
                              structure
#define EIM_ATTRIBUTE_MIN_SIZE 16 /* Minimal size for EimAttribute
                               structure
#define EIM_LDAP_URL_MAX 1000 /* Maximum size for LDAP URL
#define EIM_LOCREG_MAX 256 /* Maximum size for local registry */ #define EIM_KRBREG_MAX 256 /* Maximum size for kerberos registry*/
#define EIM_UNIQUE_ADD_SIZE 20 /* Minimal additional size required for
```

```
identifier unique name
                                                */
/* Configuration constants
/*----*/
#define EIM CONFIG NONE "*NONE"
/*-----*/
/* Normalization methods
#define EIM NORM CASE IGNORE "-caseIgnore"
#define EIM NORM CASE EXACT "-caseExact"
/* Registry types
/*-----/
#define EIM REGTYPE RACF "1.3.18.0.2.33.1-caseIgnore"
#define EIM_REGTYPE_OS400 "1.3.18.0.2.33.2-caseIgnore"
#define EIM_REGTYPE_KERBEROS_EX "1.3.18.0.2.33.3-caseExact"
#define EIM_REGTYPE_KERBEROS_IG "1.3.18.0.2.33.4-caseIgnore"
#define EIM_REGTYPE_AIX "1.3.18.0.2.33.5-caseExact"
#define EIM_REGTYPE_NDS "1.3.18.0.2.33.6-caseIgnore"
#define EIM_REGTYPE_LDAP "1.3.18.0.2.33.7-caseIgnore"
#define EIM REGTYPE POLICY DIRECTOR "1.3.18.0.2.33.8-caseIgnore"
#define EIM_REGTYPE_WIN2K "1.3.18.0.2.33.9-caseIgnore"
/*-----*/
/* Registry alias types
/*-----
#define EIM ALIASTYPE DNS "DNSHostName"
#define EIM ALIASTYPE KERBEROS "KerberosRealm"
#define EIM_ALIASTYPE_ISSUER "IssuerDN"
#define EIM_ALIASTYPE_ROOT "RootDN"
#define EIM_ALIASTYPE_TCPIP "TCPIPAddress"
#define EIM ALIASTYPE LDAPDNSHOSTNAME "LdapDnsHostName"
/*-----*/
/* EimHandle Attributes */
enum EimHandleAttr {
   EIM HANDLE CCSID,
  /* Attributes to change, add or remove
/*-----//
enum EimChangeType {
  EIM CHG,
   EIM ADD,
   EIM RMV
};
enum EimDomainAttr
  /* Change type:
EIM_DOMAIN_DESCRIPTION /* Change
};
enum EimRegistryAttr
```

```
/* Change type:
EIM_REGISTRY_DESCRIPTION, /* Change
EIM_REGISTRY_LABELEDURI /* Change
                                                                      */
enum EimRegistryUserAttr
    /* Change type:

EIM_REGISTRYUSER_DESCRIPTION, /* Change

EIM_REGISTRYUSER_ADDL_INFO /* Add or remove
};
enum EimIdentifierAttr
   /* Change type:
EIM_IDENTIFIER_DESCRIPTION, /* Change
EIM_IDENTIFIER_NAME, /* Add or remove
EIM_IDENTIFIER_ADDL_INFO /* Add or remove
/*-----*/
EIM TARGET,
    EIM_SOURCE,
    EIM_SOURCE_AND_TARGET,
    EIM ADMIN
};
/* EIMRegistryKind
enum EimRegistryKind {
    EIM_ALL_REGISTRIES, /* System and application */
    EIM_SYSTEM_REGISTRY,
    EIM_APPLICATION_REGISTRY
typedef struct EIMHandle
   char handle[EIM HANDLE SIZE];
} EimHandle;
/* Eim Connect Information
enum EimPasswordProtect {
    EIM PROTECT NO,
    EIM_PROTECT_CRAM_MD5,
    EIM_PROTECT_CRAM_MD5_OPTIONAL
};
enum EimConnectType {
    EIM SIMPLE,
    EIM KERBEROS,
    EIM_CLIENT_AUTHENTICATION
};
typedef struct EimSimpleConnectInfo
     enum EimPasswordProtect protect;
     char * bindDn;
     char * bindPw;
} EimSimpleConnectInfo;
```

```
typedef struct EimSSLInfo
    char * keyring;
    char * keyring_pw;
    char * certificateLabel;
} EimSSLInfo;
typedef\ struct\ {\tt EimConnectInfo}
    enum EimConnectType type;
    union {
        gss_cred_id_t * kerberos;
        EimSimpleConnectInfo simpleCreds;
    } creds;
  EimSSLInfo * ssl;
} EimConnectInfo;
/*-----/
/* EimIdAction
enum EimIdAction {
   EIM FAIL,
   EIM GEN UNIQUE
     -----*/
   EimIdentifierInfo
/*----*/
enum EimIdType {
   EIM UNIQUE NAME,
   EIM_ENTRY_UUID,
   EIM NAME
};
typedef struct EimIdentifierInfo
   union {
      char
                * uniqueName;
      char
                * entryUUID;
      char
                * name;
   } id;
   enum EimIdType
                      idtype;
} EimIdentifierInfo;
                                                             */
/*
     Return code structure
                                                             */
/*
                                                             */
typedef struct EimRC {
   unsigned int memoryProvidedByCaller; /* Input: Size of the entire RC
                                structure. This is filled in by
                                the caller. This is used to tell
                                the API how much space was provided
                                for substitution text
   unsigned int memoryRequiredToReturnData;/* Output: Filled in by API
                                to tell caller how much data could
                                have been returned. Caller can then
                                determine if the caller provided
                                enough space (i.e. if the entire
                                substitution string was able to be
                                copied to this structure. */
   int returnCode;
                                /* Same as the errno returned as the
                                rc for the API
                               /* Message catalog set number
   int messageCatalogSetNbr;
                                                             */
   int messageCatalogMessageID;
                               /* Message catalog message id
                                                             */
   int ldapError;
                               /* ldap error, if available
                                                             */
                               /* SLL error, if available
   int sslError;
                                                              */
                               /* Reserved for future use
          reserved[16];
   char
```

```
unsigned int substitutionTextLength; /* Length of substitution text
                                  excluding a null-terminator which
                                  may or may not be present
   char substitutionText[1];
                            /* further info describing the
                                  error.
} EimRC;
/*-----*/
    Access structures
                                                                 */
/*
/*-----
enum EimAccessUserType {
   EIM_ACCESS_DN,
   EIM ACCESS KERBEROS,
   EIM_ACCESS_LOCAL_USER
typedef struct EimAccessUser
   union {
       char * dn;
       char * kerberosPrincipal;
       char * localUser;
   enum EimAccessUserType userType;
} EimAccessUser;
enum EimAccessType {
   EIM ACCESS ADMIN,
   EIM_ACCESS_REG_ADMIN,
   EIM_ACCESS_REGISTRY,
   EIM ACCESS IDENTIFIER ADMIN,
   EIM ACCESS MAPPING LOOKUP
};
enum EimAccessIndicator {
   EIM ACCESS NO,
   EIM ACCESS YES
   EimListData - this is used to access the data elements. */ EimSubList - this is used to access sub lists within the */
/*
/* list information returned.
typedef struct EimListData
   unsigned int length;
                             /* Length of data */
/* Displacement to data. This byte
   unsigned int disp;
                                 offset is relative to the start of
                                 the parent structure i.e. the
                                  structure containing this
                                  structure
} EimListData;
typedef struct EimSubList
                              /* Number of entries in the list */
/* Displacement to sublist. This
   unsigned int listNum;
   unsigned int disp;
                                 byte offset is relative to the
                                  start of the parent structure i.e.
                                  the structure containing this
                                  structure
} EimSubList;
```

```
EimConfig
         Information returned from eimRetrieveConfiguration() API.
         ._____
typedef struct EimConfig
                                  /* Number of bytes actually returned
   unsigned int bytesReturned;
                                   by the API
   unsigned int bytesAvailable;
                                   /* Number of bytes of available data
                                   that could have been returned by
                                   the API
   int
                enable;
                                  /* Flag to indicate if enabled to
                                     participate in EIM domain
                                     0 = not enabled
                                     1 = enabled
   EimListData ldapURL; /* ldap URL for domain controller */
EimListData localRegistry; /* Local system registry */
   EimListData kerberosRegistry; /* Kerberos registry
} EimConfig;
/*
/*
     Information returned from eimGetAttribute() API.
typedef struct EimAttribute
                                  /* Number of bytes actually returned
   unsigned int bytesReturned;
                                   by the API
   unsigned int bytesAvailable;
                                  /* Number of bytes of available data
                                   that could have been returned by
                                   the API
                                   /* handle attribute
   EimListData attribute;
                                                                    */
} EimAttribute;
     EimList - this is used by all EIM APIs that return a list.
/*
               It gives information on the amount of information
               returned and then gives access to the first list
                                                                    */
/*--
typedef struct EimList
                                  /* Number of bytes actually returned
   unsigned int bytesReturned;
                                   by the API
                                   /* Number of bytes of available data
   unsigned int bytesAvailable;
                                   that could have been returned by
                                   the API
   unsigned int entriesReturned;
                                  /* Number of entries actually
                                   returned by the API
   unsigned int entriesAvailable; /* Number of entries available to be
                                   returned by the API
   unsigned int firstEntry;
                                   /* Displacement to the first linked
                                   list entry. This byte offset is
                                   relative to the start of the
                                   EimList structure.
} EimList:
     FimDomain
      List information returned by the following APIs:
       eimListDomains
typedef struct EimDomain
   unsigned int nextEntry;
                                 /* Displacement to next entry. This
                                   byte offset is relative to the
                                   start of this structure
                                  /* Domain name
   EimListData name;
```

```
EimListData dn; /* Distinguished name for the domain
              */
    EimListData description; /* Description
} EimDomain;
/* List information returned by the following APIs:
/* eimListRegistries
/* eimGetRegistryFromAlias
                                                                             */
                                                                             */
/*-----*/
typedef struct EimRegistry
    unsigned int nextEntry; /* Displacement to next entry. This byte offset is relative to the start of this structure */
enum EimRegistryKind kind; /* Kind of registry */
EimListData name; /* Registry name */
EimListData type; /* Registry type */
EimListData description; /* Description */
EimListData entryUUID; /* Entry UUID */
EimListData URI; /* URI */
FimlistData systemRegistryName: /* System registry name */
    EimListData systemRegistryName; /* System registry name
    EimSubList registryAlias; /* EimRegistryAlias sublist */
} EimRegistry;
/* EimIdentifier
                                                                              */
/* eimListIdentifiers
/* eimGetAssociatedIdentifiers
/*------
      List information returned by the following APIs:
typedef struct EimIdentifier
    unsigned int nextEntry; /* Displacement to next entry. This byte offset is relative to the start of this structure */
EimListData uniquename; /* Unique name */
EimListData description; /* Description */
EimSubList names; /* UUID */
EimSubList additionalInfo; /* EimIdentifierName sublist */
eimIdentifier:
} EimIdentifier;
/*-----*/
/* EimAssociation
/* List information returned by the following APIs:
/* eimListAssociations
                                                                              */
        eimListAssociations
/*----*/
typedef struct EimAssociation
    unsigned int nextEntry; /* Displacement to next entry. This
                                       byte offset is relative to the
                                        start of this structure
    enum EimAssociationType associationType; /* Type of association */
    EimListData registryType; /* Registry type */
EimListData registryName; /* Registry name */
EimListData registryUserName; /* Registry user name */
} EimAssociation;
/*-----*/
/* EimRegistryAlias
    List information returned by the following APIs:
/*
                                                                              */
/*
          eimGetRegistryAlias
                                                                              */
/*
          Supplemental list information for the following structs:
/*
         EimRegistry
/*-----*/
```

```
typedef struct EimRegistryAlias
  start of this s
/* Alias type
/* Alias value
                        start of this structure
  EimListData type;
  EimListData value;
} EimRegistryAlias;
/* EimRegistryUser
/*
   List information returned by the following APIs:
/*
     eimListRegistryUsers
      -----
typedef struct EimRegistryUser
  unsigned int nextEntry; /* Displacement to next entry. This
                byte offset is relative to the
                        start of this structure */
  EIMLISTUATA registryUserName; /* Name */
EimListData description; /* Description */
EimSubList additionalInfo; /* EimAddlInfo sublist */
  EimListData registryUserName; /* Name
} EimRegistryUser;
/* EimTargetIdentity
                                                */
  List information returned by the following APIs:
   eimGetTargetFromSource
eimGetTargetFromIdentifier
                                                */
/*----
typedef struct EimTargetIdentity
  byte offset is relative to the
                        start of this structure */
  EimListData userName; /* User name
} EimTargetIdentity;
/* EimIdentifierName
/* Supplemental list information for the following structs:
                                               */
/*-----*/
typedef struct EimIdentifierName
  unsigned int nextEntry; /* Displacement to next entry. This
                       byte offset is relative to the start of this structure
                    siart of
/* Name
  EimListData name;
                                               */
} EimIdentifierName;
/* EimRegistryName
/* List information returned by the following APIs:
    eimGetRegistryNameFromAlias
/*
                                                */
/*-----/
typedef struct EimRegistryName
  start of this structure
EimListData name; /* Name } EimRegistryName;
/*-----
/* EimAddlInfo
/*-----
/*
    Supplemental list information for the following structs: */
/*
    EimRegistryUser
```

```
/*-----*/
typedef struct EimAddlInfo
  start of this structure
  EimListData addlInfo; /* Additional info
                                                          */
} EimAddlInfo;
/* EimAccess
/* List information returned by the following APIs: */
/*-----*/
typedef struct EimAccess
  unsigned int nextEntry; /* Displacement to next entry. This
                             byte offset is relative to the start of this structure */
                          /* User with access. This data will
   EimListData user;
                             be in the format of the dn for for access id
} EimAccess;
/* EimUserAccess
/* List information returned by the following APIs: */
    eimListUserAccess
typedef struct EimUserAccess
   unsigned int nextEntry; /* Displacement to next entry. This
       byte offset is relative to the start of this structure */
   enum EimAccessIndicator eimAdmin;
   enum EimAccessIndicator eimRegAdmin;
   enum EimAccessIndicator eimIdenAdmin;
   enum EimAccessIndicator eimMappingLookup;
   EimSubList registries; /* EimRegistryName sublist
} EimUserAccess;
/*
    Domain
                                                           */
/*
int eimCreateDomain
  (
   char * ldapURL, /* Input: ldap URL that indicates
  host, port, parent dn */
EimConnectInfo connectInfo, /* Input: Connection information */
char * description, /* Input: Domain description */
EimRC * eimrc /* Input/Output: return code */
   );
int eimDeleteDomain
  (
   char * ldapURL, /* Input: ldap URL that indicates
   host, port, parent dn */
EimConnectInfo connectInfo, /* Input: Connection information */
   EimRC * eimrc /* Input/Output: return code */
   );
```

```
int eimChangeDomain
   (
    char
                   * 1dapURL,
                                     /* Input: ldap URL that indicates
                                      host, port, parent dn
                    connectInfo,
                                    /* Input: Connection information */
   EimConnectInfo
    enum EimDomainAttr attrName,
                                    /* Input: Attribute to change
                                    /* Input: New attribute value
                   * attrValue,
                                                                       */
                                   /* Input: Type of change
    enum EimChangeType changeType,
                                                                       */
   EimRC
                   * eimrc
                                     /* Input/Output: return code
                                                                       */
    );
int eimListDomains
   (
                   * 1dapURL,
                                    /* Input: ldap URL that indicates
   char
                                      host, port, parent dn
                                    /* Input: Connection information
    EimConnectInfo
                     connectInfo,
                     lengthOfListData, /* Input: size provided for
   unsigned int
                                       listData
    EimList
                   * listData,
                                     /* Output: In EimList the field
                                        firstEntry will get to the
                                        first EimDomain element.
    EimRC
                                    /* Input/Output: return code
                   * eimrc
                                                                       */
    );
                                                                       */
      Configuration
                                                                       */
                                                                       */
int eimSetConfiguration
   (
    int
                     enable,
                                    /* Input: indicate if enabled to
                                       participate in EIM domain
                                       0 = not enabled
                                       1 = enabled
                                                                       */
                                     /* Input: LDAP URL configuration
                   * 1dapURL,
    char
                                       information: host, port and
                                      domain dn
                                                                        */
                   * localRegistry, /* Input: Local registry name
    char
                                                                       */
                   * kerberosRegistry, /* Input: Kerberos registry
    char
                                                                       */
    int
                     ccsid,
                                    /* CCSID of the input data
                                                                       */
                                    /* Input/Output: return code
    EimRC
                   * eimrc
                                                                       */
    );
int eimRetrieveConfiguration
   unsigned int
                     lengthOfEimConfig, /* Input: size provided for
                                       configData
                                                                       */
   EimConfig
                   * configData,
                                     /* Output: Configuration data
                                       returned.
                                                                       */
    int
                     ccsid,
                                    /* CCSID the data will be returned
                                       in
    EimRC
                                     /* Input/Output: return code
                                                                        */
                                                                       */
      Handles
                                                                       */
int eimCreateHandle
    EimHandle
                   * eim,
                                     /* Output: eimHandle
                                                                       */
                   * 1dapURL,
                                     /* Input: ldap URL that indicates
    char
                                      host, port, parent dn
                                                                       */
    EimRC
                   * eimrc
                                    /* Input/Output: return code
                                                                       */
   );
```

```
int eimDestroyHandle
   (
    EimHandle
                    * eim,
                                     /* Input: eimHandle
   EimRC
                    * eimrc
                                     /* Input/Output: return code
   );
int eimGetAttribute
   (
                                   /* Input: Eim handle
    EimHandle
                   * eim,
    enum EimHandleAttr attrName, /* Input: name of attribute to get
    unsigned int lengthOfEimAttribute, /* Input: size provided for
                                         EimAttribute
    EimAttribute * attribute,
                                      /* Output: Attribute data
                                        returned.
    EimRC
                    * eimrc
                                      /* Input/Output: return code
    );
int eimSetAttribute
   (
   EimHandle * eim, /* Input: Eim handle *, enum EimHandleAttr attrName, /* Input: name of attribute to set
                   * attrValue, /* Input: Pointer to buffer to
    void
                                      the new attribute value
    EimRC
                   * eimrc
                                     /* Input/Output: return code
    );
                                                                          */
     Connect
                                                                          */
/*
/*----
int eimConnect
   (
   EimHandle * eim, /* Input: Eim handle */
EimConnectInfo connectInfo, /* Input: Connection information */
EimRC * eimrc /* Input/Output: return code */
   );
int eimConnectToMaster
   (
    EimHandle * eim,
                                  /* Input: Eim handle
    {\tt EimConnectInfo } \quad {\tt connectInfo, } \quad /{\star} \; {\tt Input: Connection } \; {\tt information} \quad {\star} /
    EimRC * eimrc /* Input/Output: return code
    );
                                                                          */
      Registries
                                                                          */
int eimAddSystemRegistry
   (
                                     /* Input: Eim handle
    EimHandle
                   * eim,
                   * registryName, /* Input: Registry name
    char
                  * registryType, /* Input: Registry type
    char
                   * description, /* Input: Description
    char
                                    /* Input: URI
    char
                   * URI,
    EimRC
                                    /* Input/Output: return code
                   * eimrc
    );
int eimAddApplicationRegistry
```

```
EimHandle
                                    /* Input: Eim handle
                   * eim,
                                                                       */
    char
                   * registryName, /* Input: Registry name
    char
                   * registryType, /* Input: Registry type
                   * description, /* Input: Description
    char
                   * systemRegistryName, /* Input: Associated system
   char
                                       registry
    EimRC
                   * eimrc
                                    /* Input/Output: return code
   );
int eimRemoveRegistry
   EimHandle
                   * eim,
                                    /* Input: Eim handle
                                                                       */
                   * registryName, /* Input: Registry name
    char
                                                                       */
    EimRC
                   * eimrc
                                    /* Input/Output: return code
                                                                       */
    );
int eimChangeRegistry
   (
   EimHandle
                                    /* Input: Eim handle
                   * eim,
                                                                       */
                   * registryName,
                                    /* Input: Registry name
    char
    enum EimRegistryAttr attrName,
                                    /* Input: name of attribute to
                                     change.
                                                                       */
                   * attrValue,
                                    /* Input: new value for attribute */
    enum EimChangeType changeType, /* Input: Type of change to make */
    EimRC
                   * eimrc
                                    /* Input/Output: return code
   );
int eimListRegistries
    EimHandle
                                    /* Input: Eim handle
                   * eim,
                                                                       */
                   * registryName, /* Input: Registry name
   char
                                                                       */
                   * registryType, /* Input: Registry type
                                                                       */
    enum EimRegistryKind registryKind,/* Input: Registry kind
                                                                       */
   unsigned int
                     lengthOfListData, /* Input: size provided for
                                       listData
                   * listData,
                                    /* Output: In EimList the field
    EimList
                                       firstEntry will get to the
                                       first EimRegistry element
                                                                       */
    EimRC
                   * eimrc
                                    /* Input/Output: return code
   );
                                                                      */
     Identifier
                                                                      */
                                                                       */
int eimAddIdentifier
   (
   EimHandle
                                    /* Input: Eim handle
                   * eim,
                                                                       */
                   * name,
                                    /* Input: Requested name for
                                       Identifier
   enum EimIdAction nameInUseAction, /* Input: Action to take if the
                                     requested name is already in use */
   unsigned int * sizeOfUniqueName, /* Input/Output: size of
                                     uniqueName field
                                                                       */
                   * uniqueName,
                                    /* Output: Unique name
                                                                       */
    char
                                    /* Input: Description
    char
                   * description,
                                                                       */
                                    /* Input/Output: return code
    EimRC
                   * eimrc
                                                                       */
int eimRemoveIdentifier
    EimHandle
                   * eim,
                                    /* Input: Eim handle
    EimIdentifierInfo * idName,
                                    /* Input: Identifier info
                                    /* Input/Output: return code
    EimRC
                   * eimrc
```

```
);
int\ eimChangeIdentifier
   EimHandle
                  * eim,
                                   /* Input: Eim handle
    EimIdentifierInfo * idName, /* Input: Identifier info
    enum EimIdentifierAttr attrName, /* Input: name of attribute to
                                    change.
                  * attrValue,
                                    /* Input: new value for attribute */
    enum EimChangeType changeType, /* Input: Type of change to make */
   FimRC
                   * eimrc
                                    /* Input/Output: return code
   );
int\ eimListIdentifiers
   (
   EimHandle * eim, /* Input: Eim handle
EimIdentifierInfo * idName, /* Input: Identifier info
    unsigned int lengthOfListData, /* Input: size provided for
                                       listData
    EimList
                   * listData,
                                    /* Output: In EimList the field
                                       firstEntry will get to the
                                       first EimIdentifier element
    EimRC
                                    /* Input/Output: return code
                   * eimrc
   );
int\ eim Get Associated Identifiers
   (
   EimHandle
                                  /* Input: Eim handle
                  * eim.
    enum EimAssociationType associationType, /* Input: Type of
                                       association
                   * registryName, /* Input: Registry name
    char
                                                                      */
    char
                   * registryUserName, /* Input: Registry user name
                                                                      */
                   lengthOfListData, /* Input: size provided for
    unsigned int
                                       listData
   EimList
                   * listData,
                                    /* Output: In EimList the field
                                       firstEntry will get to the
                                       first EimIdentifier element
                                                                      */
    EimRC
                                    /* Input/Output: return code
    );
                                                                      */
     Association
                                                                      */
/*
                                                                      */
int eimAddAssociation
   (
   EimHandle * eim,
                                 /* Input: Eim handle
    enum EimAssociationType associationType, /* Input: Type of
                                      association
    EimIdentifierInfo * idName,
                                  /* Input: Identifier info
                  * registryName, /* Input: Registry name
                                                                      */
                  * registryUserName, /* Input: Registry user name
    char
                                                                      */
    EimRC
                  * eimrc
                             /* Input/Output: return code
    );
int eimRemoveAssociation
                                  /* Input: Eim handle
    EimHandle
                  * eim,
    enum EimAssociationType associationType, /* Input: Type of
                                       association
    EimIdentifierInfo * idName,
              erInfo * idName, /* Input: laentifier inio
* registryName, /* Input: Registry name
                                   /* Input: Identifier info
                                                                      */
    char
                                                                      */
    char
                   * registryUserName, /* Input: Registry user name
    EimRC
                   * eimrc
                                  /* Input/Output: return code
    );
```

```
int eimListAssociations
    EimHandle
                                    /* Input: Eim handle
                                                                         */
                   * eim,
    enum EimAssociationType associationType, /* Input: Type of
                                        association
    EimIdentifierInfo * idName,
                                     /* Input: Identifier info
                                                                         */
    unsigned int
                    lengthOfListData, /* Input: size provided for
                                        listData
    EimList
                   * listData,
                                     /* Output: In EimList the field
                                        firstEntry will get to the
                                        first EimAssociation element
    EimRC
                   * eimrc
                                     /* Input/Output: return code
                                                                         */
                                                                         */
int eimGetTargetFromSource
                                     /* Input: Eim handle
    EimHandle
    char
                   * sourceRegistryName,/* Input: Source registry name
    char
                   * sourceRegistryUserName,/* Input: Source registry
                                        user name
                   * targetRegistryName, /* Input: Target registry name
    char
                   * additionalInformation, /* Input: Additional info */
    char
    unsigned int
                     lengthOfListData, /* Input: size provided for
                                        listData
    EimList
                   * listData,
                                     /* Output: In EimList the field
                                        firstEntry will get to the
                                        first EimTargetIdentity element*/
    EimRC
                   * eimrc
                                     /* Input/Output: return code
int eimGetTargetFromIdentifier
    EimHandle
                                     /* Input: Eim handle
    EimIdentifierInfo * idName,
                                     /* Input: Identifier info
                   * targetRegistryName, /* Input: Target registry name
    char
                   * additionalInformation, /* Input: Additional info */
    char
    unsigned int
                     lengthOfListData, /* Input: size provided for
                                        listData
    EimList
                   * listData,
                                     /* Output: In EimList the field
                                        firstEntry will get to the
                                        first EimTargetIdentity element*/
    EimRC
                   * eimrc
                                     /* Input/Output: return code
                                                                         */
      Registry User
int eimChangeRegistryUser
                                     /* Input: Eim handle
                                                                        */
    EimHandle
                   * eim,
    char
                   * registryName, /* Input: Registry name
                                                                        */
    char * registryUserName, /* Input: Registry user name enum EimRegistryUserAttr attrName, /* Input: name of attribute to
                                                                        */
                                      change.
```

```
char \, * attrValue, \, /* Input: new value for attribute */ enum EimChangeType changeType, /* Input: Type of change to make */
    EimRC
                   * eimrc
                                     /* Input/Output: return code
    );
int eimListRegistryUsers
                   EimHandle
                                                                         */
    char
                                                                         */
                   * registryUserName, /* Input: Registry user name
    char
                    lengthOfListData, /* Input: size provided for
    unsigned int
                                        listData
                                     /* Output: In EimList the field
                   * listData,
    EimList
                                        firstEntry will get to the
                                        first EimRegistryUser element
    EimRC
                   * eimrc
                                     /* Input/Output: return code
/*
int eimChangeRegistryAlias
                  * eim, /* Input: Eim handle
* registryName, /* Input: Registry name
    EimHandle
    char
                                                                         */
   char * aliasType, /* Input: Registry alias type */
char * aliasValue, /* Input: Registry alias value */
enum EimChangeType changeType, /* Input: Type of change to make */
                              /* Input/Output: return code
    EimRC * eimrc
    );
int eimListRegistryAliases
    EimHandle
                                     /* Input: Eim handle
                   * eim,
                   * registryName, /* Input: Registry name
    char
    unsigned int
                   lengthOfListData, /* Input: size provided for
                                        listData
    Fimlist
                   * listData,
                                     /* Output: In EimList the field
                                        firstEntry will get to the
                                        first EimRegistryAlias element */
    EimRC
                                     /* Input/Output: return code
                   * eimrc
    );
int\ eim Get Registry Name From Alias
   (
    EimHandle
                   * eim,
                                     /* Input: Eim handle
                                   /* Input: Registry alias type
    char
                   * aliasType,
                   * aliasValue, /* Input: Registry alias value
    char
    unsigned int
                    lengthOfListData, /* Input: size provided for
                                        listData
    EimList
                   * listData,
                                     /* Output: In EimList the field
                                        firstEntry will get to the
                                        first EimRegistryName element
    EimRC
                   * eimrc
                                     /* Input/Output: return code
    );
                                                                         */
      Access
int eimAddAccess
```

```
EimHandle
                   * eim,
                                    /* Input: Eim handle
    EimAccessUser * accessUser,
                                    /* Input: User for access
    enum EimAccessType accessType, /* Input: Type of access
                   * registryName, /* Input: Registry name
    char
    EimRC
                   * eimrc
                                    /* Input/Output: return code
    );
int eimRemoveAccess
   (
    EimHandle
                   * eim,
                                    /* Input: Eim handle
    EimAccessUser * accessUser,
                                    /* Input: User for access
    enum EimAccessType accessType, /* Input: Type of access
               * registryName, /* Input: Registry name
    {\tt EimRC}
                   * eimrc
                                    /* Input/Output: return code
    );
int eimListAccess
   (
    EimHandle
                   * eim,
                                    /* Input: Eim handle
    enum EimAccessType accessType, /* Input: Type of access char * registryName, /* Input: Registry name
                    lengthOfListData, /* Input: size provided for
    unsigned int
                                       listData
                                    /* Output: In EimList the field
                   * listData,
    EimList
                                       firstEntry will get to the
                                        first EimAccess element
    EimRC
                   * eimrc
                                    /* Input/Output: return code
    );
int eimListUserAccess
                                    /* Input: Eim handle
    EimHandle
                                                                       */
                   * eim,
    EimAccessUser * accessUser,
                                    /* Input: User for access
                                                                       */
                     lengthOfListData, /* Input: size provided for
    unsigned int
                                       listData
    EimList
                   * listData,
                                    /* Output: In EimList the field
                                       firstEntry will get to the
                                        first EimUserAccess element
                                                                       */
    EimRC
                   * eimrc
                                    /* Input/Output: return code
    );
int eimQueryAccess
    EimHandle
                                    /* Input: Eim handle
                   * eim,
    EimAccessUser * accessUser, /* Input: User for access
    enum EimAccessType accessType, /* Input: Type of access
                  * registryName, /* Input: Registry name
                                                                       */
   unsigned int * accessIndicator, /* Output: Indicates
                                       whether access found
                                                                       */
    EimRC
                                    /* Input/Output: return code
                   * eimrc
    );
                                                                       */
      Error Message
                                                                       */
char * eimErr2String
    EimRC
                   * eimrc /* Input: return code
                                                                       */
    );
#pragma enum(pop)
#ifdef __cplusplus
#endif
```

Example for creating LDAP suffix and user objects

The following is a sample **Idapadd** command and Idif file to create suffix objects and an LDAP user object. Here are the suffix.Idif file contents:

```
# Create the country us object
dn: c=us
objectclass: top
objectclass: country
c: us
# Create the ibm organization under c=us
# -----
dn: o=ibm,c=us
objectclass: top
objectclass: organization
o: ibm
# Create the dept20 organizational unit object under
# o=ibm.c=us
dn: ou=dept20,o=ibm,c=us
objectclass: top
objectclass: organizationalunit
ou: dept20
# -----
# Create the eim administrator user object with a password
# of "secret" under ou=dept20,o=ibm,c=us
# ------
dn: cn=eim administrator,ou=dept20,o=ibm,c=us
objectclass: top
objectclass: person
sn: eim administrator
cn: eim administrator
userpassword: secret
# End of file suffix.ldif
```

Then, to add these entries to LDAP, issue the following **Idapadd** command from the z/OS UNIX shell:

```
ldapadd
-h ldap://some.ldap.host
-D cn=ldap administrator
-w secret
-f suffix.ldif
```

Notices

This information was developed for products and services offered in the USA.

IBM may not offer the products, services, or features discussed in this document in other countries. Consult your local IBM representative for information on the products and services currently available in your area. Any reference to an IBM product, program, or service is not intended to state or imply that only that IBM product, program, or service may be used. Any functionally equivalent product, program, or service that does not infringe any IBM intellectual property right may be used instead. However, it is the user's responsibility to evaluate and verify the operation of any non-IBM product, program, or service.

IBM may have patents or pending patent applications covering subject matter described in this document. The furnishing of this document does not give you any license to these patents. You can send license inquiries, in writing, to:

IBM Director of Licensing IBM Corporation North Castle Drive Armonk, NY 10504-1785 USA

For license inquiries regarding double-byte (DBCS) information, contact the IBM Intellectual Property Department in your country or send inquiries, in writing, to:

IBM World Trade Asia Corporation Licensing 2-31 Roppongi 3-chome, Minato-ku Tokyo 106, Japan

The following paragraph does not apply to the United Kingdom or any other country where such provisions are inconsistent with local law: INTERNATIONAL BUSINESS MACHINES CORPORATION PROVIDES THIS PUBLICATION "AS IS" WITHOUT WARRANTY OF ANY KIND, EITHER EXPRESS OR IMPLIED, INCLUDING, BUT NOT LIMITED TO, THE IMPLIED WARRANTIES OF NON-INFRINGEMENT, MERCHANTABILITY OR FITNESS FOR A PARTICULAR PURPOSE. Some states do not allow disclaimer of express or implied warranties in certain transactions, therefore, this statement may not apply to you.

This information could include technical inaccuracies or typographical errors. Changes are periodically made to the information herein; these changes will be incorporated in new editions of the publication. IBM may make improvements and/or changes in the product(s) and/or the program(s) described in this publication at any time without notice.

Any references in this information to non-IBM Web sites are provided for convenience only and do not in any manner serve as an endorsement of those Web sites. The materials at those Web sites are not part of the materials for this IBM product and use of those Web sites is at your own risk.

IBM may use or distribute any of the information you supply in any way it believes appropriate without incurring any obligation to you.

© Copyright IBM Corp. 2004

Licensees of this program who wish to have information about it for the purpose of enabling: (i) the exchange of information between independently created programs and other programs (including this one) and (ii) the mutual use of the information which has been exchanged, should contact:

IBM Corporation Mail Station P300 2455 South Road Poughkeepsie, NY 12601-5400 USA

Such information may be available, subject to appropriate terms and conditions, including in some cases, payment of a fee.

The licensed program described in this information and all licensed material available for it are provided by IBM under terms of the IBM Customer Agreement, IBM International Program License Agreement, or any equivalent agreement between us.

If you are viewing this information softcopy, the photographs and color illustrations may not appear.

Programming interface information

This document primarily documents information that is NOT intended to be used as Programming Interfaces of EIM.

This document also documents intended Programming Interfaces that allow the customer to write programs to obtain the services of EIM. This information is identified where it occurs, either by an introductory statement to a chapter or section or by the following marking:

Programming Interface information	
The EIM APIs are a programming Interface. They are intended for in customer-written programs.	or customers to use
End of Programming Interface information	on

Trademarks

The following terms are trademarks of the IBM Corporation in the United States, or other countries, or both:

AIX

BookManager

DB₂

eserver

iSeries

IBM

IBMLink

Language Environment

Library Reader

MVS

OS/390

OS/400

RACF

Redbooks Resource Link SAP S/390 SecureWay TalkLink z/OS zSeries

Adobe Acrobat is a trademark of Adobe Systems Incorporated in the United States, other countries, or both.

Intel is a trademark of Intel Corporation in the United States, other countries, or both.

Java and all Java-based trademarks are trademarks of Sun Microsystems, Inc. in the United States, other countries, or both.

Microsoft and Windows are trademarks of Microsoft Corporation in the United States, other countries, or both.

Tivoli is a trademark of International Business Machines Corporation or Tivoli Systems, Inc. in the United States, other countries, or both.

UNIX is a registered trademark of The Open Group in the United States and other countries.

Other company, product, and service names can be trademarks or service marks for other companies.

Bibliography

The following lists titles and numbers of documents referenced in this publication.

- z/OS C/C++ Run-Time Library Reference, SA22-7821
- z/OS Integrated Security Services LDAP Client Programming, SC24-5924
- z/OS Integrated Security Services LDAP Server Administration and Use, SC24-5923
- z/OS Security Server RACF Callable Services, SA22-7691
- z/OS Security Server RACF Command Language Reference, SA22-7687
- z/OS Security Server RACF Security Administrator's Guide, SA22-7683
- z/OS TSO/E REXX Reference, SA22-7790
- z/OS UNIX System Services Command Reference, SA22-7802
- z/OS UNIX System Services Planning, GA22-7800
- z/OS Integrated Security Services Network Authentication Service Administration, SC24-5926
- z/OS Integrated Security Services Network Authentication Service Programming, SC24-5927
- z/OS System Secure Sockets Layer Programming, SC24-5901

© Copyright IBM Corp. 2004

Index

Α	binding
access groups	security for 26
adding users 98	binding information
listing 239	profile, storing in 48, 49
accesses	retrieving
querying 246	APIs for 60
adding	setting up 48
application registry 102	storing in profile 48, 49
associations 106	
identifier 111	C
registry alias 132	catclose 64
registry user to registry 136	catgets 63
system registry 115	catopen 63
target association for identity in registry 136	changing
user to EIM access group 98	attribute 119
administration	attribute of registry 128
RACF 51	attribute of registry user entry 136
aliases	identifier 124
adding 132	registry alias 132
listing 228 removing 132	registry user entry attributes 136
allocating	configuration
EimHandle structure 156	setting information for system 269
APF-authorized libraries 40	configuring
APIs	LDAP 31
groups having authority to use 95	steps for 31
retrieving	connecting
binding information 60	to EIM domain 140
LDAP URL 60	to EIM master domain controller 145
Application	converting
programmer	EIM return code to string 166 error information to a string 59
skills 23	creating
application registries	domain 34
adding to EIM domain 102	EIM domain 34
applications	EIM domain object 151
developing 57	identifier 111
security for 40 associating	
local identity with EIM identifier 106	_
associations	D
adding 106	DBUNLOAD
removing 254	using output to prime EIM domain 51
returning list of 201	deallocating
attributes	EimHandle structure 164
changing 119, 136	default
getting for EIM handle 175	domain LDAP URL, setting up 48
of registry user entry, changing 136	setting up domain LDAP URL 48
of registry, changing 128	URL, default domain, setting up 48
setting	default domain LDAP URL
in EIM handle structure 267	binding information 48
audience xi	defining EIM domain
authority	eimadmin utility 77
groups having, to use APIs 95	deleting
	domain 159
В	registry 262
bibliography 293	-
Dibliography 200	

© Copyright IBM Corp. 2004 295

destroying	EIM (continued)
EimHandle structure 164	eimadmin utility 77
developing	group
applications 57	removing users from 250
directory information for EIM 33	users, removing from 250
disabling	handle
server from using EIM domain 51	getting attributes for 175
document	setting attributes in 267
audience xi	identifier administrator
how to use xi	skills 22
documents, licensed xii	tasks 22
domain	identifiers
connecting to 140	changing 124
controllers	removing 259
creating EIM domain objects on 151	installing 33
creating and filling 34	skills 22
deleting 159	introduction 1
information	master domain controller
listing 207	connecting to 145
listing information 207	messages 63
objects	overview 1
creating 151	planning 21
domain controllers	prerequisite products
creating EIM domain objects on 151	LDAP 27
domain objects	registries administrator
creating 151	skills 23
orealing to	tasks 23
	registry X administrator
E	skills 22
EIM	tasks 22
	requirements
access group adding user to 98	LDAP protocol 27
administrator	LDAP TDBM backend 31
skills 22, 23	return code
tasks 23	converting to string 166
APIs	skill requirements 21
APF-authorized libraries 40	team members 21
configuration information	EIM administrator
retrieving 265	tasks 22
directory information 33	EIM connection
domain	identifying 156
adding system registry to 115	EIM domain
attribute of registry, changing 128	planning 24
attribute, changing 119	eimAddAccess
changing attribute 119	authorizations 99
changing attribute of registry 128	examples 100
connecting to 140	format 98
controllers, creating objects on 151	parameters 98
creating and filling 34	purpose 98
creating and miling 54	related information 99
deleting 159	return values 99
disabling server from using 51	eimAddApplicationRegistry
information, listing 207	authorizations 103
listing information 207	examples 104
object, creating 151	format 102
preventing server from using 51	parameters 102
priming 51	purpose 102
registry, removing 262	related information 103
registry, removing 262	return values 103
stopping server from using 51	eimAddAssociation
system registry, adding 115	authorizations 108
System registry, adding 115	addionzationo 100

eimAddAssociation (co examples 109 format 106 parameters 106 purpose 106 related information return values 108		eimChangeRegistryAlia authorizations 133 examples 134 format 132 parameters 132 purpose 132 related information	
eimAddIdentifier authorizations 112 examples 113 format 111 parameters 111 purpose 111 related information	112	return values 133 eimChangeRegistryUse authorizations 137 examples 138 format 136 parameters 136 purpose 136	r
return values 112 eimAddSystemRegistry authorizations 116 examples 117 format 115 parameters 115 purpose 115 related information return values 116		related information return values 137 eimConnect authorizations 142 examples 143 format 140 parameters 140 purpose 140 related information	
eimadmin actions 78 authorizations 87 error file 92 files error file 92 format 78 objects 78		return values 142 eimConnectToMaster authorizations 147 examples 148 format 145 parameters 145 purpose 145 related information	147
parameters 80 purpose 78 using output to prime eimadmin utility uses 77 eimChangeDomain authorizations 121	e EIM domain 51	return values 147 eimCreateDomain authorizations 153 examples 154 format 151 parameters 151 purpose 151	150
examples 122 format 119 parameters 119 purpose 119 related information return values 121 eimChangeldentifier authorizations 125	121	related information return values 153 eimCreateHandle authorizations 161 examples 162 format 159 parameters 159 purpose 159	153
examples 127 format 124 parameters 124 purpose 124 related information return values 126	125	related information return values 161 eimCreateHandle? authorizations 157 examples 158 format 156	160
eimChangeRegistry authorizations 129 examples 130 format 128 parameters 128 purpose 128	400	parameters 156 purpose 156 related information return values 157 eimDestroyHandle authorizations 164	156
related information return values 129	129	examples 165 format 164	

eimDestroyHandle (continue purpose 164	d) eimListAssociations authorizations 203	
related information 164	examples 204	
return values 164	format 201	
eimErr2String	parameters 201	
authorizations 166	purpose 201	
examples 166	related information	203
purpose 166	return values 203	
return values 166	eimListDomains	
eimErr2String service 59	authorizations 210	
eimGetAssociatedIdentifiers	examples 211	
authorizations 170	format 207	
examples 172	parameters 207	
format 168	purpose 207	
parameters 168	related information	209
purpose 168	return values 210	
related information 170	eimListIdentifiers	
return values 170	authorizations 216	
eimGetAttribute	examples 217	
authorizations 176	format 214	
examples 177	parameters 214	
format 175	purpose 214	
parameters 175	related information	216
purpose 175	return values 216	2.0
related information 176	eimListRegistries	
return values 176	authorizations 223	
eimGetRegistryNameFromAli	· · · · · · · · · · · · · · · · · · ·	
authorizations 180	format 221	
examples 181	parameters 221	
format 179	purpose 221	
parameters 179	related information	223
purpose 179	return values 224	
related information 180	eimListRegistryAliases	
return values 180	authorizations 229	
eimGetTargetFromIdentifier	examples 230	
authorizations 186	format 228	
examples 187	parameters 228	
format 184	purpose 228	
parameters 184		229
purpose 184	return values 229	
related information 185	eimListRegistryUsers	
return values 186	authorizations 235	
eimGetTargetFromSour	examples 236	
authorizations 191	format 233	
examples 193	parameters 233	
format 190	purpose 233	
parameters 190		234
purpose 190	return values 235	
related information 191	eimListUserAccess	
return values 192	authorizations 241	
EimHandle structure	examples 242	
allocating 156	format 239	
deallocating 164	parameters 239	
eimListAccess	purpose 239	
authorizations 198		241
examples 199	return values 241	<u>4</u> 1
format 196	eimQueryAccess	
parameters 196	authorizations 247	
purpose 196	examples 248	
related information 197	format 246	
return values 198	parameters 246	

eimQueryAccess (continued)	error messages (continued)
purpose 246	list 63
related information 247	stderr, eimadmin sends to 92
return values 248	errors
eimRemoveAccess	converting information to string 59
authorizations 251	example
examples 253	IRR.PROXY.DEFAULTS FACILITY class, using 50
format 250	, ,
parameters 250	
purpose 250	F
related information 251	FACILITY class
return values 252	IRR.PROXY.DEFAULTS
eimRemoveAssociation	example of using 50
authorizations 255	files
examples 257	error file 92
format 254	filtering
parameters 254	identifiers 214
purpose 254	fprintf 64
related information 255	ірінің 04
return values 255	
eimRemoveldentifier	G
authorizations 260	
examples 261	getting
format 259	attributes for EIM handle 175
parameters 259	target identity
purpose 259	associated with EIM identifier 184
related information 259	associated with source identity 190
return values 260	groups
	having authority to use APIs 95
eimRemoveRegistry authorizations 262	
	11
examples 264 format 262	Н
	handle
parameters 262	getting attributes for 175
purpose 262	setting attributes in 267
related information 262	
return values 263	_
eimRetrieveConfiguration	
authorizations 266	identifiers
format 265	adding 111
parameters 265	changing 124
purpose 265	creating 111
related information 266	listing 168
return values 266	planning considerations 25
eimSetAttribute	removing 259
authorizations 267	returning 214
format 267	identifying
parameters 267	EIM connection 156
purpose 267	identities
related information 267	getting, target
return values 267	associated with EIM identifier 184
eimSetConfiguration	associated with source 190
authorizations 270	target, getting
format 269	associated with EIM identifier 184
parameters 269	associated with source 190
purpose 269	
related information 270	installing EIM 33
return values 270	skills 22
error information	LDAP 31
converting to string 59	
error messages	skills 22
eimadmin sends to stderr 92	steps for 31

introduction to EIM 1	messages
IRR.PROXY.DEFAULTS	list 63
example of using 50	modifying
	identifier 124
	MVS programmer
L	tasks 60
LDAP 31	
administrator	
skills 23	N
tasks 23	names
binding information	registry, returning 179 Notices 289
storing in profile 48, 49	Notices 209
configuring 31	
steps for 31	0
default domain URL	
setting up 48	overview of EIM 1
installing 31	
skills 22	В
steps for 31	P
protocol required 27	per-connection information, maintaining 156
servers	planning
requirements for EIM 27	for EIM domain 24
storing	for EIM implementation 21
binding information in profile 48, 49	for identifiers 25
TDBM required 31	preface xi
URL	preventing
retrieving 60	server from using EIM domain 51
setting up 48	priming
Version 3 protocol 27	EIM domain
licensed documents xii	eimadmin utility 77
listing	priming EIM domain 51
access groups 239	printf 64
aliases for registry 228	profile
associations 201	binding information, storing in 48, 49
EIM domain information 207	LDAP binding information, storing in 48, 49
identifiers 168, 214	storing LDAP binding information in 48, 49
registries	protocol
user 221	LDAP requirement 27
user registries 221	publications
users	on CD-ROM xi
having target associations defined 233	softcopy xi
of specified EIM access type 196	
local identity	
associating with EIM identifier 106	Q
LookAt message retrieval tool xii	querying
lookups	access 246
registry name not needed 50	access 240
without registry name 50	
	R
8.4	
M	RACF
maintaining	administration 51
per-connection information 156	publications
mapping lookup	on CD-ROM xi
returning more than one user 136	softcopy xi
mappings	RACF administrator
removing 259	tasks 23
master domain controller	registries
connecting to 145	aliases
message retrieval tool, LookAt xii	listing 228
	removing 262

registries (continued)	setting up
types of 84	binding information 48
user	default domain LDAP URL 48
listing 221	LDAP URL 48
registry alias	skills
changing 132	Application programmer 23
registry name	EIM administrator 22, 23
lookups without 50	EIM identifier administrator 22
registry names	EIM registries administrator 23
returning list of 179	EIM registry X administrator 22
registry user entries	installing EIM 22
changing attributes of 136	LDAP administrator 23
registry users	requirements 21
adding to registry 136	setting up EIM 22
removing	User registry administrator 23
association 254	Web server programmer 22
domain 159	z/OS system programmer 23
identifier 259	SMP/E 33
registry 262	sprintf 64
registry alias 132	stderr
user	eimadmin sending error messages to 92
from EIM group 250	steps
requirements	binding information
LDAP (for EIM) 27	storing in profile 48, 49
retrieving	configuring
binding information	LDAP 31
APIs for 60	configuring LDAP 31
configuration information 265	creating EIM domain 34
EIM configuration information 265	disabling
LDAP URL	server from using EIM domain 51
APIs for 60	domain, creating and filling 34
URL	EIM domain, creating and filling 34
APIs for 60	eimErr2String, using 59
returning	filling EIM domain 34
aliases for registry 228	installing
associations 201	LDAP 31
identifiers 214	installing LDAP 31
list of aliases for registry 228	LDAP binding information
list of identifiers 168	storing in profile 48, 49
list of registry names 179	LDAP, installing and configuring 31
more than one user from mapping lookup 136	lookups without registry name, setting up 50
roles 21	preventing
	server from using EIM domain 51
	server, disabling from using EIM domain 51
S	setting up
sample	binding information 48
IRR.PROXY.DEFAULTS FACILITY class, using 50	default domain LDAP URL 48
security	LDAP URL 48
applications 40	setting up lookups without registry name 50
binding 26	stopping
server	server from using EIM domain 51
disabling from using EIM domain 51	storing
preventing from using EIM domain 51	LDAP binding information in profile 48, 49
stopping from using EIM domain 51	using eimErr2String 59
services	stopping
eimErr2String 59	server from using EIM domain 51
setting	storing
attributes	binding information in profile 48, 49
in EIM handle structure 267	LDAP binding information in profile 48, 49
configuration information	system registries
for system 269	adding 115
.0. 070.0 200	5

```
z/OS system programmer (continued)
Т
                                                             tasks 23
target associations
  adding for identity in registry 136
  listing users with 233
target identities
  getting
     associated with EIM identifier 184
     associated with source 190
tasks
  EIM administrator 22, 23
  EIM identifier administrator 22
  EIM registries administrator 23
  EIM registry X administrator 22
  LDAP administrator 23
  MVS programmer 60
  RACF administrator 23
  z/OS system programmer 23
TDBM 31
team members 21
types of
  registries 84
U
UNIX programmer
  application development 57
URL
  retrieving
     APIs for 60
user
  returning more than one from mapping lookup 136
user registries
  listing 221
User registry administrator
  skills 23
users
  adding to EIM access group 98
  listing 196
     those with target associations defined 233
  removing
     from EIM group 250
using this document
  how to xi
  who should xi
Version 3 protocol (LDAP) 27
W
Web server programmer
  skills 22
Z
z/OS system programmer
  installing EIM 33
  recording directory information 33
  skills 23
```

Readers' Comments — We'd Like to Hear from You

z/OS Integrated Security Services Enterprise Identity Mapping (EIM) Guide and Reference

Publication No. SA22-7875-01 Overall, how satisfied are you with the information in this book?					
Overall satisfaction					
How satisfied are you th	nat the information	in this book is	:		
	Very Satisfied	Satisfied	Neutral	Dissatisfied	Very Dissatisfied
Accurate					
Complete					
Easy to find					
Easy to understand					
Well organized					
Applicable to your tasks					
Please tell us how we co	an improve this bo	ook:			
Thank you for your respo When you send comment way it believes appropriat Name Company or Organization	ts to IBM, you grant te without incurring	IBM a nonexclu any obligation to		r distribute your co	omments in any
Phone No.					

Readers' Comments — We'd Like to Hear from You SA22-7875-01



Cut or Fold Along Line

Fold and Tape

Please do not staple

Fold and Tape



NO POSTAGE NECESSARY IF MAILED IN THE UNITED STATES

BUSINESS REPLY MAIL

FIRST-CLASS MAIL PERMIT NO. 40 ARMONK, NEW YORK

POSTAGE WILL BE PAID BY ADDRESSEE

IBM Corporation Department 55JA, Mail Station P384 2455 South Road Poughkeepsie, NY 12601-5400



laalladdalladhaaadlaladalladhaaadll

Fold and Tape

Please do not staple

Fold and Tape

IBM.

Program Number: 5694-A01, 5655-G52

Printed in USA

SA22-7875-01

